

16<sup>th</sup> Annual Report 2022-2023 GOOD IDEAS ! FOR LUXURY LIVING !!





Date : 4<sup>th</sup>, September, 2023

To,

**BSE Limited** Corporate Relation Department Phiroze Jeejeebhoy Towers Dalal Street, Mumbai - 400001

National Stock Exchange Limited Exchange Plaza, 5th Floor, Plot No. C/1, G-Block Bandra-Kurla Complex, Bandra (East) Mumbai-400051

## SCRIP CODE: 539331; VETO

## Dear Sir/Madam,

## SUB: Annual Report for FY 2022-23 along with Notice of AGM

In terms of Regulation 34 of Securities and Exchange Board of India (Listing Obligations and Disclosure Requirements) Regulation, 2015, We enclose herewith copy of **16<sup>th</sup> Annual Report of Veto Switchgears and Cables Limited** for the Financial Year 2022-23, along with the Notice of 16<sup>th</sup> Annual General Meeting of the Company scheduled to be held on **29.09.2023**.

The aforesaid documents are also available on the website of the Company at **www.vetoswitchgears.com** 

Kindly concede with the same.

Thanking You.



Encl: As above







Switch to Smart Living

02 Veto Switchgears and Cables Ltd.





### VETO SWITCHGEARS AND CABLES LIMITED Regd. Office: 506, 5<sup>th</sup> Floor, Plot No. B-9, Landmark Building, New Link Road, Andheri (West), Mumbai, Maharashtra-400058; CIN: L31401MH2007PLC171844; Tel No.: 0141-6667777/750; Website: www.vetoswitchgears.com;

Email: cs@vetoswitchgears.com

**Notice** is hereby given that the 16<sup>th</sup> Annual General Meeting (AGM) of the members of **VETO SWITCHGEARS AND CABLES LIMITED** will be held on Friday, the **September 29<sup>th</sup>**, 2023 at 03:00 P.M. through Video Conferencing (VC) or Other Audio Visual Means (OAVM) for such purpose the registered office would be deemed venue for the meeting and the proceedings of the AGM shall be deemed to be made thereat, to transact the following business:

#### **ORDINARY BUSINESS:**

- 1. To receive, consider and adopt the audited financial statements of the company (including audited consolidated financial statements) for the financial year ended on 31<sup>st</sup> March 2023 together with the Reports of the Board of Directors and Auditors thereon.
- 2. To declare a Final Dividend of Rs. 1/- per equity share having face value of Rs. 10/- each aggregating to 10% of F.V., for the financial year ended on 31<sup>st</sup> March 2023.
- 3. To Re-appoint Mr. Narain Das Gurnani (DIN: 01970599) Whole Time Director of the Company who retires by rotation in terms of Section 152(6) of the Companies Act, 2013 and being eligible offers herself for re-appointment.

#### **SPECIAL BUSINESS:**

#### 4. Ratification of Cost Auditor's Remuneration

To consider and, if thought fit, to pass with or without modification(s), the following resolution as an **ORDINARY RESOLUTION:** 

**"RESOLVED THAT** pursuant to the provisions of Section 148(3) and other applicable provisions, if any, of the Companies Act, 2013 and the Companies (Audit and Auditors) Rules, 2014 (including any statutory modification(s) or re enactment(s) thereof, for the time being in force), the remuneration payable to **M/s Rajesh & Company, Cost Accountants having Firm Registration No. 000031** appointed by the Board of Directors of the Company as Cost Auditors to conduct the audit of the cost records of the Company for the financial year 2023-2024, amounting to Rs. 15,000/- (Fifteen Thousand Rupees only) inclusive of Goods and Services tax as applicable and re-imbursement of out of pocket expenses incurred by them in connection with the aforesaid audit, as recommended by the Audit Committee and approved by the Board of Directors of the company, be and is hereby ratified and confirmed.

**RESOVED FURTHER THAT** the Board of Directors of the Company be and is hereby authorized to do all such acts and deeds as may be necessary to give effect to this resolution."

5. For Revision in the terms of remuneration of Mrs. Jyoti Gurnani (DIN 06953899), Non-Executive non Independent Director of the Company.

Annual Report 2022-23 03



To consider and if thought fit, to pass with or without modification(s), the following resolution as a **SPECIAL RESOLUTION:** 

**"RESOLVED THAT** pursuant to the provision of Regulation 17(6) (ca) of the SEBI (Listing Obligations and Disclosure Requirement) Regulations, 2015, as amended from time to time, and subject to the applicable provisions of the Companies Act, 2013 and Articles of Association of the Company and as recommended by the Board of Directors upon the recommendation of the Nomination and Remuneration Committee, approval of the members be and hereby accorded for payment of annual remuneration of Rs. 6,00,000/- (Rupees Six Lakh) for the financial year 2023-24 to Mrs. Jyoti Gurnani, Non-Executive Director of the Company, being an amount exceeding 50% of total annual remuneration payable to all Non-Executive Director of the Company.

**RESOLVED FURTHER THAT** the Board of Directors of the Company (hereinafter referred to as "the Board", which term shall include any committee(s) constituted or to be constituted by the Board to exercise the powers conferred on the Board by this Resolution) be and is hereby authorized to do and perform all such acts, deeds, matters and things, as may be considered necessary, desirable or expedient to give effect to this resolution."

Regd. Office: By order of the Board 506, 5th Floor Plot No. B-9, Landmark Building New Link Road, Andheri (West), Mumbai, Maharashtra 400058

For Veto Switchgears and Cables Limited

Place: Jaipur Date: 04<sup>th</sup> September 2023 Akshay Kumar Gurnani (DIN: 06888193) (Managing Director & CEO)



### **NOTES**

- 1. The Ministry of Corporate Affairs (MCA) vide its General Circular No. 14/2020 dated April 8th , 2020, General Circular No. 17/2020 dated April 13<sup>th</sup>, 2020, General Circular No. 20/2020 dated May 5<sup>th</sup>, 2020, General Circular no. 02/2021 dated January 13th, 2021, General Circular no. 19/2021 dated December 08<sup>th</sup>, 2021, General Circular no. 21/2021 dated December 14<sup>th</sup>, 2021, Circular No. 02/2022 dated 5<sup>th</sup> May, 2022, followed by Circular No. 10/2022 dated 28th December, 2022 (collectively "MCA Circulars") and Securities and Exchange Board of India ("SEBI") vide its circular no. SEBI/HO/CFD/CMD1/CIR/P/2020/79 dated May 12<sup>th</sup>, 2020, circular no. SEBI/HO/CFD/CMD2/ CIR/P/2021/11 dated January 15<sup>th</sup>, 2021, followed by SEBI circular no. SEBI/HO/CFD/ CMD2/CIR/P/2022/62 (collectively "SEBI Circulars"), have permitted companies to conduct AGM through Video Conferencing (VC) or other audio-visual means (OAVM), subject to compliance of various conditions mentioned therein. In compliance with the aforesaid MCA Circulars and SEBI Circulars and the applicable provisions of Companies Act, 2013 and rules made there under, and SEBI (Listing Obligations and Disclosure Requirements) Regulations, 2015, the 16<sup>th</sup> AGM of the Company is being convened and conducted through VC/OAVM Facility, which does not require physical presence of Members at a common venue.
- 2. An Explanatory Statement pursuant to Section 102 of the Companies Act, 2013 in respect of the Special Businesses specified above is annexed hereto.
- 3. Since 16<sup>th</sup> AGM is being held pursuant to the MCA Circulars through VC/OAVM, where there will be no physical attendance of members, the requirement of appointment of proxies pursuant to the provisions of Section 105 of the Act has been dispensed with. Accordingly, attendance slip and proxy form will not be annexed to this Notice.
- 4. Pursuant to the provisions of Sections 112 and 113 of the Act, Institutional/Corporate Members (i.e. other than individuals/ HUF/ NRI, etc.) are required to send a scanned copy of its Board Resolution/Authorization/POA etc., authorizing its representative to attend the AGM through VC/OAVM on its behalf and to vote through remote e-voting shall be sent to the Scrutinizer through the registered email address of the member(s) at cs.compliancek@gmail.com with a copy marked to the Company at cs@vetoswitchgears.com
- 5. The attendance of the Members attending the AGM through VC/OAVM will be counted for the purpose of ascertaining the quorum under Section 103 of the Companies Act, 2013 (the Act).
- 6. Electronic Dispatch Of Notice And Annual Report: In compliance with the aforesaid MCA and SEBI circulars physical copies of the financial statements (including Board's Report, Auditor's Report or other documents required to be attached therewith) for the Financial Year ended 31<sup>st</sup> March, 2023 pursuant to Section 136 of the Act and Notice calling the AGM pursuant to Section 101 of the Act read with the Rules framed there under are being sent only in electronic mode to those Members whose e-mail addresses are registered with the Company/RTA or the Depositories as on the cut off date of 01<sup>st</sup> September 2023. The Company will not be dispatching physical copies of such statements and Notice of AGM to any Member.

To support the 'Green Initiative', Members who have not yet registered their email addresses are requested to register the same with their DPs in case the shares are held by them in electronic form and with the Company/RTA in case the shares are held by them in physical form after complying due procedure.

- 7. Members who have not registered their e-mail address and those members who have become the member of the Company after 01<sup>st</sup> September, 2023 being the cut-off date for sending soft copy of the Notice of 16<sup>th</sup> AGM and Annual Report for the financial year 2022-23, may access the same from Company's website at www.vetoswitchgears.com, websites of the Stock Exchange i.e. BSE Limited and National Stock Exchange of India Limited at www.bseindia.com, and www.nseindia.com respectively and on the website of CDSL (agency for providing the Remote e-Voting facility) www.evotingindia.com.
- 8. Since the AGM will be held through VC / OAVM, the Route Map is not annexed with this Notice.
- 9. The relevant details, pursuant to Regulations 36 of the Listing Regulations and Secretarial Standards -2 on General Meetings issued by the Institute of Company Secretaries of India, in respect of Directors seeking appointment/re-appointment/retire by rotation at the AGM are provided as an annexure to the Notice and forms an integral part of this notice. Requisite declarations have been received from Director/s for seeking reappointment/appointment.
- 10. The voting rights of Members shall be in proportion to their shares in the paid-up equity share capital of the Company as on the cut-off date.
- 11. Pursuant to Provision of Section 91 of the Companies Act, 2013, the Register of Members and Share Transfer Book of the Company will remain closed during the period commencing from Saturday, September 23, 2023 to Friday, September 29, 2023 (both days inclusive) for the purpose of 16<sup>th</sup> Annual General Meeting and for determining the entitlement of members to final dividend for the financial year ended March 31<sup>st</sup>, 2023, if approved at the AGM.
- 12. The Dividend for the Year ended March 31<sup>st</sup>, 2023, as recommended by the Board, if approved at the AGM, will be paid within thirty days from the date of declaration of dividend to –
- (a) as Members in respect of shares held in physical form after giving effect to valid transmission and transposition in respect of valid requests lodged with the Company as of the close of business hours on 22<sup>nd</sup> September, 2023, and
- (b) Beneficial Owner as at the end of business hours on 22<sup>nd</sup> September, 2023, as per the lists to be furnished by National Securities Depositories Limited and Central Depository Services (India) Limited in respect of the shares held in electronic form.
- 13. TDS ON DIVIDEND: Pursuant to the Income-tax Act, 1961, as amended by the Finance Act, 2020, dividend income has become taxable in the hands of shareholders with effect from 1<sup>st</sup> April, 2020 and therefore, the Company shall be required to deduct tax at source (TDS) from dividend paid to shareholders at the prescribed rates. For the prescribed rates of various categories, shareholders are

<sup>06</sup> Veto Switchgears and Cables Ltd.)



requested to refer to the Finance Act, 2021 and amendments thereof. Shareholders are requested to update their Residential Status, PAN, and Category as per the IT Act with the Company/RTA (in case of shares held in physical mode) and depositories (in case of shares held in demat mode).

- 14. The Securities and Exchange Board of India (SEBI) has mandated the submission of Permanent Account Number (PAN) by every participant in securities market. Members holding shares in electronic form are, therefore, requested to submit their PAN to their Depository Participants with whom they are maintaining their demat accounts. Further, as per SEBI Circular dated April 20<sup>th</sup>, 2018 all securities holders holding securities in physical form should submit their PAN and Bank account details to the RTA.
- 15. Members who are holding shares in physical form are advised to submit particulars of their PAN details, e-mail address, Mobile Number, bank account, viz. name and address of the branch of the bank, MICR code of the branch, type of account and account number etc. to our Registrar and Share Transfer Agent in prescribed Form ISR-1 quoting their folio number and enclosing the self-attested supporting document and other forms pursuant to SEBI Circular No. SEBI/HO/ MIRSD/MIRSD\_RTAMB/P/CIR/2021/655 dated November 3<sup>rd</sup>, 2021 read with SEBI Circular No.

SEBI/HO/MIRSD/MIRSD-PoD-1/P/CIR/2023/37 dated March 16, 2023. Members holding shares in electronic form are requested to submit the details to their respective DP only and not to the Company or RTA.

- note 16. Members may please that SEBI vide its Circular No. SEBI/HO/MIRSD /MIRSD RTAMB/P/CIR/2022/8 dated January 25<sup>th</sup>, 2022 has mandated the listed companies to issue securities in dematerialized form only while processing service requests viz. Issue of duplicate securities certificate; claim from unclaimed suspense account; renewal/ exchange of securities certificate; endorsement; sub-division/splitting of securities certificate; consolidation of securities certificates/folios; transmission and transposition. Accordingly, Members are requested to make service requests by submitting a duly filled and signed Form ISR-4, the format of which is available on the Company's website www.vetoswitchgears.com and on the website of the Company's Registrar and Transfer agents www.bigshareonline.com. It may be noted that any service request can be processed only after the folio is KYC Compliant.
- 17. SEBI vide its notification has mandated that all requests for transfer of securities including transmission and transposition requests shall be processed only in dematerialized form. In view of the same and to eliminate all risks associated with physical shares and avail various benefits of dematerialization, Members are advised to dematerialize the shares held by them in physical form. Members can contact the Company or RTA, for assistance in this regard.

Further, SEBI vide its circular dated 16th March, 2023 in supersession of earlier circular dated 3rd November, 2021, read with clarification dated 14th December, 2021 introduced common and simplified norms for processing investor's service request by Registrar and Transfer Agent(s) (RTAs) and norms for furnishing PAN, KYC details and Nomination. Accordingly, the RTA cannot process any service requests or complaints received from the holder(s) / claimant(s), till PAN, KYC and Nomination documents /

details are updated. Moreover, on or after 1<sup>st</sup> October, 2023, in case any of the above cited documents / details are not available in the folios, RTA shall be constrained to freeze such folios. The Company has sent individual letters to all the Members holding shares of the Company in physical form for furnishing the aforesaid details. This communication was also intimated to the Stock Exchange and available on the website of the Company. In view of this requirement and to eliminate all risks associated with physical shares and for ease of portfolio management, Members holding shares in physical form are once again requested to update their KYC details (through Form ISR-1, Form ISR-2 and Form ISR-3, as applicable) and consider converting their holdings to dematerialized form. Members can download Forms to make their service request with RTA from link

- 18. Members who are holding shares in demat mode are requested to notify any change in their residential address, Bank A/c details and/ or email address immediately to their respective Depository Participants.
- 19. As per the provisions of Section 72 of the Act, the facility for making a nomination is available for the Members in respect of the shares held by them. Members who have not yet registered their nominations are requested to register the same by submitting Form No. SH-13. If a Member desires to cancel the earlier nomination and record a fresh nomination, he may submit the same in Form SH-14. Members who are either not desiring to register Nomination or would want to opt out, are requested to fill and submit Form No. ISR-3. The said forms can be downloaded from the RTA website at www.bigshareonline.com. Members are requested to submit the said form to their DP in case the shares are held in electronic form and to the RTA in case the shares are held in physical form, quoting their folio no.
- 20. To prevent fraudulent transactions, Members are advised to exercise due diligence and notify the Company of any change in address or demise of any Member as soon as possible. Members are also advised to not leave their Demat account(s) dormant for long. Periodic statement of holdings should be obtained from the concerned Depository Participant and holdings should be verified from time to time.
- 21. Members are requested to note that dividends not encashed or remaining unclaimed for a period of 7 (seven) years from the date of transfer to the Company's Unpaid Dividend Account, shall be transferred, under Section 124 of the Companies Act, 2013, to the Investor Education and Protection Fund ("IEPF"), established under Section 125 of the Companies Act, 2013. Further, pursuant to the provisions of Section 124 of the Act and IEPF Rules, all shares on which dividend has not been paid or claimed for seven consecutive years or more shall be transferred to IEPF Authority as notified by the Ministry of Corporate Affairs.
- 22. Members who have not encashed the dividend warrants/demand drafts so far in respect of the unclaimed and unpaid dividends declared by the Company for the Financial Year 2015-16 and thereafter, are requested to make their claim to Registrar and Share Transfer Agent i.e. Bigshare Services Pvt. Ltd. well in advance of the last dates for claiming such unclaimed and unpaid dividends as specified hereunder:



S. No.	Financial Year ended	Amount of Dividend	Date of Declaration of Dividend	Last date for Claiming unpaid /unclaimed
1	2015-2016	0.50/- Per Share	18/01/2016 (Interim dividend)	Rs. 163479/- Transfer to IEPF
2	2015-2016	1.50/- Per share	28/09/2016 (Final Dividend)	03.11.2023
3	2016-2017	1.00/- Per share	13/02/2017 (Interim dividend)	21.03.2024
4	2016-2017	1.00/- Per share	29/09/2017 (Final Dividend)	04.11.2024
5	2020-2021	1.00/- Per share	29/09/2021 (Final Dividend)	04.11.2028
6	2021-2022	1.00/- Per share	28/09/2022 (Final Dividend)	03.11.2029

Pursuant to the provisions of Investor Education and Protection Fund Authority (Accounting, Audit, Transfer and Refund) Rules, 2016 ("IEPF Rules"), the Company has uploaded the details of unpaid and unclaimed amounts lying with the Company as on 31st March, 2023 on the website of the Company.

In accordance IEPF Rules, the Company has sent individual communication to all Members whose shares are due for transfer to the IEPF Authority and whose email IDs are available, informing them to claim their unclaimed/unpaid dividend before due date to avoid such transfer of shares to IEPF Authority and has also published notice in this regard in Newspapers.

Members whose unclaimed dividends/shares are/will be transferred to the IEPF Authority can claim the same by making an online application to the IEPF Authority in the prescribed Web Form IEPF-5 by following the refund procedure as detailed on the website of IEPF Authority http://www.iepf.gov.in/IEPF/refund.html.

- 23. Pursuant to the provisions of Section 108 of the Companies Act, 2013 read with Rule 20 of the Companies (Management and Administration) Rules, 2014 (as amended) and Regulation 44 of SEBI (Listing Obligations & Disclosure Requirements) Regulations, 2015 (as amended), and the Circulars issued by the Ministry of Corporate Affairs, the Company is providing facility for voting by electronic means for all its Members to enable them to cast their vote electronically and the business may be transacted through such e-voting.
  - A member may exercise his/her vote at the General Meeting by electronic means and the Company may pass any resolution by electronic voting system in accordance with the provisions of the aforesaid Rule.
  - For this purpose, the Company has entered into an agreement with Central Depository Services (India) Limited (CDSL) for facilitating voting through electronic means, as the authorized agency.



- The facility of casting votes by a member using remote e-voting system as well as e-voting on the day of the AGM will be provided by CDSL.
- The Members attending the AGM who have not already cast their vote by remote e-voting shall be able to exercise their right at the meeting.
- The Members who have cast their vote by remote e-voting prior to the Meeting may also attend the AGM but shall not be entitled to cast their vote again.

# 24. The remote e-voting period commences on 26<sup>th</sup> September, 2023, Tuesday (09.00 am) and ends on 28<sup>th</sup> September, 2023 Thursday (05:00 pm).

- Members of the Company, holding shares either in physical form or in dematerialized form, as on the **cut-off date i.e. 22<sup>nd</sup> September, 2023**, Friday may opt for remote e-voting and cast their vote electronically.
- A person, whose name is recorded in the register of members or in the register of beneficial owners maintained by the depositories as on the cut-off date only shall be entitled to avail the facility of remote e-voting or e-voting at the Meeting.
- Any person, who acquires shares of the Company and become member of the Company after dispatch of the notice and is holding shares as on the cut-off date i.e. September 22<sup>nd</sup>, 2023, may obtain the login ID and password by sending a request at evoting@cdsl.co.in However, if you are already registered with CDSL for remote e-voting then you can use your existing user ID and password for casting your vote.
- Once the vote on a resolution is cast by the members, he/she shall not be allowed to change it subsequently.
- The Members who have cast their vote by remote e-voting prior to the AGM may also attend the AGM through VC/ OAVM but shall not be entitled to cast their vote again in the Meeting.
- At the end of remote e-voting period, the facility shall forthwith be blocked.
- 25. The Company has appointed Mr. Govind Jaiswal, Practicing Company Secretary (Membership No. ACS-52310; CP No.19954) to act as the scrutinizer for conducting the remote e-voting process as well as the evoting during AGM in a fair and transparent manner.
- 26. The Scrutinizer shall after the conclusion of voting at the AGM, unblock the votes cast through remote evoting and e-voting on the date of the AGM, and make, not later than 2 working days of the conclusion of the Meeting, a consolidated Scrutinizer's Report of the total votes cast in favour or against, if any, forthwith to the Chairman of the Company or any person authorized by him in writing and the Results shall be declared by the Chairman or any person authorized by him thereafter.
- 27. The results declared along with the scrutinizer's report shall be placed on the website of the Company **www.vetoswitchgears.com**, and CDSL's, website within two days of passing of resolution at the Annual general meeting of the company held on September 29<sup>th</sup>, 2023. The same shall be communicated by the Company to the stock exchanges i.e. BSE Limited and National Stock Exchange of India Limited.
- 28. The recorded transcript of the forthcoming AGM on 29<sup>th</sup> September, 2023, shall also be made available on the website of the Company **www.vetoswitchgears.com** in the Investor Relations Section, as soon as possible after the Meeting is over.

10 Veto Switchgears and Cables Ltd.)



- 29. The annual accounts of the subsidiary companies along with the related detailed information are available for inspection at the Corporate Office of the Company and of the subsidiaries concerned and copies will be made available to Shareholders of Veto switchgears and cables Limited and its subsidiary companies upon request.
- 30. Members desirous of obtaining any information concerning to the accounts are requested to write to the Company at least 12 days before the date of the meeting so that the required information can be made available at the meeting.
- 31. Queries proposed to be raised at the Annual General Meeting may be sent to the company by mailing the same at **cs@vetoswitchgears.com** at least **seven days** prior to the date of Annual General Meeting. The same shall be replied suitably by the Company.

## THE INSTRUCTIONS FOR SHAREHOLDERS FOR REMOTE E-VOTING AND EVOTING DURING AGM AND JOINING MEETING THROUGH VC/OA VM ARE AS UNDER:

- (i) The Members can join the AGM in the VC/OAVM mode 15 minutes before and after the scheduled time of the commencement of the Meeting by following the procedure mentioned in the Notice. The facility of participation at the AGM through VC/OAVM will be made available for 1000 members on first come first served basis. However, this number does not include the large Shareholders i.e. Shareholders holding 2% or more shareholding, Promoters, Institutional Investors, Directors, Key Managerial Personnel, the Chairpersons of the Audit Committee, Nomination and Remuneration Committee and Stakeholders Relationship Committee, Auditors etc. who are allowed to attend the AGM without restriction on account of first come first served basis.
- (ii) The voting period begins on Tuesday, the 26<sup>th</sup> September 2023 9:00 A.M. and ends on Thursday, the 28<sup>th</sup> September 2023 5:00 P.M. (both inclusive). During this period shareholders of the company, holding shares either in physical form or in dematerialized form, as on the cut-off date (record date) of 22<sup>nd</sup> September 2023 may cast their vote electronically. The e-voting module shall be disabled by CDSL for voting thereafter.
- (iii) Members who have already voted prior to the meeting date would not be entitled to vote at the meeting venue.
- (iv) Pursuant to SEBI Circular No. SEBI/HO/CFD/CMD/CIR/P/2020/242 dated 09.12.2020, under Regulation 44 of Securities and Exchange Board of India (Listing Obligations and Disclosure Requirements) Regulations, 2015, listed entities are required to provide remote e-voting facility to its shareholders, in respect of all shareholders' resolutions. However, it has been observed that the participation by the public non-institutional shareholders/ retail shareholders is at a negligible level.



Currently, there are multiple e-voting service providers (ESPs) providing e-voting facility to listed entities in India. This necessitates registration on various ESPs and maintenance of multiple user IDs and passwords by the shareholders.

In order to increase the efficiency of the voting process, pursuant to a public consultation, it has been decided to enable e-voting to all the demat account holders, by way of a single login credential, through their demat accounts/ websites of Depositories/ Depository Participants. Demat account holders would be able to cast their vote without having to register again with the ESPs, thereby, not only facilitating seamless authentication but also enhancing ease and convenience of participating in e-voting process.

# Step 1: Access through Depositories CDSL/NSDL e-Voting system in case of individual shareholders holding shares in demat mode.

(v) In terms of SEBI circular no. SEBI/HO/CFD/CMD/CIR/P/2020/242 dated December 9<sup>th</sup>, 2020 on e-Voting facility provided by Listed Companies, Individual shareholders holding securities in demat mode are allowed to vote through their demat account maintained with Depositories and Depository Participants. Shareholders are advised to update their mobile number and email Id in their demat accounts in order to access e-Voting facility.

Type of	Login Method
shareholders	
Individual Shareholders holding securities in Demat mode with <b>CDSL</b>	<ol> <li>Users who have opted for CDSL Easi / Easiest facility, can login through their existing user id and password. Option will be made available to reach e-Voting page without any further authentication. The URL for users to login to Easi / Easiest are https://web.cdslindia.com/myeasi/home/login or visit www.cdslindia.com and click on Login icon and select New System Myeasi.</li> </ol>
with CDSL	<ol> <li>After successful login the Easi / Easiest user will be able to see the e-Voting option for eligible companies where the e-voting is in progress as per the information provided by company. On clicking the e-voting option, the user will be able to see e-Voting page of the e-Voting service provider for casting your vote during the remote e-Voting period or joining virtual meeting &amp; voting during the meeting. Additionally, there is also links provided to access the system of all e-Voting Service Providers i.e. CDSL/NSDL/KARVY/LINKINTIME, so that the user can visit the e-Voting service providers' website directly.</li> <li>If the user is not registered for Easi/Easiest, option to register is available at</li> </ol>

Pursuant to abovesaid SEBI Circular, Login method for e-Voting and joining virtual meetings for Individual shareholders holding securities in Demat mode CDSL/NSDL is given below:





Depository	meeting & voting during the meeting.
Participants	

Important note: Members who are unable to retrieve User ID/ Password are advised to use Forget User ID and Forget Password option available at abovementioned website.

Helpdesk for Individual Shareholders holding securities in demat mode for any technical issues related to login through Depository i.e. CDSL and NSDL

Login type	Helpdesk details	
Individual Shareholders	Members facing any technical issue in login can contact CDSL helpdesk	
holding securities in Demat	by sending a request at helpdesk.evoting@cdslindia.com or contact at	
mode with CDSL	022- 23058738 and 22-23058542-43.	
Individual Shareholders	Members facing any technical issue in login can contact NSDL helpdesk	
holding securities in Demat	by sending a request at evoting@nsdl.co.in or call at toll free no.: 1800	
mode with NSDL	1020 990 and 1800 22 44 30	

Step 2: Access through CDSL e-Voting system in case of shareholders holding shares in physical mode and non-individual shareholders in demat mode.

- (vi) Login method for e-Voting and joining virtual meetings for Physical shareholders and shareholders other than individual holding in Demat form.
  - 1. The shareholders should log on to the e-voting website **www.evotingindia.com**.
  - 2. Click on "Shareholders" module.
  - 3. Now enter your User ID
    - a. For CDSL: 16 digits beneficiary ID,
    - b. For NSDL: 8 Character DP ID followed by 8 Digits Client ID,
    - c. Shareholders holding shares in Physical Form should enter Folio Number registered with the Company.
  - 4. Next enter the Image Verification as displayed and Click on Login.
  - 5. If you are holding shares in demat form and had logged on to www.evotingindia.com and voted on an earlier e-voting of any company, then your existing password is to be used.
  - 6. If you are a first-time user follow the steps given below:

	For Physical shareholders and other than individual shareholders holding shares in	
	Demat.	
PAN	Enter your 10 digit alpha-numeric *PAN issued by Income Tax Department	
	(Applicable for both demat shareholders as well as physical shareholders)	
	Shareholders who have not updated their PAN with the Company/Depository	
	Participant are requested to use the sequence number sent by Company/RTA	
	or contact Company/RTA.	
Dividend	Enter the Dividend Bank Details or Date of Birth (in dd/mm/yyyy format) as	



Bank Details recorded in your demat account or in the company records in order to login.		
OR Date of	If both the details are not recorded with the depository or company, please	
Birth (DOB) enter the member id / folio number in the Dividend Bank details field.		

- (vii) After entering these details appropriately, click on "SUBMIT" tab.
- (viii) Shareholders holding shares in physical form will then directly reach the Company selection screen. However, shareholders holding shares in demat form will now reach 'Password Creation' menu wherein they are required to mandatorily enter their login password in the new password field. Kindly note that this password is to be also used by the demat holders for voting for resolutions of any other company on which they are eligible to vote, provided that company opts for e-voting through CDSL platform. It is strongly recommended not to share your password with any other person and take utmost care to keep your password confidential.
- (ix) For shareholders holding shares in physical form, the details can be used only for e-voting on the resolutions contained in this Notice.
- (x) Click on the EVSN for the relevant <Veto Switch gears and Cables Limited> on which you choose to vote.
- (xi) On the voting page, you will see "RESOLUTION DESCRIPTION" and against the same the option "YES/NO" for voting. Select the option YES or NO as desired. The option YES implies that you assent to the Resolution and option NO implies that you dissent to the Resolution.
- (xii) Click on the "RESOLUTIONS FILE LINK" if you wish to view the entire Resolution details.
- (xiii) After selecting the resolution, you have decided to vote on, click on "SUBMIT". A confirmation box will be displayed. If you wish to confirm your vote, click on "OK", else to change your vote, click on "CANCEL" and accordingly modify your vote.
- (xiv) Once you "CONFIRM" your vote on the resolution, you will not be allowed to modify your vote.
- (xv) You can also take a print of the votes cast by clicking on "Click here to print" option on the Voting page.
- (xvi) If a demat account holder has forgotten the login password, then Enter the User ID and the image verification code and click on Forgot Password & enter the details as prompted by the system.

#### (xvii) Additional Facility for Non – Individual Shareholders and Custodians –For Remote Voting only.

- Non-Individual shareholders (i.e. other than Individuals, HUF, NRI etc.) and Custodians are required to log on to www.evotingindia.com and register themselves in the "Corporates" module.
- A scanned copy of the Registration Form bearing the stamp and sign of the entity should be emailed to **helpdesk.evoting@cdslindia.com**.



- After receiving the login details a Compliance User should be created using the admin login and password. The Compliance User would be able to link the account(s) for which they wish to vote on.
- The list of accounts linked in the login should be mailed to helpdesk.evoting@cdslindia.com and on approval of the accounts they would be able to cast their vote.
- A scanned copy of the Board Resolution and Power of Attorney (POA) which they have issued in favour of the Custodian, if any, should be uploaded in PDF format in the system for the scrutinizer to verify the same.
- Alternatively Non Individual shareholders are required to send the relevant Board Resolution/ Authority letter etc. together with attested specimen signature of the duly authorized signatory who are authorized to vote, to the Scrutinizer and to the Company at the email address viz; cs@vetoswitchgears.com, if they have voted from individual tab & not uploaded same in the CDSL e-voting system for the scrutinizer to verify the same.

## INSTRUCTIONS FOR SHAREHOLDERS ATTENDING THE AGM THROUGH VC/OAVM & E-VOTING DURING MEETING ARE AS UNDER:

- 1. The procedure for attending meeting & e-Voting on the day of the AGM is same as the instructions mentioned above for e-voting.
- 2. The link for VC/OAVM to attend meeting will be available where the EVSN of Company will be displayed after successful login as per the instructions mentioned above for e-voting.
- 3. Shareholders who have voted through Remote e-Voting will be eligible to attend the meeting. However, they will not be eligible to vote at the AGM.
- 4. Shareholders are encouraged to join the Meeting through Laptops / IPads for better experience.
- 5. Further shareholders will be required to allow Camera and use Internet with a good speed to avoid any disturbance during the meeting.
- 6. Please note that Participants Connecting from Mobile Devices or Tablets or through Laptop connecting via Mobile Hotspot may experience Audio/Video loss due to Fluctuation in their respective network. It is therefore recommended to use Stable Wi-Fi or LAN Connection to mitigate any kind of aforesaid glitches.
- 7. Shareholders who would like to express their views/ask questions during the meeting may register themselves as a speaker by sending their request in advance atleast 7 days prior to meeting mentioning their name, demat account number/folio number, email id, mobile number at cs@vetoswitchgears.com. The shareholders who do not wish to speak during the AGM but have queries may send their queries in advance 7 days prior to meeting mentioning their name, demat account number, email id, mobile number at cs@vetoswitchgears.com. These queries will be replied to by the company suitably by email.
- 8. Those shareholders who have registered themselves as a speaker will only be allowed to express their views/ask questions during the meeting.
- 9. Only those shareholders, who are present in the AGM through VC/OAVM facility and have not casted their vote on the Resolutions through remote e-Voting and are otherwise not barred from doing so, shall be eligible to vote through e-Voting system available during the AGM.
- 10. If any Votes are cast by the shareholders through the e-voting available during the AGM and if the same shareholders have not participated in the meeting through VC/OAVM facility, then the votes



cast by such shareholders shall be considered invalid as the facility of e-voting during the meeting is available only to the shareholders attending the meeting.

- 11. When a pre-registered speaker is invited to speak at the meeting but he / she does not respond, the next speaker will be invited to speak. Accordingly, all speakers are requested to get connected to a device with a video/ camera along with good Internet speed.
- 12. The Company reserves the right to restrict the number of questions and number of speakers, as appropriate, for smooth conduct of the AGM.

## PROCESS FOR THOSE SHAREHOLDERS WHOSE EMAIL/MOBILE NO. ARE NOT REGISTERED WITH THE COMPANY/DEPOSITORIES.

- 1. For Physical shareholders- please provide necessary details like Folio No., Name of shareholder, scanned copy of the share certificate (front and back), PAN (self-attested scanned copy of PAN card), AADHAR (self-attested scanned copy of Aadhar Card) by email to Company/RTA email id.
- 2. For Demat shareholders -, please update your email id & mobile no. with your respective Depository Participant (DP).
- 3. For Individual Demat shareholders Please update your email id & mobile no. with your respective Depository Participant (DP) which is mandatory while e-Voting & joining virtual meetings through Depository.

If you have any queries or issues regarding attending AGM & e-Voting from the CDSL e-Voting System, you can write an email to <u>helpdesk.evoting@cdslindia.com</u> or contact at 022-23058738 and 022-2305842/43

All grievances connected with the facility for voting by electronic means may be addressed to Mr. Rakesh Dalvi, Sr. Manager, (CDSL, ) Central Depository Services (India) Limited, A Wing, 25th Floor, Marathon Futurex, Mafatlal Mill Compounds, N M Joshi Marg, Lower Parel (East), Mumbai - 400013 or send an email to helpdesk.evoting@cdslindia.com or call on 022-23058542/43.

Regd. Office: By order of the Board 506, 5<sup>th</sup> Floor Plot No. B-9, Landmark Building New Link Road, Andheri (West), Mumbai, Maharashtra 400058

For Veto Switchgears And Cables Limited

Akshay Kumar Gurnani (DIN: 06888193) (Managing Director & CEO)

Place: Jaipur Date: 04<sup>st</sup> September 2023



### EXPLANATORY STATEMENT IN RESPECT OF SPECIAL BUSINESS PURSUANT TO SECTION 102 OF THE COMPANIES ACT, 2013

#### Item No. 4- Ratification of Cost Auditor's Remuneration:

The Board, on the recommendation of the Audit Committee, in its Meeting held on 30<sup>th</sup> May, 2023 has approved the appointment and remuneration of M/s Rajesh & Company, Cost Accountants, (Firm Registration No. 000031), as the Cost Auditors of the Company to conduct the audit of the cost records of the Company for the Financial Year 2023-24 at a fees amounting to Rs. 15,000/- (Fifteen Thousand Rupees only) per Annum inclusive of Goods and Services tax as applicable and re-imbursement of out of pocket expenses incurred by them in connection with the aforesaid audit, for the Financial Year 2023-24.

In accordance with the provisions of Section 148 of the Act read with the Companies (Audit and Auditors) Rules, 2014, the remuneration payable to the Cost Auditors has to be ratified by the shareholders of the Company.

Accordingly, consent of the members is being sought for passing an Ordinary Resolution as set out at Item No. 4 of the Notice for ratification of the remuneration payable to the Cost Auditors for the Financial Year ending 31<sup>st</sup> March, 2024.

None of the Directors / Key Managerial Personnel of the Company / their relatives are, in any way, concerned or interested, financially or otherwise, in the Resolution set out at Item No. 4 of the Notice.

The Board recommends the ordinary Resolution for passing of the resolution as set out at Item No.4 of the accompanying Notice.

## ITEM NO. 5: For Revision in the terms of remuneration of Mrs. Jyoti Gurnani (DIN 06953899), Non-Executive non Independent Director of the Company.

In terms of the Corporate Governance Guidelines of the Company and as per the relevant provisions of the Act, Mrs. Jyoti Gurnani (DIN 06953899), Non-Executive non Independent Director of the Company, was appointed by the shareholders in the Annual General Meeting (AGM) held on 27<sup>th</sup> August, 2014 as a woman Director.

Mrs. Jyoti Gurnani (DIN 06953899) is Non-Executive Non Independent Director of the Company. She is Graduate by qualification and participates actively in the growth and development of the Company. The Board of Directors in its Meeting held on 04<sup>st</sup> September, 2023, upon the recommendation of the Nomination and Remuneration Committee and subject to the approval of Members sought in the Annual General Meeting has approved payment of annual remuneration of Rs. 6,00,000/- (Six Lakh) for the financial year 2023-24, being an amount exceeding 50% of total annual remuneration payable to all Non-Executive Directors of the Company.

Pursuant to the provisions of Sections 197, 198 read with Schedule V and other applicable provisions, if any, of the Companies Act, 2013, and provision of regulation 17(6)(ca) of the SEBI (Listing Obligations and Disclosure Requirement) Regulation, 2015, as amended from time to time, the Board recommends the revision in the terms of remuneration of Ms. Jyoti Gurnani to the Members for their approval.

Save and except Mrs. Jyoti Gurnani and his relatives to the extent of their shareholding interest, if any, in the Company, none of the other Directors, Key Managerial Personnel (KMP) of the Company and their relatives are, in any way, concerned or interested, financially or otherwise, in the Resolution set out at Item No. 5 of the Notice. However, Mrs. Jyoti Gurnani is related to Akshay Kumar Gurnani, Director of the Company.



The Board recommends the Special Resolution for passing of the resolution as set out at Item No.5 of the accompanying Notice.

Regd. Office: 506, 5<sup>th</sup> Floor Plot No. B-9, Landmark Building New Link Road, Andheri (West), Mumbai, Maharashtra 400058

Place: Jaipur Date: 04<sup>th</sup> September 2023 By order of the Board for Veto Switchgears and Cables Limited

> Akshay Kumar Gurnani (DIN: 06888193) (Managing Director & CEO)



Additional Information of Director seeking re-appointment/retire by rotation at the ensuing Annual General Meeting pursuant to Regulation 36(3) of the SEBI (Listing Obligations and Disclosure Requirements) Regulation, 2015 and Secretarial Standard of General Meeting:

#### Annexure to the Notice

Name of the Director	Mr. Narain Das Gurnani (DIN: 01970599)	
Date of Birth	15/10/1957	
Date of the Appointment	24/05/2016	
Qualification	He is Under Graduate by qualification and possess specific skills in finance.	
Brief Profile / Expertise in Specific field of areas	<b>ield of</b> He is a Director of our Company. He has over 40 years of experience in the field of electrical industry. Besides, he has experience of manufacturing in the same field. He has handled finance and costs in other group companies.	
Directorship held in other Public Companies as on 31.03.2023 (excluding foreign Companies and Private Companies)	He has no Directorships in any other public companies.	
Membership/Chairmanship of Committees of other public Companies ( as on 31.03.2023)*	None	
Number of shares held in the Company (as on 31.03.2023	13200	
Relationship with other Directors, Managers and other Key Managerial Personnel of the Company	He is uncle of Mr. Akshay Kumar Gurnani & Jyoti Gurnani	
Terms and conditions of appointment or re- appointment	Appointment as an executive director and is liable to retire by rotation.	

## 16<sup>TH</sup> ANNUAL GENERAL MEETING (AGM)



ê ê ê

¢

**50W** 

¢.

\*\*\*\*\*

Viet

.........

\*\*\*\*\* \$\$\$\$\$\$\$\$ 

IP66

# GOOD DEAS FOR \_UXURY LIVING!!



Vieto 50W

IP6

## MODULAR SWITCHES | WIRES & CABLES | LED LIGHTING FANS | MCB & DISTRIBUTION BOARDS



## **VETO SWITCHGEARS AND CABLES LTD.**

Regd. Off.: 506, 5<sup>th</sup> Floor, Landmark Building, Link Road, Andheri (W), Mumbai-400 053 Corp. Off. : Plot No. 10, Days Hotel, Airport Plaza, Durgapura, Tonk Road, Jaipur - 302 018 Email : info@vetoswitchgears.com · Customer Care : +91-7410884444





# INTERNAL APPARATUS

# CATCH A GLIMPSE.....

#### CORPORATE OVERVIEW

25
26
27
28
30
31
32



#### STATUTORY REPORTS

10.	Board's Report	33
	Management Discussion and Analysis	59
11.	Annexure to Board's Report	68
12.	Corporate Governance Report	
	· General Shareholder's Information	
13.	Corporate Social Responsibility Activities	104
14.	Extract of Annual Return	107
15.	Secretarial Audit Report	119
16.	Other Certificates	131

#### FINANCIAL STATEMENTS

17.	Independent Auditor's Report on the Audit of the Consolidated Annual Financial Results	137
18.	Consolidated Financial Statements	147
19.	Independent Auditor's Report on the Audit of the Standalone Annual Financial Results	198
20.	Standalone Financial Statements	210
21.	Progress at a Glance of Last 10 Years	256



## Veto's Booming Triumph - Since 1967

Presenting its accomplishment and masterstrokes

## "Success is the sum of small efforts-repeated day in and day out." -Robert Collier

Veto Group has started its operation of manufacturing Electrical Accessories, Wires and Cables in the year 1967. And till date it has left no stone unturned to retain the prestige.

Over the years, it has been fulfilling demands and expectations of its valued customers and also attains at managing its market position. The efforts applied by the team are of immense importance as it has helped the company to achieve further success.

Veto is India's first company to produce ISI mark electrical accessories in INDIA. The company uses high quality raw material to give best products to its customers and ensures highest level satisfaction of customers. VETO captures a major share of Electrical market in India.

Initially in the Year 2007, M/s Veto Switchgears and Cables, Partnership Firm, through its Existing partners mutually agreed to register the business into the form of a Company under Companies Act, 1956 as a Private Limited Company.

Further, in the Year 2012, the company came up with an Initial Public Offer and got listed at National Stock Exchange of India Limited (NSE) through SME platform. On April 29, 2015, the Company migrated from SME Platform to NSE Main Board and simultaneously got listed on BSE Limited in the same year.

With the passage of time, in the month of October, 2015, the company incorporated a wholly owned subsidiary company in UAE (Dubai) in the name of VETO Overseas Private F.Z.E. and the company is leading with the continuous progressive results.

Another Wholly Owned Subsidiary Company in India in the name of Veto Electricals Private Limited taken over in the year 2014-15 which has its own manufacturing plant (100% Export Unit) at Light Engineering Zone, Mahindra SEZ, Jaipur. Its commercial production started from July, 2017 onwards.

Another Wholly Owned Subsidiary Company in India incorporated on 8<sup>th</sup> November 2019 under the name of Veto LED Lightings Private Limited.

Further the Company has also acquired 95.5% stake in M/s Vankon Modular Private Limited in February 2021. Now Veto has more strengthened in the market of Northern East as Vankon is having market share in UP & Northern East State of the Country which is engaged in manufacturing of Electrical Accessories, LED Lighting, Wires & Cables.

The company has a strong team of highly qualified professionals who strive to innovate the best products with the use of advanced high tech machinery. The group sustained the position as a leading supplier of electrical goods in the gulf countries for a time period of more than a decade.

"Integrity, insight and inclusiveness are the three essential qualities of leadership, as this quote, our leaders have played a pivotal role in shaping efficient working performance and enhancing teamwork."

## BOARD OF DIRECTORS

ITer



Akshay Kumar Gurnani Managing Director cum Chief Executive Officer



Narain Das Gurnani Whole-Time Director cum Chief Financial Officer



Jyoti Gurnani Woman Director



Sanjeev Kumar Dass Independent Director





Dr. Kanwarjeet Singh Independent Director



Hari Krishan Motwani Independent Director



## **STEWARDSHIP**



Mr. Vasudev lalwani Vice President Marketing (B. Com)



Mr. Anil Kaslya Sr. Manager Accounts (M.Com, C.A.)





## CORPORATE INFORMATION...

Mrs. Varsha Ranee Choudhary (M.Com ACS) Company Secretary Cum Compliance Officer

## Statutory Auditor

C A S & Co. (Formerly known as K.M. Tulsian & Associates) Chartered Accountant A-703, Rajeshri Accord, Telly Cross Lane, Off. S.N. Road, Andheri (East), Mumbai – 400069

## **Registrar and Share Transfer Agents**

Bigshare Services Pvt. Ltd. Office No S6-2, 6th Floor, Pinnacle Business Park, Next to Ahura Centre, Mahakali Caves Road, Andheri (East), Mumbai – 400093 Tel.: +91 22-6263 8200; Fax: +91 22 6263 8299 Email: info@bigshareonline.com; Website: www.bigshareonline.com

## Bankers

Secretarial Auditor

Indian Overseas Bank HDFC Bank Limited Mr. Govind Jaiswal & Co. (Practicing Company Secretary) Cost Auditor Rajesh & Company (Cost Accountants) Internal Auditor

Kunal Sanghi (Chartered Accountant)

## Stock Exchanges where Company's Securities are Listed

National Stock Exchange of India Limited BSE Limited

## **Registered Office**

506, 5<sup>th</sup> Floor, Plot No. B-9 Landmark Building, New Link Road, Andheri (West), Mumbai Maharashtra – 400058

## **Corporate Office**

4<sup>th</sup> Floor, Plot No. 10, Days Hotel, Behind Hotel Radisson Blu, Tonk Road, Durgapura, Jaipur Rajasthan – 302018

Website www.vetoswitchgears.com

## **Corporate Identity Number**

L31401MH2007PLC171844

Email ID cs@vetoswitchgears.com

26 Veto Switchgears and Cables Ltd.





## **BOARD'S COMMITTEES...**

## Audit Committees

Mr. Sanjeev Kumar Dass (Chairman) Mr. Hari Krishan Motwani (Member) Mr. Narain Das Gurnani (Member)

## Corporate Social Responsibility Committee

Mr. Sanjeev Kumar Dass (Chairman) Mr. Hari Krishan Motwani (Member) Mr. Narain Das Gurnani (Member)

# Nomination, Remuneration & Compensation Committee

Mr. Sanjeev Kumar Dass (Chairman) Dr. Kanwarjeet Singh (Member) Mr. Hari Krishan Motwani (Member)



## Stakeholders Relationship Committee

Mr. Sanjeev Kumar Dass (Chairman) Mr. Hari Krishan Motwani (Member) Mr. Narain Das Gurnani (Member)



## **BOARD'S PROFILE...**

### Akshay Kumar Gurnani (DIN: 06888193)

Akshay Kumar Gurnani is the Managing Director cum Chief Executive Officer of our Company. He is qualified post graduate in the fields of Commerce and Business Administration as well as having Qualification of International Hotel Management. He plays vital role in every era of management right from building of infrastructure to development of every department which includes marketing, planning, production etc. He possesses expertise in managing the manufacturing and marketing segment of copper wires, cables lightning, fan and other electrical accessories. He aims at achieving growth of the organization as a whole and tries to do all possible aspects to reach his desired sales target.

#### **Other Directorships:**

S.No.	Name of the Companies	Posiotion
1.	Vankon Modular Private Limited	Director
2.	VNB Marketing Private Limited	Director
3.	Grocious Private Limited	Director
4.	Gurnani Holdings Private Limited	Director
5.	Veto Electropowers (India) Private Limited	Director
6.	Veto Electric Components Private Limited	Director
7.	Veto Power Products Private Limited	Director
8.	Veto Retails Private Limited	Director
9.	Veto Electricals Private Limited	Director
10.	Pink Square Build Estate Private Limited	Director
11.	Veto Lightings Private Limited	Director
12.	Narayan Realhome Developers Private Limited	Director
13.	Vankon Switchgears And Cables Private Limited	Director
14.	V1 Infradevelopers Private Limited	Director
15.	Veto Fincap Private Limited	Director
16.	Gurnani Inn Private Limited	Director
17.	Gurnani Resorts And Hotels Private Limited	Director
18.	Liljas Hotels And Resorts Private Limited	Director
19.	Veto LED Lightings Private Limited	Director

#### Narain Das Gurnani (DIN: 01970599)

Narain Das Gurnani is the Whole-Time Executive Director in the Capacity of Chief Financial Officer. He is Under Graduate by qualification but possesses specific skills in finance. He has over 40 years of experience in the field of electrical industry. Besides this he has experience of manufacturing in the same field. He has handled finance and costs in other group companies. He always plays vital role in formulating business strategies and effective implementation programs for both domestic and international markets.

#### Other Directorships:

S.No.	Name of the Companies	Posiotion
1.	Veto Electropowers (India) Private Limited	Director
2.	Esma Constructions Private Limited	Director
3.	Veto LED Lightings Private Limited	Director
4.	Jaipur Buildvision Private Limited	Director
5.	Pink Square Build Estate Private Limited	Director



#### Jyoti Gurnani (DIN: 06953899)

Jyoti Gurnani is the Woman Director of our Company. She is Graduate by qualification and participates actively in the growth and development of the Company. She has no other Directorships. She is the Chairperson of Internal Complaint Committee.

#### Dr. Kanwarjeet Singh (DIN: 07813714)

Dr. Kanwarjeet Singh is Non- Executive Independent Director of our Company. He is a senior physician and practicing his profession since 40 years. He is affiliated with Life Insurance Corporation of India (LIC), Sindhu Welfare Society and Rajasthan Housing Board. His acumen, administrative power and experience act as a guiding role for growth of our organization. He has no other Directorships. He is member in Nomination, Remuneration & Compensation Committee of our Company.

#### Sanjeev Kumar Dass (DIN: 09690317)

Sanjeev Kumar Dass is Non- Executive Independent Director of our Company. He is a graduate in arts with a Diploma in Hotel Management, Catering Technology and Applied Nutrition from Institute of Hotel Management, SRINAGAR (Kashmir) and is a trained Hotel Manager. He has 30 years of rich experience in the hotel industry. He is a Chairman in all Board Committees of our Company.

#### Hari Krishan Motwani (DIN: 08570545)

Hari Krishan Motwani is Non- Executive Independent Director of our Company. He is a graduate and having very rich experience in Business Management and that his induction will ultimately strengthen the company by all means in development of its business. He is a Retired Deputy Manager in United India Insurance Co. Ltd. He has no other Directorships. He is a member in Audit Committees, Corporate Social Responsibility Committee, Nomination, Remuneration & Compensation Committee, and Stakeholders Relationship Committee of our Company.

#### Note:

- Other Directorships and Committee Memberships of Directors are as on 31st March 2023.

#### - Changes in the composition of Board of Directors and Committees:

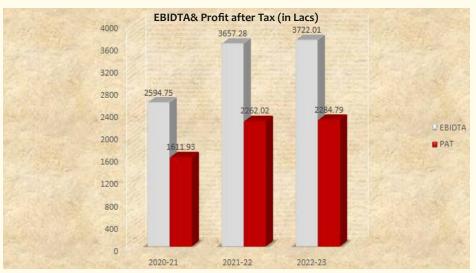
Mr. Govind Ram Thawani retired w.e.f. 28.09.2022 and Mr. Sanjeev Kumar Dass was appointed as Non-Executive Independent Director and became Chairman of all present committees.



## **Business Accomplishments**



#### Years of Consistent Progress and Perseverance (Standalone)







## Message from the Managing Director



Good teams become great ones when the members trust each other enough to surrender me for the WE. -Phil Jackson

Akshay Kumar Gurnani Managing Director

Dear and esteemed fellow shareowners,

It is quite heartwarming to present that this journey with little ups and downs resulted in heightening of our industry, which in a manner helped your organization to reach this stage. With all planned strategies and their impactful implementations, we reached at sufficiently good balance sheet.

Despite all the economic scenarios in the market, Veto tried its level best to not let situations act as hindrance in the functioning and implementation of strategies. As said by George Matheson, "We conquer by continuing." We stuck by our plans and tried to maximize our potential to reach the decided goals. It was a situation where industry faced macroeconomic environmental effects, which led to a certain level of inflation in materials yet with all strategical alliances your company conquered the same.

From the past years, your company is trying to expand and grow in a manner which keeps in mind the wants and demands of its customers. With a view to this, your company resulted with consolidated revenue of Rs. 29551.09 Lakhs for the F.Y. 2022-23, this is near to 9.29% growth on Year-on-year basis. Profit after Tax is Rs. 2045.36 Lakhs this is magnified on Year-on-year basis. Further your company has achieved EBIDTA of Rs. 3801.91 Lakhs this has been burgeoning growth for the financial year 2022-23.

The human resource management activities are of immense importance when it comes to attain organizational goals, your company also tries to utilize resources in optimum way, works in efficient way to fulfil all corporate needs of the industry. It is rightly said that success isn't always about greatness, it's about consistency. Consistent hard work leads to success, greatness will come.

A positive working environment is a workplace that promotes employee safety, growth and goal attainment. These environments are most conducive to a successful workforce as they encourage employees to perform to their highest ability.

In these dynamic situations where inflammation took place and other macro environmental activities were rising, your company took all possible measures and tried to overcome it and healthy balance sheets are the results of these efforts.

I am elated to inform you all that your company not only grew in monetary terms but also enhanced its distributions channels via different cities, which in return helped your company to retain customers in different zones.

This all has not been possible without your unconditional, constant support and cooperation, I am Thankful to all for keeping their trust in the company. Thank You!

With Warm Regards Akshay Kumar Gurnani Managing Director Cum CEO DIN : 06888193

Annual Report 2022-23 31



# OUR VISION

"To be a globally recognized corporation that provides best electrical and lighting solutions, by pursuing excellence and innovation through committed team work and ethical business practices."







"To provide the people of our nation offer low priced, high quality eco-friendly products, our employees a great work environment with utmost satisfaction and growth opportunities while treating each other with respect and dignity, our investors the highest possible returns and ultimately contribute to our communities and our environment in a positively transparent way."



## @Commitment

By our hard work, open communication and team work we will be the most relevant, innovative and insightful company in India.

#### @ Honesty

We continue with our fair and transparent business in our operations to meet our obligations, sustain our growth and reach our goals.

#### @Team Work

To bring a positive change by satisfying the demands of the Customers in an Eco-Friendly manner. Our vision unites us as one organization focused on delivering best results.



### @Passion

The soul of VETO is in its passion to innovate, outperform benchmarks and deliver the best consistently.

#### @ Optimistic Approach

We continue to drive forward, offering new technology and products to our customers. Our vision is to achieving sale target of more than Rs. 1000 Crores in next Five Years on Consolidated basis.

32 Veto Switchgears and Cables Ltd.



## **Board's Report**

## Dear Members,

The Board of Directors are elated to present the **16**<sup>th</sup> **Annual Report** of the business and operations of your Company along with the Audited Financial Statements for the Financial Year ended **31**<sup>st</sup> **March**, **2023** and other accompanying reports, notes and certificates.

## **FINANCIAL HIGHLIGHTS**

The Company's financial performance (standalone and consolidated) for the year ended **March 31**<sup>st</sup>, **2023** along with previous year's figures are summarized below:

				(KS. III Lakin
Particulars	Consolidated		Standalone	
	2022-23	2021-22	2022-23	2021-22
Revenue from Operations				
(including other Income)	29551.09	27038.46	20895.15	18397.09
Less Expenses :				
(a) Cost of materials consumed	11292.65	11568.32	7454.56	7184.96
(b) Purchases of stock-in-trade	8746.97	8783.61	6796.14	5586.28
(c) Changes in inventories of finished goods, and stock-in-				
trade	1417.24	(714.81)	36.23	(622.65)
(d) Employee benefits expense	1886.45	1647.89	1112.08	1076.80
(e) Finance costs	478.24	395.05	380.89	323.37
(f) Depreciation and amortisation				
Expense	282.13	333.40	233.09	257.91
(g) Other expenses	2405.87	2045.38	1774.11	1514.42
Total expenses	26509.54	24058.83	17787.10	15321.08
Profit before tax and Share of				
Profit of an Associate	3041.54	2979.63	3108.03	3076.00
Less: Exceptional items	-	-	-	-
Profit before tax	3041.54	2979.63	3108.03	3076.00
Less: Tax	996.18	960.66	823.26	813.99
Profit for the year	2045.36	2018.96	2284.79	2262.02
Other Comprehensive Income	191.37	73.42	5.17	7.54
Total comprehensive income				
for the year, net of tax	2236.74	2092.38	2289.96	2269.56

(Rs. In Lakhs)

The standalone and the consolidated financial statement have been prepared in accordance with the Indian Accounting Standards (Ind AS). Balancing with customer wants we managed to meet their requirements and we strive to do so in upcoming years. By encouraging performance of our employees we achieved revenue growth of **Rs. 2512.63 Lakhs** and we concluded the year with positive revenue and a profit hike of **Rs. 26.40 Lakhs**.



#### **FINANCIAL PERFORMANCE**

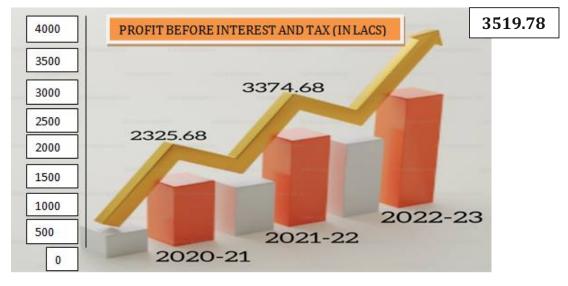
### **Consolidated Financial Results**

During the year under review on consolidated basis our Company earned profit before tax of Rs. 3041.54 Lakhs against Rs. 2979.63 Lakhs in the previous year. The Company earned profit for the year of Rs. 2045.36 Lakhs as compared to Rs. 2018.96 Lakhs in the previous year. The Company had Revenue from operations of Rs. 29110.69 Lakhs as compared to 26724.00 Lakhs in the previous year. The Profit before Interest/Depreciation/Tax (PBDIT) was Rs. 3801.91 Lakhs as compared to Rs. 3708.08 Lacs in the previous year.

## **Revenue from Operations (In Lacs)**



## **Profit Before Interest and Tax (In Lacs)**



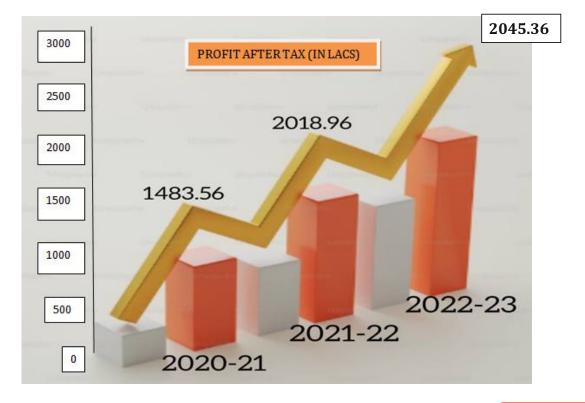
34 Veto Switchgears and Cables Ltd.)



## Profit Before Tax (In Lacs)



## **Profit After Tax (In lacs)**





## STANDALONE FINANCIAL RESULTS

During the year under review our Company earned profit before tax of Rs. 3108.03 Lakhs against Rs. 3076.00 Lakhs in the previous year. The Company earned profit after tax of Rs. 2284.79 Lakhs as compare to Rs. 2262.02 Lakhs in the previous year. The Company has Income from operation of Rs. 19606.47 Lakhs as compared to Rs. 17365.84 Lakhs in the previous year. The Profit before Interest/Depreciation/Tax (PBDIT) was Rs. 3722.01 Lakhs as compared to Rs. 3657.28 Lakhs in the previous year.

Keeping in view the dynamic environment, the company has made efforts to improve efficiency, productivity and profitability. The management seeks trust of shareholders in future growth of the Company and is willing to do all possible aspects for enhancement of shareholders' wealth.

## INDIAN ACCOUNTING STANDARDS

The standalone and consolidated financial statements of the Company for the financial year ended March 31<sup>st</sup> 2023, have been prepared in accordance with the Indian Accounting Standards (Ind AS) as notified by the Ministry of Corporate Affairs and as amended from time to time.

## FINANCIAL STATEMENTS

In accordance with the SEBI (Listing Obligations and Disclosure Requirements) Regulations, 2015 (hereinafter referred to as 'Listing Regulations') and Section 136 of the Companies Act, 2013 read with Rule 10 of the Companies (Accounts) Rules, 2014, the Annual Report containing salient features of the financial statements, including consolidated financial statements, for the financial year 2022-23, along with statement containing salient features of the Directors' Report (Management Discussion & Analysis and Corporate Governance Report) is being sent only by electronic mode to members whose e-mail addresses are registered with the Company or with the Depository participant and uploaded on the website of the Company and also be accessed from the websites of the Stock Exchanges i.e. BSE Ltd and National Stock Exchange of India Limited at www.bseindia.com and www.nseindia.com respectively.

Annual Report 2022-23 contains complete Balance Sheet, Statement of Profit & Loss, other statements and notes thereto, including consolidated financial statements, prepared as per the requirements of Schedule III to the Companies Act, 2013.

## **DIVIDEND**

The Board of Directors of your company pleased to recommend a Final Dividend of 10% i.e. Rs. 1/- per Equity Share having face value of Rs. 10/- aggregating to Rs. 19114955/- for the Financial Year ended on 31<sup>st</sup> March 2023. The proposed Dividend, subject to approval of Shareholders in the ensuing 16<sup>th</sup> Annual General Meeting of the Company, will be paid to shareholders within the period stipulated by the applicable Companies Act, 2013. The dividend would be payable to all Shareholders whose names appear in the Register of Members as on the Book Closure Date. The Register of Members and Share Transfer Books shall remain closed from 23<sup>rd</sup> September 2023, Saturday to 29<sup>th</sup> September, 2023, Friday (both days inclusive).

36 Veto Switchgears and Cables Ltd.



### AMOUNT TRANSFERRED TO INVESTOR EDUCATION AND PROTECTION FUND

Pursuant to applicable provisions of the Companies Act, 2013 read with the Investor Education and Protection Fund Authority (Accounting, Audit, Transfer and Refund) Rules, 2016 (Rules) as amended, all unpaid or unclaimed dividends are required to be transferred by the Company to the Investor Education and Protection Fund (IEPF) established by the Central Government, after completion of seven years from the date of transfer to Unpaid Dividend Account of the Company. Hence, during the Financial Year 2022-23 unpaid/unclaimed dividends of Rs. 81,739.50 relating to Interim Dividend for FY ended 2015-16 were transferred to the Investor Education and Protection Fund.

### **DETAILS OF NODAL OFFICER**

The Company has appointed Mr. Narain Das Gurnani, Whole Time Director cum CFO as the Nodal Officer and Mrs. Varsha Ranee Choudhary, Company Secretary Cum Compliance Officer as the Deputy Nodal Officer for the purpose of coordination with Investor Education and Protection Fund Authority.

### **RESERVES**

Your Directors do not propose to transfer any amount to the general reserve and entire amount of profit for the year forms part of the 'Retained Earnings' i.e. Rs. 2284.79 lakhs.

### SHARE CAPITAL STRUCTURE

The Authorised Capital of the company is Rs. 25,00,00,000/- (Rupees Twenty Five Crores Only) divided into 2,50,00,000 (Two Crore Fifty Lakhs) equity shares of Rs. 10/- each and Issued, Subscribed and Paid-up capital is Rs. 19,11,49,550/- (Rupees Nineteen Crore Eleven Lacs Forty Nine Thousand Five Hundred Fifty Only) divided into 1,91,14,955 (One Crore Ninety One Lacs Fourteen Thousand Nine Hundred Fifty Five) equity shares of Rs. 10/- each during the year.

There has been no change in the Authorized Share Capital, Issued, Paid up and Subscribed Capital of the company during the year.

### **CHANGE IN THE NATURE OF BUSINESS, IF ANY**

There is no change in the nature of business of the Company during the financial year ended 31<sup>st</sup> March, 2023.

## MATERIAL CHANGES & COMMITMENTS, IF ANY AFFECTING THE FINANCIAL POSITION OF THE COMPANY

**No material changes** and commitments affecting the financial position of the Company occurred between the end of the financial year of the Company to which financial year relates and the date of this Report.

With the help of our previous acquisition of Vankon Modular Private Limited, we enhanced our market share in various states such as **Rajasthan**, **Uttar Pradesh**, **Assam and West Bengal**. This not only helped us in capturing the market share but also added on to our dealers and their efficacy.



### PARTICULARS OF LOAN, GUARANTEE AND INVESTMENTS

The details of loans, guarantees and investments covered under the provisions of Section 186 of the Companies Act, 2013, as at 31st March, 2023, are given in the Note No. 4 & Note No. 5 of the Standalone Financial Statements of the Company. These loans and investments were made for the purpose of optimum returns.

## **DEPOSITS**

During the year under review, the Company has neither accepted nor renewed any deposits in terms of Chapter V of the Companies Act, 2013 and Rules framed thereunder.

The Company has not received any unsecured loan from its directors during the financial year 2022-23.

### BUSINESS OPERATIONS / STATE OF COMPANY'S AFFAIRS

VETO showed robustness in their financial results and achieved desired growth as planned, even with drastic changes in commodity prices it managed to attain optimum utilization of resources. With effective management it concurred all market challenges and achieved customer satisfaction.

Your Company continued with wide range of new product launches and innovations to fulfil needs and demands of customers, keeping it all budget friendly with high security of products. Intending to enhance mechanism behind material usage and its production. Along with that it is also planning to reengineer some of its creations to make it more customer adaptable and also improving product molding as well as bonding process.

It is trying its level best to cut down redundant costs and it is focused on mechanism working such as silver layer re- working and Bimetallic silver bonding, which in a way help in attaining cost efficiency as well as it will result into fruitful usage of resources.

The Company and individuals carry the same objective of not only improving, but empowering people's lives with our unique repertoire of products and services, backed by time tested technology and advanced Research & Development methods. With persistent focus on innovation, prompt capitalization of opportunities, building up credibility through strategic thinking, operational expertise, well planned investments and business integrity, we aim to continue our journey without any reduction in intensity or strength. The company envisages an organization that is truly global in every way i.e. technology, policies and possibilities and it can be seen with its world-wide tie-ups, collaborations and import-export relations. Your company has been developing as a distinctive brand of leadership well equipped to address critical challenges faced by industry and society. Our ambition is being recognized as one of the major competitors globally in the electrical accessories industry.

Veto Switchgears and Cables Limited is one of the most respectable cable manufacturers in India. Brand Veto is committed to quality, safety and service with no compromise. **The Company is an ISO 9001:2008 certified company, engaged in manufacturing and selling wires & cables along with other electrical accessories in India.** 



The brand VETO came into existence in 1967 and since then holds a major sector of electrical accessories in India. The company has built powerful and efficient team of marketing professionals, dealers and distributors. Result of which can be seen through its increasing sales. Production has reached its manifold several times since its inception. We aim at providing "**Best Quality at Competitive Prices**."

The product portfolio ranges from industrial cables, Multi stand cables, from General Switches to Modular Switches, Ceiling Fans, LED Bulbs and other Electrical Accessories such as Switch Socket, MCB, Bell and all other Electrical Accessories that are used for Household purposes and manufacturing of Wires and Cables. Cable range starts from 0.75 mm to 10 mm. The Company also manufactures LED Panel Lights, LED Flood Light, LED Street Light, Rope Lights, Slim Panel Light, LED Strip Light and has also received tremendous response from selling the same.

The products are supplied under the brand name "**VETO**" and "**VIMAL POWER**" through large network of dealers and distributors to its valuable customers in India as well as in Abroad.

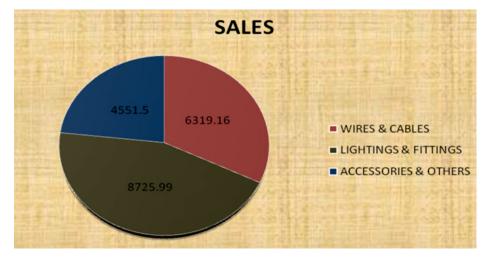
**VIMAL POWER** is a part of Veto group and continues to reinforce a successful international presence and enhance its enviable reputation for innovation. Measures taken for continuous research and development ensures in developing world beating range of cables for satisfying or surpassing the requirements of Indian Standards.

Its major distribution in India covers more than **20 states** including major sale in **Rajasthan**, **Uttar Pradesh**, **Gujarat**, **Haryana**, **Himachal Pradesh**, **Punjab**, **J&K**, **Uttarakhand**, **Assam**, **Karnataka**, **Kerala**, **Tamil Nadu**, **Andhra Pradesh**, **Madhya Pradesh**, **Telangana**, **Maharashtra**, **Mizoram**, **Meghalaya**, **Tripura**, **Manipur**, **Arunachal Pradesh** and **Nagaland**.





Developing its distribution with time and maintaining a good position in the market, it is trying level best to reach every possible destination in India and is willing to provide such services at economical rates. Throughout its distribution levels across India it has attained hike in sales, the data of the same is presented below:



For detailed analysis of the performance, including industry overview, changes, segment details refer to the Management's Discussion and Analysis Report provided under regulation 34(2) (e) of SEBI (Listing Obligations and Disclosure Requirements) Regulations, 2015 presented separately and forms part of this board report.

## <u>Raw Material</u>

Our Company's present and proposed consumption of Raw material is as under:

## (Qty. in Kg)

Product category	Existing (2022-23)	Proposed (2023-24)
Copper	5560	5671.2
PVC Resin	4720	4814.4
Aluminium	310	316.2

### **Infrastructure Facilities**

- Power: Presently 400 KVA of power supply is sanctioned by Uttarakhand Power Corporation Limited of which approximately 325 KVA have been utilized for our present business operations. Addition to this, the Company has installed a DG set of 250 KVA capacity to avoid any disruption in the power supply. Therefore, we envisage that our further requirement of power for our proposed modernization plans can easily be met from the present supplies.
- Fuel: Our Company mainly requires HSD for operating the DG sets. The present monthly consumption of HSD is about 1000 litres. The HSD is being supplied by retail outlets of IOC, HPCL and BPCL.



- Water: Water is an essential need and is basically required for drinking and other domestic purpose. Presently, about 7000 litres per day (after proposed modernization) is required at our Haridwar unit. Requirement of water is met from our own borewell. The water supply is regular and sufficient to meet entire requirements. There is no difficulty in obtaining water because of the presence of number of borewell and the water level in the area being high due to proximity to nearby canal and River Ganga.
- Manpower: Our Company has adequate manpower at all levels and does not envisage any difficulty in getting the requisite personnel for our business operations at existing locations. Details of manpower are as follow:

Category	Nos.
Top management	3
Managerial & Supervisory staff	10
Office staff	148
Skilled workers	43
Unskilled workers	127
Total	331

- Effluent Treatment and Disposal: Our Company does not generate any industrial effluents which is hazardous to the environment. The waste produced during the manufacturing operation is re-used and/ or recycled.
- Environmental Clearance: We have got all the necessary approvals from the local authorities to operate our business.
- Safety Standards: Quality and safety are the hallmarks of our diverse range of products, which are designed and manufactured to the very highest standards such as ISO 9001 and approved by the leading organizations nationally and internationally.
- Our Strategy: Company's goal is to enhance the competitiveness in the market by adopting several techniques such as continuous research and development, product engineering to ensure the best manufacturing process for our products. Research and development in electrical accessories and other allied products will better enable a competitive position in the market. Further enhancement of operations by improving the existing assets to yield better output. Installation of new assets to enhance and attract new markets is also in the horizon.

Particulars	Pre	Actual	
	FY 2022-23	FY 2023-24	FY 2022-23
Wires & Cables			
Installed Capacity	20.00 Lacs Bundles	20.00 Lacs Bundles	20.00 Lacs Bundles
Capacity Utilization (in %)	47.9%	48.00%	26.60%
Production	9.58 Lac Bundles 9.60 Lac Bundles		5.32 Lac Bundles
Electrical Accessories			
Installed Capacity	600 Lac pieces	600 Lac pieces	600 Lac pieces
Capacity Utilization (in %)	40%	40%	19.71%
Production	240 Lac pieces	240 Lac pieces	118.25 Lac pieces

## > Capacity and capacity utilization

NOTE: There is a slight fluctuation in projected targets and actual results due to inflationary range of copper.



## Insurance

Our Company has taken up a range of insurance policies including:

- **1**. Fire policies for our units, buildings and offices, raw materials, work-in-progress and finished goods as well as entire stock maintained at all our Depot's;
- **2**. Marine policy for transit of raw materials and finished products in India and Marine Export policy;
- 3. Accidental & Health insurance facility for field staff;
- 4. Gratuity policy.

These insurance policies are reviewed annually to ensure that the coverage is adequate. All the policies are in existence and the premiums have been paid thereon.

## > Internal Control System

- The Company has an adequate system of internal control commensurate with its size and nature of business. These systems provide a reasonable assurance in respect of providing financial and operational information, complying with applicable statutes, safeguarding of assets of the Company and ensuring compliance with corporate policies. The Audit Committee reviews adherence to internal control systems and internal audit reports periodically.
- Preparation and issuance of financial reports to the shareholders and in the market, including the Annual Report and consolidated financial statements, is reviewed by the Audit Committee. The Company's financial reporting process is controlled using documented accounting policies and reporting formats, supplemented by detailed instructions and guidance on reporting requirements. The Company's processes support the integrity and quality of data, including appropriate segregation of duties. The financial information of the parent entity and all its subsidiary entities which form the basis for the preparation of the consolidated financial statements are subject to scrutiny by Group level senior management. The Company's financial reports, financial guidance, Annual Report and consolidated financial statements are also reviewed by the Audit Committee of the Board prior of presenting to the Board of Directors for their consideration and approval.
- Detailed budgetary process includes identification of risks & opportunities which is ultimately approved at Board level.
- Board approved the capital expenditure and Audit Committee approved the treasury policies which clearly defines authorization limits and procedures.
- An internal audit function reviews key financial / business processes and has full & unrestricted access to the Audit Committee.
- A risk management programme is placed throughout the Company whereby Risk Management executive reviews and monitors the controls in place both financial and non-financial, to manage the risks facing the business.



### SUBSIDIARY, JOINT VENTURE AND ASSOCIATE COMPANIES

As on 31<sup>st</sup> March 2023, The Company had 4 (Four) Subsidiary Companies. One of the mentioned entity is registered outside India and three are registered in India:

S. No	Name of the Entity	Relationship
1.	Veto Electricals Private Limited	Wholly own Subsidiary
2.	Veto LED Lighting Private Limited	Wholly own Subsidiary
3.	Veto Overseas Private F.Z.E.	Wholly own Subsidiary
4.	Vankon Modular Private Limited	Subsidiary

The details with respect to Subsidiary Companies are provided in the **Annexure-I** to the Directors' Report of the Company.

A separate statement containing the salient features of financial statements of all the subsidiaries of your Company forms part of Annual Report in the prescribed **Form AOC-1** as **Annexure II** in compliance with Section 129(3) of the Companies Act, 2013 and the rules made there under. There has been no material change in the nature of the business of the subsidiary company.

In accordance with third proviso to Section 136(1) of the Companies Act, 2013, the Annual Report of your Company, containing inter alia the audited standalone and consolidated financial statements, has been placed on the website of the Company at **https://www.vetoswitchgears.com**. Further, audited financial statements together with related information of each of the subsidiary companies have also been placed on the website of the Company at **https://www.vetoswitchgears.com**.

In terms of Section 136 of the Companies Act, 2013 ('the Act'), financial statements of the subsidiary companies are not required to be sent to the members of the Company. The Company shall provide a copy of the annual accounts of its subsidiary companies to the members of the Company on their request. The annual accounts of its subsidiary companies will also be kept open for inspection at the registered office of the Company during business hours.

Pursuant to the requirements of Regulation 34(3) read with Schedule V of the SEBI (Listing Obligations and Disclosure Requirements), Regulations, 2015, the details of Loans/ Advances made to and investments made in the subsidiary have been furnished in Notes forming part of the Accounts.

### **Material Subsidiary:**

Vankon Modular Private Limited is a material subsidiary of the Company as per the thresholds laid down under the Listing Regulations. The Board of Directors of the Company has approved a Policy for determining material subsidiaries which is in line with the Listing Regulations as amended from time to time. The Policy has been uploaded on the Company's website at **https://www.vetoswitchgears.com**.

Further, the Company does not have any joint venture or associate companies during the year or at any time after the closure of the year and till the date of this report.



## DISCLOSURE RELATING TO REMUNERATION OF DIRECTORS, KEY MANAGERIAL PERSONNEL AND PARTICULARS OF EMPLOYEES

As Information has been laid down under Section 197 (12) of the Companies Act, 2013 read with Rule 5(1) of Companies (Appointment and Remuneration of Managerial Personnel) Rules, 2014

**1.** Ratio of the remuneration of each Director to the median remuneration of the employee of the Company for the Financial Year: -

S.NO.	NAME OF DIRECTOR	TITLE	RATIO TO MEDIAN REMUNERATION
1.	Mr. Akshay Kumar Gurnani	Managing Director / CEO	12.26
2.	Mr. Narain Das Gurnani	Whole Time Direc / CFO	tor 4.08
3.	Ms. Jyoti Gurnani	Woman Director	2.04

2. Percentage increase in remuneration of each Director, Chief Financial Officer, Chief Executive Officer, Company Secretary or Manager, if any, in the Financial Year

S.NO.	NAME OF PERSON	DESIGNATION	%INCREASE IN REMUNERATION
1.	Mr. Akshay Kumar Gurnani	MD & CEO	50%
2.	Mr. Narain Das Gurnani	WTD & CFO	Not Increased
3.	Mr. Jyoti Gurnani	Woman Director	Not Increased
4.	Mrs. Varsha Choudhary	CS	12%

### 3. Percentage increase in the median remuneration of employees in the Financial Year:

The median remuneration of employees of the company has been increased to 293543.05 by 2.19% resulting with increase in salary of CEO.

### 4. Number of permanent employees on the rolls of the Company

There are total 331 employees in the Company.

5. Average percentile increase already made in the salaries of employees other than the managerial personnel in the last financial year and its comparison with the percentile increase in the managerial remuneration and justification thereof and point out if there are any exceptional circumstances for increase in the managerial remuneration.



The average increase in the salaries of all employees for FY 2022-23 was 10.36%. The average increase in remuneration of managerial personnel was 0.16%. The criteria for remuneration evaluation for all employees is based on an appraisal process which is conducted on annual basis and the remuneration of managerial personnel is based as per Nomination & Remuneration policy. The increase in remuneration also dependents on the overall performance of the company, market benchmarks. The company reiterates that there were no exceptional circumstances which warranted an increase in managerial remuneration which was not justified by the overall performance of the company.

### 6. Affirmation:

The remuneration is as per the Nomination Remuneration and Evaluation Policy for the Directors, Key Managerial Personnel and Other Employees of the Company, formulated pursuant to the provisions of Section 178 of the Companies Act, 2013 and SEBI (Listing Obligations and Disclosure Requirements) Regulations, 2015.

None of the employee of the company is drawing more than Rs. 102 Lakhs per annum or Rs. 8.50 Lakhs per month for the part of the year, during the year under review. Therefore, particulars of the employees as required under Section 197 of Companies Act, 2013 read with rule 5(2) & rule 5(3) of Companies (Appointment and Remuneration of Managerial Personnel) Rules, 2014 are not applicable during the year under review.

Details of top Ten employees in terms of the remuneration and employees in receipt of remuneration as prescribed under rule 5(2) of the Companies (Appointment and Remuneration of Managerial Personnel) Rules, 2014, as amended, containing details prescribed under rule 5(3) of the said rules, will be made available to any member on request, as per provisions of Section 136(1) of the Act.

Pursuant to Section 197(14) of the Companies Act, 2013 neither the Managing Director nor Whole Time Director of the Company received any remuneration or commission from any of its subsidiaries.

### **CORPORATE GOVERNANCE REPORT**

Your Company has complied with the Corporate Governance requirements under Companies Act, 2013 and as stipulated under the provisions of the SEBI (Listing Obligations and Disclosure Requirements) Regulations, 2015. A detailed Report on Corporate Governance in **Annexure III** part of this Annual Report.

### **CORPORATE GOVERNANCE CERTIFICATE**

The Company is continuously submitting "Quarterly Compliance Report on Corporate Governance" as per SEBI (Listing Obligations and Disclosure Requirements) Regulations, 2015 with the Stock Exchanges.

The certificate from the Practicing Company secretary, **Mr. Govind Jaiswal, C.P. No.19954**, confirming compliance of requirements of Corporate Governance as stipulated under SEBI (Listing Obligations and Disclosure Requirements) Regulation, 2015 has been included in **Annexures VIII** of this report.

### **DETAILS OF DIRECTORS AND KEY MANAGERIAL PERSONNEL**

The composition of the Board of Directors of the Company is in accordance with the provisions of Section 149 of the Act and Regulation 17 of the Listing Regulations, with an appropriate combination of Executive, Non-Executive and Independent Directors.

In accordance with the provisions of Section 152 of the Companies Act, 2013 and the Company's Articles of Association, **Mr. Narain Das Gurnani, Whole Time Director, (DIN: 01970599)** retires by rotation at the forthcoming Annual General Meeting and being eligible offers himself for reappointment. The Board recommends their reappointment. However, his term is fixed and shall not break due to this retirement. Your Directors have recommended his appointment for approval of the shareholders, in the ensuing Annual General Meeting of your Company.

The Board of Directors, on recommendations of the Nomination and Remuneration Committee have proposed re-appointment **Dr. Kanwarjeet Singh (DIN: 07813714)** as Independent Director of the Company for a second term of 5 (five) consecutive years, as it was approved by the Members of the Company in the 15th Annual General Meeting.

Further, the Board praises the contribution given by **Mr. Govind Ram Thawani (DIN: 06367093)** for his tenure, as he concludes his second term of 5 (five) years and retires from the position of Independent Director in the 15th Annual General Meeting.

Furthermore, in the year 2022-23 **Mr. Sanjeev Kumar Dass (DIN: 09690317)** was appointed as Independent Director for the first term of 5 (five) consecutive years, as it was approved by the members in the 15th Annual General Meeting.

S. No.	Name of the Directors / KMP	Designation	Date of Appointment
1.	Mr. Akshay Kumar Gurnani	Executive Managing Director and CEO	27/08/2014
2.	Mr. Narain Das Gurnani	Whole-Time Director and CFO	24/05/2016
3.	Mrs. Jyoti Gurnani	Woman Director	27/08/2014
4.	Mr. Sanjeev Kumar Dass	Non-Executive Independent Director	01/09/2022
5.	Mr. Kanwarjeet Singh	Non-Executive Independent Director	06/05/2017
6.	Mr. Hari Krishan Motwani	Non-Executive Independent Director	28/09/2019
7.	Mrs. Varsha Ranee Choudhary	Company Secretary cum Compliance Officer	29/06/2020

The following have been Directors and Key Managerial Personnel during the year.



### **Disqualifications of Directors**

During the year declarations were received from the Directors of the Company pursuant to Section 164 of the Companies Act, 2013. Board appraised the same and found that none of the director is disqualified for holding office as director.

### NUMBER OF MEETINGS OF THE BOARD, IT'S COMMITTEES & AGM:

In total, Eight (8) Board Meetings were held during the year 2022-2023 and the gap between two consecutive meetings did not exceed 120 days as prescribed in the Companies Act, 2013 and the SEBI (Listing Obligations and Disclosure Requirements) Regulations, 2015. Following is the schedule of Board Meetings:

S. No.	Date of Board Meeting
1.	25 <sup>th</sup> April, 2022
2.	26 <sup>th</sup> May, 2022
3.	10 <sup>th</sup> August, 2022
4.	01 <sup>st</sup> September, 2022
5.	27 <sup>th</sup> September, 2022
6.	01 <sup>st</sup> October, 2022
7.	14 <sup>th</sup> November, 2022
8.	14 <sup>th</sup> February, 2023

#### **Detail of Board Meetings held**

### Separate Meeting of Independent Directors:

Pursuant to the requirements of Schedule IV to the Companies Act, 2013 and the SEBI (Listing Obligations and Disclosure Requirements) Regulations, 2015, **Separate Meeting of the Independent Directors** of the Company was also held on **14**<sup>th</sup> **February**, **2023**. The Meeting was conducted in an informal manner without the attendance of non-independent Directors and members of management.

The meeting shall:

- (a) review the performance of non-independent Directors and the Board as a whole;
- (b) review the performance of the Chairperson of the company, taking into account the views of executive Directors and non-executive Directors;
- (c) Assess the quality, quantity and timeliness of flow of information between the company management and the Board that is necessary for the Board to effectively and reasonably perform their duties.

Information on the Audit Committee, the Nomination and Remuneration Committee, the Stakeholders Relationship Committee and the Corporate Social Responsibility Committee and meetings of these Committees held during the year is given in the Corporate Governance Report.

Further, Annual General Meeting of the Company for the financial year 2021-22 was held on 28<sup>th</sup> September, 2022.

Toi

### FORMAL ANNUAL EVALUATION

The Companies Act, 2013 and SEBI (Listing Obligations and Disclosure Requirements) Regulations, 2015 ("SEBI LODR") contain provisions for the evaluation of the performance of:

- (i) The Board as a whole,
- (ii) The individual directors (including independent directors and Chairperson) and
- (iii) Various Committees of the Board.

The performance of the board was evaluated by the board after seeking inputs from all the directors on the basis of the criteria such as the board composition and structure, effectiveness of board processes, information and functioning, etc.

The performance of the committees was evaluated by the board after seeking inputs from the committee members on the basis of the criteria such as the composition of committees, effectiveness of committee meetings, etc. The board and the Nomination and Remuneration Committee reviewed the performance of the Individual Directors on the basis of the criteria such as the contribution of the Individual Director to the Board and Committee meetings like preparedness on the issues to be discussed, meaningful and constructive contribution and inputs in meetings, etc. In addition, the chairman was also evaluated on the key aspects of his role. The Directors were satisfied with the evaluation results, which reflected the overall engagement of the Individual Directors, the Board as a whole and its Committees with the Company.

The performance evaluation criteria for Independent Directors are determined by the Nomination and Remuneration Committee. An indicative list of factors that may be evaluated include participation and contribution by a Director, commitment, effective deployment of knowledge and expertise, effective management of relationship with stakeholders, integrity and maintenance of confidentiality and independence of behavior and judgments.

All the Relevant details have been provided in the **Corporate Governance Report**.

### **REMUNERATION POLICY**

In accordance with Section 178 and other applicable provisions if any, of the Companies Act, 2013 read with the Rules issued there under and the SEBI (Listing Obligations and Disclosure Requirements) Regulations, 2015, the Board of Directors formulated the Nomination and Remuneration Policy of your Company on the recommendations of the Nomination and Remuneration Committee. Pursuant to Section 134(3) of the Companies Act, 2013, the nomination and remuneration policy of the Company which lays down the criteria for determining qualifications, positive attributes and independence for appointment of Directors and policies of the Company relating to remuneration of Directors, KMP and other employees is available on the Company's website at **https://vetoswitchgears.com**.

## DECLARATION BY AN INDEPENDENT DIRECTOR(S) AND RE-APPOINTMENT, IF ANY

The Independent Directors have submitted the declaration of independence, as required under Section 149(7) of the Companies Act, 2013, stating that they meet the criteria of independence as provided in Section 149(6) of the Companies Act, 2013 and Regulation 16(1)(b) of SEBI (Listing Obligations and



Disclosure Requirements) Regulations, 2015 ('the Listing Regulations') as amended from time to time. The terms & conditions for the appointment of Independent Directors of the Company have been separately disclosed in the Corporate Governance Report.

In terms of Section 150 of the Companies Act, 2013 read with Rule 6 of the Companies (Appointment and Qualification of Directors) Rules, 2014, Independent Directors of the Company have confirmed that they have registered themselves with the databank maintained by The Indian Institute of Corporate Affairs, Manesar ("IICA"). The Independent Directors are also required to undertake online proficiency self-assessment test conducted by the IICA within a period of 2 (two) years from the date of inclusion of their names in the data bank, unless they meet the criteria specified for exemption.

Dr. Kanwar Jeet Singh, Independent Director of the Company is exempt from the requirement to undertake online proficiency self-assessment test.

Mr. Hari Krishan Motwani and Mr. Sanjeev Kumar Dass, Independent Directors of the Company had been cleared online proficiency self-assessment test.

## <u>Statement with regard to integrity, expertise and experience of the independent director</u> <u>appointed during the year.</u>

During the year under review, the Board has appointed / re-appointed Independent Director in the Company. However, in the opinion of the Board, all our Independent Directors possess requisite qualifications, experience, expertise and hold high standards of integrity for the purpose of Rule 8(5)(iiia) of the Companies (Accounts) Rules, 2014. List of key skills, expertise and core competencies of the Board, including the Independent Directors, is provided in Corporate Governance Report.

### **COMMITTEES OF BOARD**

The Company has various committees which have been constituted as a part of the good corporate governance practices and the same are in compliance with the requirements of the relevant provisions of applicable laws and statutes. Following are the four Committees of the Board namely:

- a) Audit Committee
- b) Nomination and Remuneration & Compensation Committee
- c) Corporate Social Responsibility (CSR) Committee
- d) Stakeholders' Relationship Committee

Detail of all the Committees along with their composition, charters duties, responsibilities, activities and meetings held during the year, have been provided in the "Report on Corporate Governance" as part of this Annual Report.



Name of Committee	Composition of Committee
Audit Committee	1. Mr. Sanjeev Kumar Dass - Chairman
	2. Mr. Hari Krishan Motwani
	3. Mr. Narain Das Gurnani
Nomination and Remuneration Committee	1. Mr. Sanjeev Kumar Dass - Chairman
	2. Dr. Kanwarjeet Singh
	3. Mr. Hari Krishan Motwani
Shareholders'/Investors' Grievance Committee	1. Mr. Sanjeev Kumar Dass - Chairman
	2. Mr. Narain Das Gurnani
	3. Mr. Hari Krishan Motwani
Corporate Social Responsibility Committee	1.Mr. Sanjeev Kumar Dass - Chairman
	2. Mr. Hari Krishan Motwani
	3. Mr. Narain Das Gurnani

**Note:** Changes in the composition of Director and the Committee: Mr. Govind Ram Thawani retired in 15th AGM due to his completion of Second tenure and Mr. Sanjeev Kumar Dass was appointed as an additional Non Executive Independent Director and his appointment for the first term confirmed in the 15th AGM.

The Committee comprises of majority of Independent Directors.

During the year under review, all the recommendations made by the Audit Committee were accepted by the Board.

## CORPORATE SOCIAL RESPONSIBILITY (CSR)

The constitution, composition, terms of reference, role, powers, rights, obligations of 'Corporate Social Responsibility Committee ['CSR Committee'] are in conformity with the provisions of Section 135 and all other applicable provisions of the Companies Act, 2013, read with the Companies (Corporate Social Responsibility Policy) Rules, 2014. Relevant details have been provided in the **Corporate Governance Report**.

During the year under review, the Company has spent Rs.30.69 lacs on Corporate Social Responsibility as per the CSR policy of the Company. Which is more than 2% of average net profit of last three immediately preceeding financial years. Detailed information report on the CSR initiatives taken during financial year 2022-23 is given in **ANNEXURE-IV**.

The Company has focused on social cause, Health, Education and other Humanitarian Causes implementation of its Corporate Social Responsibility as per Schedule VII of the Companies Act, 2013. The CSR Policy is available on the Company's website which is accessible through weblink. **https://vetoswitchgears.com** 



## ENVIRONMENT, HEALTH AND SAFETY

VETO is committed towards caring for people and the planet by integrating environmental and safety principles in all the aspects of its business from procurement to material usage, from manufacturing of sustainable products to creating awareness through marketing or through innovation / R&D for better products and processes. We constantly monitor and innovate our environmental and occupational health and safety performance through our internal risk management mechanism. At the compliance level, your Company confirms to all applicable regulatory Environmental Health & Safety (EHS) requirements wherever it operates.

Our Company is sensitive towards environmental and resource conservation and its manufacturing philosophies which ensure safety of the workers and surroundings. Being in a non-polluting category of business, it causes minimal impact on the environment but has a huge positive impact on the local community. Restrictions of Hazardous Substances (RoHS) compliance in all its products like CFLs, cables, PCBs, etc. ensures safety across the product life cycle. Our Company strongly believes and promotes energy conservation not only through its products but also within the premises. Energy conservation measures have been adopted at all the plants.

Our Company follows best practices for health and safety. Employees and workers are regularly trained by industry experts on issues of occupational and industrial health & safety, first-aid and environment management. Healthy lifestyle and well-being are also promoted as a culture at VETO. Our Company also provides life insurance cover, personal accident cover and robust medical & health policies to all field staff against any unfortunate incident. VETO strongly believes in maintaining a balanced work-life and therefore follows strict in-and-out work-timings. This has gone a long way in maintaining a healthy, happy and motivated workforce.

Our approach at workplaces was strategically formulated and implemented, considering the nature of working site, employee strength, floor density and other relevant attributes

### **RISK MANAGEMENT**

The Company has framed and implemented Risk Management Policy to identify the various business risks. This framework seeks to create transparency, minimize adverse impact on the business objectives and enhance the Company's competitive advantage. The risk management policy defines the risk management approach across the enterprise at various levels including documentation and reporting.

### DIRECTORS RESPONSIBILITY STATEMENT

Pursuant to Section 134(3) (c) of the Companies Act, 2013, the Directors to the best of their knowledge hereby state and confirms that:

(a) in the preparation of the annual accounts for the financial year ended 31<sup>st</sup> March 2023, the applicable accounting standards have been followed along with proper explanation relating to material departures;



- (b) the Directors had selected such accounting policies, being applied them consistently and make judgments & estimates that are reasonable and prudent so as to give a true and fair view of the state of affairs of the Company as at 31<sup>st</sup> March 2023 and profit of the Company for that period;
- **(c)** the Directors had taken proper and sufficient care for the maintenance of adequate accounting records in accordance with the provisions of the Companies Act, 2013 for safeguarding the assets of the Company and for preventing and detecting fraud and other irregularities;
- (d) the Directors had prepared the annual accounts on a going concern basis;
- **(e)** the Directors had laid down proper internal financial controls have been laid down which are adequate and are operating effectively; and
- (f) the Directors had devised Proper systems to ensure compliance with the provisions of all applicable laws and that such systems are adequate and operating effectively.

### **RELATED PARTY TRANSACTIONS**

In line with the requirements of the Companies Act, 2013 and the SEBI Listing Regulations, the Company has formulated a Policy on Related Party Transactions. During the year under review, the Policy has been amended to incorporate the regulatory amendments in the SEBI Listing Regulations. The updated Policy can be accessed on the Company's website at **www.vetoswitchgears.com** 

All transactions entered with Related Parties for the year under review were on arm's length basis and in the ordinary course of business and that the provisions of Section 188 of the Companies Act, 2013 and the Rules made thereunder are not attracted. Thus, disclosure in form **AOC-2** in terms of Section 134 of the Companies Act, 2013 is not required.

The Company has put in place a mechanism for certifying the Related Party Transactions, A Statements placed before the Audit Committee and the Board of Directors from an Independent Chartered Accountant.

All Related Party Transactions are placed before the Audit Committee and also to the Board for approval. Omnibus approval was obtained on yearly basis for transactions which are of repetitive nature. Transactions entered into pursuant to omnibus approval are audited and a statement giving details of all Related Party Transactions are placed before the Audit Committee and the Board for review and approval.

However, Details of related party transactions entered into by the Company, in terms of Ind AS -24 have been disclosed in the notes to the standalone/ consolidated financial statements forming part of this Report & Annual Accounts 2022-23.

### ANNUAL RETURN

A copy of the Extracts of the Annual Return of the Company as required under section 134(3)(a) of the Companies Act, 2013, in Form MGT-9, as they stood on the close of the financial year i.e. 31<sup>st</sup> March, 2023 is furnished in **Annexure V** and forms part of this Report.



Further, a copy of the Annual Return of the Company containing the particulars prescribed u/s 92 of the Companies Act, 2013, in Form MGT-7, as they stood on the close of the financial year i.e. 31<sup>st</sup> March, 2022 is uploaded on Company's website: **https://vetoswitchgears.com** 

## **AUDITORS**

### STATUTORY AUDITORS

The Board of Directors, as recommended by the Audit Committee and being subjected to shareholder's approval re-appointed CAS & Co formerly known as M/s. K. M. Tulsian & Associates (Firm Registration No. 111075W) for a second term of 5 (five) consecutive years at the 15th Annual General Meeting held on 28th September, 2022.

### **OBSERVATION**

The observations of Statutory Auditor in its reports on standalone and consolidated financials are self-explanatory and do not contain any qualification, reservation or adverse remark or disclaimer.

### **DETAILS**

There was no fraud in the Company, which was required to report by Statutory Auditors of the Company under sub-section (12) of Section 143 of Companies Act, 2013.

### **COST AUDITORS**

As per Section 148 of the Companies Act, 2013, the Company is required to have the audit of its cost records conducted by a Cost Accountant in practice.

M/s. Rajesh & Company, Cost Accountants (Firm Registration Number No. 000031) were appointed as the Cost Auditor of the Company for the year ending 31<sup>st</sup> March, 2023. The due date for filing the Cost Audit Report of the Company for the financial year ended 31<sup>st</sup> March, 2022 was filed in XBRL made by the Cost Auditor within due date.

Based on the recommendation of Audit Committee, the Board of Directors re-appointed M/s. Rajesh & Company, Cost Accountants (Firm Registration Number No. 000031) as Cost Auditor to audit the cost accounts of the Company for the Financial Year 2023-24, Cost Auditors have confirmed that their appointment is within the limits of Section 141(3)(g) of the Companies Act, 2013 and have also certified that they are free from any disqualifications specified under Section 141(3) and proviso to Section 148(3) read with Section 141(4) of the Companies Act, 2013.

As per the provisions of the Companies Act, 2013, the remuneration payable to the Cost Auditors are required to be placed before the members in a General Meeting for their ratification. Accordingly, a resolution seeking members' ratification for the remuneration payable to M/s. Rajesh & Company; Cost Auditors forms part of the AGM Notice.



## SECRETARIAL AUDITORS

Pursuant to the provisions of Section 204 of the Companies Act, 2013 and Companies (Appointment and Remuneration of Managerial Personnel) Rules, 2014, the Board appointed Mr. Govind Jaiswal & Co., Practicing Company Secretary, Jaipur to conduct Secretarial Audit for the Financial Year 2022-23.

The Secretarial Audit Report (MR-3) for the Financial Year ended 31st March 2023 is annexed herewith marked as **Annexure VI** to this Report. The Secretarial Audit Report does not contain any qualification, reservation or adverse remark.

Further, pursuant to the provisions of Section 204 of the Act, the Board of Directors on the recommendation of the Audit Committee had appointed Mr. Govind Jaiswal & Co., Practicing Company Secretary, Jaipur, as Secretarial Auditors of the Company for issuing the Secretarial Audit Report for the financial year 2023-24.

## SECRETARIAL AUDIT OF MATERIAL UNLISTED SUBSIDIARY COMPANY

Vankon Modular Private Limited, a material subsidiary of the Company undertakes Secretarial Audit under Section 204 of the Companies Act, 2013. The Secretarial Audit of Vankon Modular Private Limited for the Financial Year 2022-23 was carried out pursuant to Section 204 of the Companies Act, 2013 read with Regulation 24A of the SEBI (Listing Obligations and Disclosure Requirements) Regulations, 2015. The Secretarial Audit Report of Vankon Modular Private Limited submitted by Mr. Govind Jaiswal & Co., Practicing Company Secretary, Jaipur, does not contain any qualification, reservation or adverse remark or disclaimer. The Secretarial Audit Report given by the Secretarial Auditor of the Company is annexed as **Annexure VII** and forms an integral part of this Report.

### ANNUAL SECRETARIAL COMPLIANCE REPORT

The Company has undertaken an audit for the financial year 2022-23 for all applicable compliances as per SEBI Regulations and Circulars/ Guidelines issued there under. Pursuant to provision of Regulation 24A, the Annual Secretarial Compliance Report was obtained from Mr. Govind Jaiswal & Co., Practicing Company Secretary, Jaipur, Secretarial Auditors and submitted to the stock exchanges within 60 days of the end of the financial year.

## **INTERNAL AUDITORS**

Pursuant to the provisions of the Companies Act, 2013 read with corresponding Rules framed thereunder. The Board of Directors has appointed **Mr. Kunal Sanghi, Chartered Accountant** as Internal Auditor in place of Mr. Amit Tiwari w.e.f. 01<sup>st</sup> Sept, 2022 to conduct the internal audit of the various areas of operations and records of the Company. The periodic reports of the said internal auditors are regularly placed before the Audit Committee along with the comments of the management on the action taken to correct any observed deficiencies on the working of the various departments.



The Audit Committee reviews adequacy and effectiveness of the Company's internal control environment and monitors the implementation of audit recommendations including those relating to strengthening of the Company's risk management policies and systems.

### **CODE OF CONDUCT**

The Board has put in place a Code of Conduct for Directors and Senior Management of the Company in line with the provisions of the Act and the Listing Regulations. The Code is available on the website of the Company.

All Board members and senior management personnel have confirmed compliance with the Code has been included in **Annexures X** of this report. Declaration on adherence to the code of conduct is forming part of the Corporate Governance Report.

### **MD/CFO CERTIFICATION**

In terms of requirement of Regulation 17(8) read with Part B of Schedule II of Listing Regulations, Mr. Akshay Kumar Gurnani, Managing Director cum Chief Executive Officer and Mr. Narain Das Gurnani, Whole Time Director cum Chief Financial Officer of the Company have furnished certificate to the Board in the prescribed format certifying that the financial statements do not contain any materially untrue statement and these statements represent a true and fair view of the Company's affairs. The said certificate is annexed in **Annexures XI** of this Report. The said certificate had been reviewed by the Audit Committee and the same was taken on record by the Board at the Meeting held on 30th May 2023.

## DETAILS OF SIGNIFICANT AND MATERIAL ORDERS PASSED BY THE REGULATORS OR COURTS OR TRIBUNALS IMPACTING THE GOING CONCERN STATUS AND COMPANY'S OPERATIONS IN FUTURE

There were no significant material orders passed by the Regulators/Courts/Tribunals which would impact the going concern status of the Company and its future operations.

## DETAILS WITH RESPECT TO ADEQUACY OF INTERNAL FINANCIAL CONTROLS WITH REFERENCE TO THE FINANCIAL STATEMENTS

Your Company's internal control system is commensurate with its scale of operations designed to effectively control the operations. The internal control systems are designed to ensure that the financial and other records are reliable for the preparation of financial statements. Independent Internal Auditor conduct audit covering a wide range of operational matters and ensure compliance with specified standards. Planned periodic reviews are carried out by Internal Auditor. The findings of Internal Audit are reviewed by the top management and by the Audit Committee of the Board of Directors. The Audit Committee reviews the adequacy and effectiveness of internal control systems and suggests ways of further strengthening them, from time to time. Report of statutory auditors for internal financial control system is part of Audit Report.



The Company has robust internal financial controls systems, which is in line with requirement of the Companies Act, 2013, which is intended to increase transparency & accountability in an organization's process of designing and implementing a system of internal control. This provides the Directors with reasonable assurance regarding the adequacy and operating effectiveness of controls with regards to reporting, operational and compliance risks. The Company has devised appropriate systems and framework including proper delegation of authority, policies and procedures, effective IT systems aligned to business requirements, risk based internal audits and, risk management framework.

### **REPORT UNDER THE PREVENTION OF SEXUAL HARASSMENT ACT**

In accordance with the requirements of the Sexual Harassment of Women at Workplace (Prevention, Prohibition & Redressal) Act, 2013 ("POSH Act") and Rules made thereunder, the Company has in place a policy which mandates no tolerance against any conduct amounting to sexual harassment of women at workplace and ensures that workplaces remain free from sexual harassment and provides a safe and secure environment for women.

As a good corporate citizen, Veto is committed to a gender friendly workplace. It seeks to enhance equal opportunities for men and women, prevents/stops/redresses sexual harassment at the workplace and institute good employment practices. Veto has established suitable processes and mechanisms to ensure and address issues on sexual harassment, if any, maintaining an open door for repartees. Veto encourages employees to report any harassment concern and is responsive to complaints about harassment or any other unwelcome and offensive conduct. An Internal Complaint Committee has been constituted to enquire into the complaints and recommend appropriate action, wherever required. Veto demands, demonstrates and promotes professional behavior and respectful treatment of all employees.

The summary of complaints received and disposed-off during the Financial Year 2022-23 were as under:

Number of complaints received: **NIL** Number of complaints disposed off: **Not Applicable** 

## **CREDIT RATING**

Your Company has been ascribed **long-term rating of BBB+ (ICRA triple B plus)** for the tenure of long term facilities, which includes facilities of more than a year. Along with that your company has been allotted **Short-term rating ICRA A2 (A Two) by ICRA** Limited for the tenure of short term facilities, which includes facilities relating and limited to a year. Further the outlook of long term rating is **"Stable"**.

## COMPLIANCE WITH SECRETARIAL STANDARDS

The Company is in compliance with the applicable Secretarial Standards issued by the Institute of Company Secretaries of India and approved by the Central Government under Section 118(10) of the Act.

56 Veto Switchgears and Cables Ltd.



### **DEPOSITORY SYSTEM**

Our Company's Equity Shares are in dematerialized form through The National Securities Depository Limited (NSDL) and The Central Depository Services (India) Limited (CDSL). The Company has already set the requisite facilities for dematerialization of its Equity Shares in accordance with the provisions of Depository Act, 1996 with National Securities Depository Limited and Central Depository Services (India) Limited. The Company had entered into agreements with both the Depositories. Accordingly, Post IPO, shares of the Company are held in demat form.

### LISTING OF SHARES

The shares of the Company are listed on recognized Stock Exchanges i.e. at BSE Limited & at National Stock Exchange of India Limited and the listing fee for the year 2022-23 has been duly paid.

## <u>CONSERVATION OF ENERGY, TECHNOLOGY ABSORBTION AND FOREIGN EARNINGS &</u> <u>OUTGO</u>

Particulars in consonance with conservation of energy, technology absorption, foreign exchange earnings and outgo as required under Section 134(3)(m) of the Companies Act, 2013 read with Rule 8(3) of the companies (Accounts) Rules, 2014:

## (A) <u>CONSERVATION OF ENERGY</u>

The Company contributes to environmental protection by abiding sustainable business practices, it supports optimum utilisation of resources resulting to overall environmental and sustainable growth. The Company supports eco- friendly environment via optimum consumption of natural resources and restricts itself from over utilising and exploitation of the same.

### (i) The steps taken or impact on conservation of energy

- Replacement of conventional light fittings with LED light fixtures
- Usage of "Servo Machine" for plastic moulding instead of non-servo machines to save power by 15%.
- Use of "UV process" instead of lamination for packaging, a chemical treatment of paper which is biodegradable and 100% recyclable.
- Redesign of pay off fixtures in cables division to reduce energy consumption by 40%.
- Optimisation of products and processes to minimise waste generation and address environmental and safety concern.
- Use of power saving lamps for assembly areas
- Optimum utilisation of available resources and eliminating ideal running of machines.
- Implementing best practices across all plants by using energy efficient equipment.



## (ii) The steps taken by the Company for utilising alternate sources of energy

• Installation of Solar panel of 15 Kw having capacity to operate 150 tube lights and 40 heavy motor fans.

## (iii) The capital investment on energy conservation equipment

• Investment of Rs. 15 lacs on solar panel.

## **(B) TECHNOLOGY ABSORBTION**

The Company is constantly upgrading the technology used in production process to foster the growth of technical environment. It tends to acquire technical know-how from time to time for managing its position in the market and also to deal with the competitive world. This has enabled the Company to keep abreast with the latest developments in product technology, manufacturing process and methods, quality assurance and improvement, marketing, management systems

## (i) The efforts made towards technology absorption:

- Launched new product range VYOMA for modular switches.
- Creating breakthrough technologies for new businesses.
- Launched new variant of OCEAN having double ball bearing motor.
- The company is focused on nurturing an innovative culture.
- Design and development of energy efficient induction motor for ceiling fans.

## (ii) The benefits derived like product improvement, cost reduction, product development or import substitution

- To attain market leadership and competitive advantage, the company went through various upgradations and improvements.
- Improvement in production chain.
- Development of in house domain expertise to support product development.
- Innovating products to deal with ever changing needs and environment.
- Customizing products with need of the hour and with view of customer satisfaction.
- A variety range of products with unique colour combinations suitable to consumer needs.
- Quality improvement and increased productivity.

# (iii) In case of imported technology (imported during the last three years reckoned from the beginning of the financial year

The company imported indispensable resources as they were available at reasonable prices as compared to the native country. Such resources have been utilised to their full efficiency and it has given a good impact on the product as well.

## (C) FOREIGN EXCHANGE EARNINGS AND OUTGO

The company imports some technology for production of final goods, such import is necessary for the creation of final product (the output). It manages such imports as it is more feasible for the company keeping in mind the financial resources.



(Amount in Rs.)

	(Aniount in Ks.)
PARTICULARS	AMOUNT
Foreign exchange earnings in terms of actual inflow	1,40,11,208/-
Foreign exchange outgo in terms of actual outflow	1,93,36,523/-

### **Management Discussion and Analysis**

As per the terms of Regulation 34(2)(e) of the Listing Regulations, the Management Discussion and Analysis Report forms part of this Annual Report.

The Company tends to grow its environment in several aspects such as financial, human resource level, capital resource, technological, controlling and etc. keeping in mind its competitors and others threats in the market.

### (a) **Industry structure and developments**

The Russia-Ukraine war disrupted the chances of global economic recovery from the COVID-19 pandemic, at least in the short term. The war between these two countries has led to economic sanctions on multiple countries, a surge in commodity prices, and supply chain disruptions, causing inflation across goods and services and affecting many markets across the globe. The electrical and electronics market is expected to grow to \$4986.91 billion in 2027 at a CAGR of 7.5%. The renewable generation sector is a promoting and advancing alternative for green power generation. The main challenge with these resources is their uncertain power output, which can be compensated with storage systems and strong uncertainty management decision-making tools.

The escalating rate of global power consumption generates huge carbon emissions. Thankfully, electrical energy pollution is on the decrease in 2023 thanks to the widespread adoption of new, greener lighting solutions with lower energy profiles and higher illumination quality. People today want their lights to be part of a super convenient and personally expressive domestic experience, and manufacturers are stepping up to the challenge. LED lighting in residential settings will continue to grow in popularity due to their several advantages. These include using up to 75% less energy while boasting a life expectancy that is 25 times longer than incandescent lights. (Source: https://yourpowerpro.com)

The Government of India have also taken efficient measures for the growth of industry such as the "**Go Green**" **program the new 'jeevan mantra': Make in India 2.0** seeking to protect the domestic manufacturers and pushing them up the value chain.

### **Company Overview**

Veto Switchgears and Cables Limited is a diversified manufacturer of wires & cables, electrical accessories, industrial cables, fans, CFL lamps, pumps, modular switches, LED lights, immersion



heater, MCB and distribution board, keeping in view the market demands and customer needs it tends to give satisfactory products to its customers. Having a diversified vision in every aspect of electrical manufacturing it believes in innovation and manages with dynamic changes in the market. Along with that Veto is India's first company to produce ISI mark electrical accessories

The company has a strong team of highly qualified professionals who strive to innovate the best products with the use of advanced high tech machinery. A strong distribution network of 2500 dealers across the country to provide our quality products to our valued customers. The company is manufacturing all types of housing wires under the brand name **VIMAL POWER** which is a renowned brand in the western region of India. Company strives to set new benchmarks in providing high quality products at competitive rates.

## (b) **Opportunities and threats**

## > **Opportunities**:

- **Dynamical:** The company has made immense efforts to sustain in the ever changing dynamic market, having unique style, variants and being satisfactory to consumer needs, it has evolved in maintaining such position.
- **Adaptable:** The nature being unstable and having variations according to demands and needs of the hour, the company is adaptable to frequent changes and balancing its position for adapting changes entering in the market. It also focuses on getting informed prior to its competitors so that it can take advantage of the same.
- **Prosperity and living standards:** Consumer preferences keeps on changing with respect to their income and it encourages consumers to shift their preferences to high quality appliances, modern solutions matching with their living standards.
- **Power saving products:** Consumers have known the importance of environment and they are also concern about it, they prefer products which are energy efficient so that it can help in saving environment as well as bills.

## > Threats:

- **Competitive intensity:** For having a competition balance the industry is growing well, with this, new players come to the market which leads to greater competitive intensity.
- **Inflation rate:** High inflation rate results in slowdown of the economy which triggers a challenge to the business.
- **Demand:** In this ever changing and developing environment, demand for the products keeps on changing affecting the production cycle of the product.

## (c) <u>Segment-wise Performance</u>

Veto brand is established in electrical industry since 1967 by delivering wide range of Wires & Cables, Electrical Accessories, Industrial Cables, Fans, etc. With each opportunity we intend to make best out of it, having view of customer satisfaction we encourage our team for betterment of the industry as a whole. Our segments are: -



### WIRES AND CABLES

The global wires and cables market is projected to grow from \$200.23 billion in 2022 to \$294.73 billion in 2029, at a CAGR of 5.7% in forecast period. Increasing investments in transmission and distribution of electric power and growth in demand from data centres and the telecom industry will drive the wires and cables market growth during the projected period. High cash inflow in smart grid projects and up-grading power transmission systems are also expected to boost the demand for wire and cables. **(Source: www.fortunebusinessinsights.com)** 

Construction cables and wire sector anticipated to see steep growth in demands in coming days owing to huge government's spending in infrastructure, smart cities, and real estate boom. The growing trend of upgrading and replacing existing electric infrastructure has created a positive growth scenario for the wire and cable market. Increasing electricity demand due to population increase and fast industrialisation would propel market growth.

## Company's wires and cables division registered revenues of Rs. 6319.16 Lakhs during FY 2022-23 as compared to revenues of Rs. 6779.70 Lakhs in FY 2021-22.

### <u>ACCESSORIES & OTHERS</u>

The global switchgear market size is projected to reach \$170.40 billion by 2027, exhibiting a CAGR of 6.6% during forecast period. The rapidly growing electrification need in remote areas coupled with the increasing electricity generation has positively affected the growth of various electrical equipment. The increasing targets by regional government for delivering electricity in rural areas and rising investments in this industry are the key switchgear market trends that are projected to cater the market growth. **(Source: www.fortunebusinessinsights.com)** 

Electrical switchgear is a combination of electrical components designed to regulate, control, and protect the electricity generation, transmission, and distribution equipment. The global electrical switchgear market is anticipated to grow in the coming years owing to the rise in demand for medium and high voltage electrical switchgear. Also, the increasing demand for transformers is expected to fuel the growth of this market segment, as revenue in the electrical switchgear market is directly proportional to demand transformers.

Distribution of electricity in the real estate, construction, and industrial infrastructure sector requires several electrical components. Therefore, the growth in these sectors is expected increase the safety measures in electrical transmissions, fueling the demand for electrical switchgear. The high demand for integrating renewable energy sources in the power and energy sector will continue to drive the demand for electrical switchgear to ensure safety and protection of electricity transmission and distribution networks. (Source: www.infinitiresearch.com)



Company's accessories & others division registered revenue of Rs. 4551.50 Lakhs during FY 2022-23 as compared to revenues of Rs. 3948.48 Lakhs in FY 2021-22.

## LIGHTINGS AND FITTINGS

The global lighting size is projected to reach USD 163.72 billion by 2027, exhibiting a CAGR of 4.3% during forecast period. Light play an important role in every sector. The applications of light in activities such as interior designing, photography and other uses are rising with the increase in population and fascinating demands of such population. Numerous scientists have indicated the usage of LEDs in growing plants through practical evidence. Demand for LED plays an important role in plant growth and development, as its converts electricity into light by using the properties of metal, thereby delivering white light.

Government in several countries across the world are focusing on implementing regulations on energy efficient products. In our country Government is focused on developing new houses for homeless people, which in turn is driving the lighting market growth in the region. Furthermore, over the past few decades, the industry has witnessed the integration of concepts such as artificial intelligence and the Internet of things (IoT). The use of these concepts has allowed light manufacturing companies to develop innovative products. (Source: **www.fortunebusinessinsights.com**)

Veto is well placed in the smart lighting, LED, fan, CFL and other fancy lighting segment with a strong product profile, well-entrenched trade network along with supportive consultants and contractors. It is more inclined towards producing and selling lights at minimum rates, so that people can afford and use it for a long duration of time.

## Company's lightings and fittings division registered revenues of Rs. 8752.16 Lakhs during FY 2022-23 as compared to revenues of Rs. 6637.65 Lakhs in FY 2021-22.

## (d) <u>Outlook</u>

The company has a diversified product portfolio and well maintained distribution network. The management of the company is quite experienced and understanding, coping with all the changes in the industry. Teamwork is a core of the company as work is done with less time yet efficiently. The rapid pace of innovations in the field is stimulating consistent demand for newer and faster equipment. Technological development is a key to attracting both consumers and business users for either replacing or upgrading the older products with advanced version. The level of competitive intensity has increased significantly in recent times. However, the strength of the Company's product portfolio, its distribution network and its brands will enable it to successfully deal with competitive pressures. The company intends to provide maximum satisfaction to its customers, employees and the environment. It plans to grow its sectors with innovative ideas relating to consumer preferences, keeping in mind substantial and biodegradable products having a motive of optimum utilization of resources.

62 Veto Switchgears and Cables Ltd.



### (e) **Risks and concerns**

- **1.** Common risks such as accidents in the workplace, fires, etc.
- 2. Natural disasters such as earthquake, tornadoes, etc.
- **3.** Uncertainties in financial market
- 4. Credit risk
- **5.** Interest rate risk
- 6. Security and storage of data and records
- **7.** Disruption in supply chain
- **8.** Financial instruments affected by market risk including loans, borrowings, trade payables and deposits.

The Company has a risk identification and management framework appropriate to it and to the business environment under which it operates. Risks are being identified at regular intervals by the Board.

The Company has a Risk Management Policy, which provides an overall framework of Risk Management in the Company. The Board of Directors are responsible for the assessment, formulation and implementation of guidelines, managing key risks, risk minimization procedures and periodicals review.

## (f) Internal control systems and their adequacy

The company has adequate systems of internal control commensurate with its size and the nature of its operations. These have been designed according to the requirements of the Companies Act, 2013 and the globally accepted framework issued by the Committee of Sponsoring Organizations (COSO) of the Treadway Commission, to provide reasonable assurance with regard to recording and providing reliable financial and operational information, safeguarding assets from unauthorized use or losses, executing transactions with proper authorization and ensuring compliance with corporate policies. The company has a well-defined manual for delegation of authority, approving revenue and expenditure. The company uses an updated system to record data for accounting, consolidation and management information, connecting to different locations for the exchange of information. The Audit Committee of the board periodically reviews Internal Audit reports, progress in implementation of Committee's recommendations and the adequacy of internal control systems.

## Vigil Mechanism and Whistle Blower Policy

The Policy provides a framework to promote responsible and secure reporting of undesirable activities ("whistle blowing"). Through this Policy, the Company seeks to provide a mechanism to the whistleblower to disclose any misconduct, malpractice, unethical and improper practice taking place in the Company for appropriate action and reporting, without fear of any kind of discrimination, harassment, victimisation or any other unfair treatment or employment practice being adopted against the whistleblower.

The Audit committee of the company oversees vigil mechanism process of the company pursuant to the provisions of the Act. Employees may also report to the chairman of the Audit committee. A report on the functioning of the mechanism, including the complaints received and actions taken, is presented to the Audit committee on a quarterly basis.

## No complaints were received during the financial year 2022-23.

## (g) <u>Financial Performance with respect to operational performance</u>

This has been mentioned in Director's Report.

### (h) <u>Human Resources / Industrial Relations</u>

Veto encourages a culture of trust and mutual respect, it strongly believes that its employees are the key pillar of your Company's success in the market. The talent pool of the company has steadily evolved with changing times with fresh talent being infused to meet demanding situations. Apart from continued investment in skill and leadership development of its people, the Company has also focused on employee engagement initiatives and drives aimed at increasing the culture of innovation and collaboration across all division of the workforce. Your Company's people strategy is aligned with its overall vision to be the pioneer in shaping the future of sustainable energy and your Company is committed to nurturing a cordial and diversified work environment in a growing market.

We humbly acknowledge the contribution with competitive compensation and benefits that appropriately reward performance. Inspired by the commitment to quality and core values of honesty and transparency, the directors and employees look forward to the future with confidence and stand committed for creating a brighter future for all our stakeholders.

### The company have strength of 331 employees as on 31<sup>st</sup> March, 2023.

Ratio	FY 2022-23	FY 2021-22	Change	Remarks
Current Ratio (times)	4.58	2.98	53.56	Due to decrease in current borrowings.
Debt- Equity Ratio (times)	0.13	0.20	-33.69	Due to decrease in current borrowings.
Debt Service Coverage Ratio	6.49	7.54	-14.01	Variance not more than 25%

### **KEY FINANCIAL RATIOS:**



Return on Equity (ROE)	11.42%	12.62%	-1.20%	Variance not more than 25%
Inventory turnover ratio	2.11	1.82	28.71%	Due to decrease in average inventory
Trade Receivables Turnover Ratio	2.41	2.55	-5.21	Variance not more than 25%
Trade Payable Turnover Ratio	8.53	12.35	-30.93	Due to increase in Trade Payables
Net Capital Turnover Ratio	1.51	1.71	-11.61	Variance not more than 25%
Net Profit Ratio	11.65%	13.03%	-1.37%	Variance not more than 25%
Return on Capital Employed (ROCE)	14.67%	15%	-0.33%	Variance not more than 25%
Return on Investment (ROI)	21.04%	18.55%	2.49%	Variance not more than 25%

### **COMPETITION**

The market comprises of international and regional / local vendors who faces intense competition from the unorganized vendors. The regional and unorganized players in the market offer products at a comparative price which induces the well-established international electric wire and cable manufacturers to focus on differentiating their products to sustain their market shares. In addition to innovative product offerings, cable and wire manufacturers have also entered into various business strategies such as mergers and acquisitions to acquire new technologies and have expanded their customer reach.

The leading vendors in the market are -

- Finolex Cables
- Havells India
- KEI Industries
- Polycab Wires

The other prominent vendors in the markets are Cable Corporation of India, Apar Industries Limited, Cords Cable Industries, KEC International, LS Cable India, Shilpi Cable Technologies, Universal Cable, and V-Guard Industries, Orient Electric Ltd, Crompton Greaves Consumer Electrical Ltd, ABB India Ltd, and Siemens Ltd.



Your company has strong and efficient team of marketing professionals, dealers and distributors and is very well prepared to face the competition and to cater the consumer needs by enhancing its own brand in the industry.

## **MARKETING SETUP**

Veto holds a major part of market share of electrical accessories in India. The company has a strong and efficient team of marketing professionals, dealers and distributors. Our Promoters carry and share their vast experiences in the marketing segment of wires and cables, electrical accessories & other allied products. They have been indulging into manufacturing and marketing segments for Veto Brand products for the past over 55 years. Veto holds a recognized reputation among its dealer network consisting of more than 3000 in numbers. The selling price of the components to be manufactured is decided on the basis of design complexities, material used, process gone through, quantity, period of supply, etc.

Your Company had major earnings from the state of **Rajasthan and Karnataka** and now **Madhya Pradesh and Uttar Pradesh** also forms the part of the major earnings due to our continuous focus on widening and covering more and more states of India. Almost 15 states have become a major part of our distribution network, including **Gujarat, NCR, Haryana, Punjab, Himachal Pradesh, J&K, Uttarakhand, Assam, Andhra Pradesh, Telangana, Kerala, Maharashtra and Tamilnadu**. The company has broadened its network and distribution channels. Our products are marketed in both domestic and international markets. We have also entered into International Market by distributing our dynamic varieties of electrical products in cities of UAE and got a major success over there. The company and its Board is continuously putting efforts toward making Veto a globally established brand.

### **STRENGTH & WEAKNESS**

### ➢ <u>Strength</u>

- Established brand in North West India, South and central
- Experienced management team
- Organized and comprehensive product offering
- Established reputation for quality products
- Driving growth through innovation and marketing
- Our relationship with customers
- Our relationship with more than 3000 dealers
- Dedicated team of technical manpower
- Union Budget allocated high expenditure in IFRA Sector
- "Pradhan Mantri Awas Yojana" in Remote Area

## ➢ WEAKNESS

- Players in regional market.
- Any avoidance of rules of Government caused under unavoidable circumstances may have an adverse impact on the project.
- Dependency on suppliers of raw materials.

66 Veto Switchgears and Cables Ltd.



### **DISCLAIMER CLAUSE**

Statements in Management Discussion and Analysis describing the Company's objectives, projections, estimates, expectations or predictions are forward looking statements within the meaning of applicable securities laws and regulations. Actual results could differ materially from those either expressed or implied. Important factors that could make a difference to the Company's operation include among others, economic conditions affecting demand /supply and price conditions, variation in prices of raw materials, changes in Government regulations, tax regimes, economic developments and other incidental factors.

### **OTHER DISCLOSURES**

Your Directors state that no disclosure or reporting is required in respect of the following items as there were no transactions/events on these items during the year under review: -

- As on 31<sup>st</sup> March 2023, none of the Directors of the company hold instruments convertible into equity shares of the Company.
- Company has not granted any stock option or issue sweat equity shares during the year.
- The Business Responsibility Reporting as required by Regulation 34(2) of the SEBI (Listing Obligations & Disclosure Requirements) Regulations, 2015, is not applicable to your Company for the financial year ending March 31<sup>st</sup>, 2023.
- No application was made or any proceeding is pending under the Insolvency and Bankruptcy Code, 2016 during the year in respect of your Company.
- There was no one-time settlement of loan obtained from the Banks or Financial Institutions.

### **ACKNOWLEDGEMENT**

We thank our customers, vendors, investors and bankers for their intense support throughout the year. We place on record our appreciation of the contribution made by our employees at all levels. We thank the Government of India, particularly the Ministry of Commerce, Ministry of Finance, Ministry of Corporate Affairs, the Custom and Excise Departments, Income Tax Department, the Reserve Bank of India, the State Government(s) and other government agencies for their support, and look forward to their continued support in the future.

Date: 04/09/2023 Place: Jaipur

For and on behalf of the Board of Directors

Akshay Kumar Gurnani Managing Director & CEO DIN: 06888193 Narain Das Gurnani Whole-Time Director & CFO DIN: 01970599

Annual Report 2022-23 67



### Annexure I

## Subsidiary Companies Brief

## **1. VETO ELECTRICALS PRIVATE LIMITED**

Veto Electricals Private Limited ("VEPL") having CIN U31300RJ2008PTC026189 was incorporated on March 24<sup>th</sup>, 2008 vide Certificate of Incorporation issued by the Registrar of Companies, Rajasthan, at Jaipur.

On November 22<sup>nd</sup> 2014 Veto Electricals Private Limited became the Wholly Owned Subsidiary Company of the Company.

On May 29<sup>th</sup>, 2017 Veto Electricals Private Limited inaugurated its manufacturing plant (100% Export Unit) at Mahindra SEZ, Jaipur and started its commercial Production on July 1<sup>st</sup> 2017.

The main object of VEPL is to carry in India or elsewhere all any of the business of general merchants, manufacturers, buyers, seller, importers, exporters, traders, procurers, retailers, distributors, franchises and collaborators in all kinds and every description of wires, cables, electrical fans and accessories, PVC wires, copper conductors, aluminum conductors or other conductors made of any of the substance, electrical lamps including vacuum and gas filled lamps, general lighting lamps, luminaries and accessories etc. and other appliances, cables, wire lines and all types of machinery, plant or apparatus and things required for or capable of being used in connection with the manufacture of the above and business related commercial activities and services, merchandise, electrical and electronic goods at outright commission basis or through departmental stores, super markets, chain stores of electrical and electronic items.

## **Registered Office**

The registered office of the Company is located at 4th Floor, Plot No. 10, Days Hotel, Airport Plaza Scheme, Behind Hotel Radisson Blu, Durgapura, Tonk Road, Jaipur – 302018 (RJ) India.

## **Capital Structure and Shareholding Pattern**

The authorized share capital of VEPL is Rs. 9,00,00,000/- divided into 90,00,000 equity shares of Rs. 10/- each. The issued, subscribed and paid- up share capital is Rs. 9,00,00,000/- divided into 90,00,000 equity shares of Rs. 10/- each.

The shareholding of Veto Switchgears And Cables Limited is of 100%.

## **Board Composition**

- Mr. Akshay Kumar Gurnani
- Mr. Govind Ram Thawani
- Mr. Jitendra Kumar

## 2. VETO OVERSEAS PRIVATE F.Z.E (FOREIGN SUBSIDIARY)

Veto overseas Private F.Z.E, in Ajman (U.A.E.) was incorporated on 11<sup>th</sup> Oct 2015 by the consent of the Board of Directors of our company vide resolution passed on August 31<sup>st</sup> 2015. It is Wholly Owned Subsidiary Company of Veto Switchgears and Cables Limited.

68 Veto Switchgears and Cables Ltd.

## Address:

SM-Office-C1-520B Ajman Free Zone, Ajman (UAE)

## **Capital Structure and Shareholding Pattern**

Current Capital 64,75,000 AED and minimum paid up capital of 64,75,000 AED. It has earned revenue of 65,82,103 AED for the year ended 31<sup>st</sup> March 2022. The Company has declared profit of 32,861 AED.

## Management

Mr. Ashish Goklani currently holds the position of the Manager of Veto Overseas Private F.Z.E. He is authorised by the Board to do all other necessary things relating to Local Authorities, Government or Semi Government Department Ministries, Free Zone Authority, all companies establishment or other business and sign on necessary documents . He is further authorised to open bank accounts, borrow monies for and on behalf of the company and avail financing facilities from Banks and Financial Institutions and to pledge/hypothecate/mortgage any asset of the company and can also give third party guarantee on the behalf of Veto Overseas Private F.Z.E.

## **3. VETO LED LIGHTINGS PRIVATE LIMITED**

Veto LED Lightings Private Limited ("VLLPL") having CIN U31100MH2019PTC332744 was incorporated on November 8<sup>th</sup>, 2019 vide Certificate of Incorporation issued by the Registrar of Companies, Maharashtra, at Mumbai. It is Wholly Owned Subsidiary Company of Veto Switchgears and Cables Limited.

The main object of the Company is to carry in India or elsewhere all any of the business as manufacturers, importers, exporters, retailers, assemblers, distributors, stockiest, traders, dealers, wholesalers, brokers, manufacturer's representatives, selling agents, purchasing agents, commission agents, dealers in electrical fittings and accessories, PVC wires, cables of all types and kinds, copper in all forms, PVC resin, DOP, plasticizers, chemicals, PVC compounds, Fillers, CP, copper conductors, Aluminum conductors or other conductors made of any matter of substance, electrical lamps including vacuum and gas filled lamps, general lighting lamps, Luminaries and accessories, MCB, CFL, Fans, Fittings etc and other appliances, cables, wires lines and all types of machinery, plant or apparatus and things required for or capable of being used in connection with the manufacture of the above.

## **Registered Office**

The registered office of the Company is located at 506, 5<sup>th</sup> Floor, Plot No. B-9, Landmark Building, New Link Road, Andheri (West) Mumbai-400058 (Maharashtra) India.

## **Corporate office**

The Corporate office of the Company is located at 4th Floor, Plot No. 10, Days Hotel, Airport Plaza Scheme, Behind Hotel Radisson Blu, Durgapura, Tonk Road, Jaipur – 302018 (RJ) India.

## **Capital Structure and Shareholding Pattern**

The authorized share capital of VLLPL is Rs. 9,00,00,000/- divided into 90,00,000 equity shares of Rs. 10/- each. The issued, subscribed and paid- up share capital is Rs.9,00,00,000/- divided into 90,00,000 equity shares of Rs. 10/- each.

The shareholding of Veto Switchgears And Cables Limited is of 100%.





## **Board Composition**

- Mr. Narain Das Gurnani
- Mr. Akshay Kumar Gurnani

## 4. VANKON MODULAR PRIVATE LIMITED

Vankon Modular Private Limited (VMPL) having CIN U31900MH2015PTC264579 was incorporated on May 18<sup>th</sup>, 2015 vide Certificate of Incorporation issued by the Registrar of Companies, Maharashtra at Mumbai.

The main object of the Company is to carry in India or elsewhere all any of the business as manufacturers, Produce, Trading, Buy, Sell, Import, Export, Stock, Deal in machine tools, Grinding Machines, Automatic latches, Drilling Machine, Planning machines plan Grinders, Machineries of every description, Precision tools, Cutting and small tolls, electrical motors, electrical equipments, cables, wires, switchgears, flame and drip proof motors, distribute, import, export, sale, purchase or otherwise deal in all type of electricals & electronics items, wiring, modular accessories, lighting & luminaries, house hold appliances, electrical fans regulators of all types, electric kilovolt hour maters magnets, industrial jewels, maters, voltmeters and other type of measuring instruments, electrical / non electrical die casting, screws, nuts, and bolts, transformers of all, circuit breakers, electronic instruments, conductors, materials, transistors and allied items, sewing machines, watches and clocks, tape recorders, household appliances and component parts thereof, engineering goods, lined equipments, pipes & fittings, hoists, elevators, gears, trolleys and coaches, winches, air compressors, welders, refrigerators, domestics washing machines, television and radio receivers and transmitters, micro ware components, radar equipments, valves, reactors.

## **Registered** Office

The registered office of the Company is located at S.NO.72 & 74, Gala No. 4 & 5, Gr. Flr, Plot No. 22, Meghdoot Signature, Vasai Road - East Thane Maharashtra-401208 India.

## **Corporate office**

The Corporate office of the Company is located at 4<sup>th</sup> Floor, Plot No. 10, Days Hotel, Airport Plaza Scheme, Behind Hotel Radisson Blu, Durgapura, Tonk Road, Jaipur – 302018 (RJ) India.

## **Capital Structure and Shareholding Pattern**

The authorized share capital of VMPL is Rs. 5,00,00,000/- divided into 50,00,000 equity shares of Rs. 10/- each. The issued, subscribed and paid- up share capital is Rs. 2,90,00,000/-divided into 29,00,000 equity shares of Rs. 10/- each.

## The shareholding of Veto Switchgears And Cables Limited is of 95.50%.

## **Board Composition**

- Mr. Bhagwan Das Goklani
- Mr. Akshay Kumar Gurnani
- Mr. Gopal Lalchand Kriplani
- Mr. Rohit Gurnani
- Mr. Tushar Dhalwani

70 Veto Switchgears and Cables Ltd.



### Annexure II

### Form AOC-1

(Pursuant to first proviso to sub-section (3) of section 129 read with rule 5 of Companies (Accounts) Rules, 2014)

## Statement containing salient features of the financial statement of subsidiaries /associate companies /joint ventures

#### Part "A": Subsidiaries

Amounts in INR except % of shareholding (in Lacs)

Particulars	Details			
Name of the subsidiary	Veto Overseas Private F.Z.E	Veto Electricals Private Limited	Veto LED Lightings Private Limited	Vankon Modular Private Limited
Reporting period for the subsidiary concerned, if different from the holding company's reporting period	Same as holding Company (1 <sup>st</sup> April 2022 to March 31 <sup>st</sup> , 2023)	Same as holding Company (1 <sup>st</sup> April 2022 to March 31 <sup>st</sup> , 2023)	Same as holding Company (1 <sup>st</sup> April 2022 to March 31 <sup>st</sup> , 2023)	Same as holding Company (1 <sup>st</sup> April 2022 to March 31 <sup>st</sup> , 2023)
Reporting currency and Exchange rate as on the last date of the relevant Financial year in the case of foreign subsidiaries	AED 1 = 22.376 INR	N.A.	N.A.	N.A.
Share capital	1448.85	900.00	900.00	290.00
Reserves & surplus	1541.52	566.23	889.29	1981.18
Total assets	3025.80	1461.16	1747.66	6488.88
Total Liabilities	35.43	894.92	858.37	4507.7
Investments	0.00	0.00	00	0.25
Turnover	1472.81	1421.49	0.00	6556.56
Profit before taxation	7.35	95.33	(4.33)	628.02
Tax Expenses	0.00	16.42	0.00	156.50
Profit after taxation	7.35	78.91	(4.33)	458.57
Proposed Dividend	822.09	0.00	0.00	0.00
% of shareholding	100%	100%	100%	95.5%

### Notes:

- 1. Indian rupee equivalents of the figures given in foreign currencies in the accounts of the subsidiary companies are based on the exchange rates as on March 31<sup>st</sup>, 2023.
- 2. Veto Electricals Private Limited, Wholly Owned Subsidiary Company owns its manufacturing plant (100% Export Unit) at Light Engineering Zone, Mahindra SEZ, Jaipur.
- 3. The Vankon Modular Private Limited is in the same line of business of Veto.
- 4. The reporting period for all the subsidiaries is March, 2023.





Part "B": Associates and Joint Ventures

(Not Applicable to the company as company not having any associates and not entered in to any joint venture with any entity)

For C A S & Co Chartered Accountants Firm Registration No. 111075W

Ajad Mehata Partner Membership No.: 139040 Akshay Kumar Gurnani Managing Director & CEO DIN: 06888193 Narain Das Gurnani Whole Time Director & CFO DIN: 01970599

Place: Mumbai Date: 30.05.2023 Place: Jaipur Date: 30.05.2023 Varsha Ranee Choudhary Company Secretary



**Annexure III** 

# **Corporate Governance Report**

In terms of Regulation 34(3) read with Section C of SCHEDULE V to SEBI (Listing Obligations and Disclosure Requirements) Regulations, 2015, as amended, a Report on Corporate Governance for the year ended 31<sup>st</sup> March, 2022 is presented below:

#### **1. Philosophy on Code of Corporate Governance**

Corporate Governance is the application of best management practices, compliances of law and adherence to ethical standards to achieve the Company's objective of enhancing shareholder value and discharge of social responsibilities. Adopting high standards gives comfort to all existing and potential stakeholders including government regulatory authorities, customers, suppliers, bankers, employees and shareholders. Your Company believes in adopting and adhering to the best standards of Corporate Governance. Veto Switchgears and Cables Limited's philosophy on Corporate Governance enshrines the goal of achieving the highest level of transparency, accountability and equity in all spheres of its operations. Your Company is committed towards transparency in all its dealings and places high emphasis on business principles and believes that the good Corporate Governance goes beyond working results and financial priority and is pre-requisite for the attainment of excellent performance.

#### **Governance Pillar**

Our Company has complied with the provisions and other requirements of the SEBI (Listing Obligations and Disclosure Requirements) Regulations, 2015 in relation to the meetings of the Audit Committee, the CSR Committee, Nomination and Remuneration Committee, and the Shareholders'/ Investors Grievance Committee. The Board of Directors consist of total of 6 Directors of which 3 are independent Directors (which constitutes 50% of the Board of Directors). Further details relating to the same are presented under respective heads.

#### 2. Board of Directors

The Board of Directors is essentially a panel of persons who are elected to represent shareholders and responsible for the strategic supervision, overseeing performance and governance of the Company on behalf of the Stakeholders. The Board follows bylaws for independent judgment and plays a major role in monitoring the Company's affairs. The Board also ensures the Company's adherence to the standards of corporate governance and transparency in corporate working. The Board of Directors consists of eminent individuals having expertise and experience in various fields which enables it to ensure highest standards of Corporate Governance.

Our Company's Board consists of Six Board of Directors in person by having optimum combination of Executive and Non-Executive Directors with one-woman Director while fifty per cent of the Board of Directors comprises of Independent Directors. The Chairperson of the Board is an Executive Director.



# The following table sets forth details regarding the Board of Directors as on March 31<sup>st</sup>, 2023:

S. No.	Name of Director	<b>Designation / Category of Directors</b>
1.	Mr. Akshay Kumar Gurnani	Managing Director,
1.		Executive Director / Promoter
2.	Mr. Narain Das Gurnani	Whole – Time Director
۷.		Executive Director
3.	Mrs. Jyoti Gurnani	Woman Director
5.		Non-Executive - Non Independent Director
4.	Dr. Kanwarjeet Singh	Non-Executive
4.		Independent Director
5.	Mr. Hari Krishan Motwani	Non-Executive
5.		Independent Director
6.	Mr. Sanjeev Kumar Dass	Non-Executive
0.		Independent Director

### a) Composition and Category of Directors:

# b) Attendance of each Director at the Meetings of the Board of Directors and the last Annual General Meeting:

S. No.	Name of the Director		1	Atten	dance	in Boa	rd Mee	etings	1	
		25 <sup>th</sup> April 2022	26 <sup>th</sup> May 2022	10 <sup>th</sup> August 2022	01 <sup>st</sup> September 2022	27 <sup>th</sup> September 2022	01 <sup>st</sup> October 2022	14 <sup>th</sup> November 2022	14 <sup>th</sup> February 2023	AGM on 28 <sup>th</sup> Sept. 2022
1.	Akshay Kumar Gurnani	~	~	~	~	~	~	~	~	<b>√</b>
2.	Narain Das Gurnani	~	~	~	~	~	~	~	~	~
3.	Jyoti Gurnani	~	~	~	~	~	~	~	~	✓
4.	Kanwarjeet Singh	~	~	~	~	~	~	~	~	~
5.	Govind Ram Thawani	~	~	~	~	~	*	*	*	~
6.	Hari Krishan Motwani	~	~	~	~	~	~	~	~	$\checkmark$
7.	Sanjeev Kumar Dass	*	*	*	*	~	~	~	~	~

*Note: Mr*. *Govind Ram Thawani completed his tenure as an Independent Director on 28.09.2022 and Mr. Sanjeev Kumar Dass was appointed as an Independent Director on 01.09.2022.* 

74 Veto Switchgears and Cables Ltd.



# c) Number of other Board of Directors or Committees in which a Director is a member or chairperson as on 31<sup>st</sup> March, 2023:

S. No.	Name of Director	Directorships in other Board of Directors	Number of other Board Committees in which the directors are member	Number of other Board Committees in which director is a chairman
1.	Mr. Akshay Kumar Gurnani	19	-	-
2.	Mr. Narain Das Gurnani	05	03	-
3.	Mrs. Jyoti Gurnani	-	-	-
4.	Dr. Kanwarjeet Singh	-	01	-
5.	Mr. Hari Krishan Motwani	-	04	-
6.	Mr. Sanjeev Kumar Dass	-	04	04

Data presented above is after taking into account the disclosures furnished by the Directors till the first Board Meeting of the Company held during the Financial Year 2023-24.

Names of the listed entities where the person is a Director and the category of Directorship as on 31<sup>st</sup> March, 2023:

S.	Name of Director	Name of Listed Entity in which	Category of
No.		Director	Directorship
1.	Mr. Akshay Kumar Gurnani	Veto Switchgears and Cables Limited	Managing Director,
2.	Mr. Narain Das Gurnani	Veto Switchgears and Cables Limited	Executive Whole – Time Director
3.	Mrs. Jyoti Gurnani	Veto Switchgears and Cables Limited	Woman Director
4.	Dr. Kanwarjeet Singh	Veto Switchgears and Cables Limited	Non-Executive Independent Director
5.	Mr. Hari Krishan Motwani	Veto Switchgears and Cables Limited	Non-Executive Independent Director
6.	Mr. Sanjeev Kumar Dass	Veto Switchgears and Cables Limited	Non-Executive Independent Director

#### d) Number of Meetings of the Board of Directors held and dates on which held:

During the financial year 2022-23, 08 (Eight) Board Meetings were held. The dates on which these Meetings were held are given in the Table provided above under point b).

None of the Directors are related to each other except the followings:					
Name of the DirectorRelationship between the Directors					
Mr. Akshay Kumar Gurnani Brother of Mrs. Jyoti Gurnani					
Mr. Narain Das Gurnani Uncle of Mr. Akshay Kumar Gurnani and Mrs. Jyoti Gurnani					

#### e) Disclosure of relationships between Directors inter-se:

#### f) Number of shares and convertible instruments held by Non-Executive Directors:

None of the Non-Executive Directors holds any share in the company.

#### g) Web link where details of familiarization programmes imparted to Independent Directors is disclosed:

Pursuant to the provisions of Regulation 25(7) of the Listing Regulations, all Independent Directors are required to familiarized by the Company regarding nature of the industry in which the Company operates, business model of the Company and their roles, rights, responsibilities etc. in the Company from time to time. The Company makes consistent efforts to acquaint the Independent Directors with the overall business framework covering all Business verticals, by way of presenting specific performance of each Plant (based on predefined factory rating parameters), Product Category and Corporate Function from time to time. The entire Board including Independent Directors has access to Product Heads / Factory Heads and other commercial / technical staff, wherever required for informed decision making. Detailed agenda are sent well in advance to all the Directors in order to perform Board functions and roles effectively. The details related to all the necessary information is displayed on the website of the Company and can be accessed at http://www.vetoswitchgears.com under the head Familiarization Program for Independent Directors.

# h) Skills/ Expertise/ Competence of the Board of Directors including the areas as identified by the Board in the Context of the Company's Business:

The Company's core focus are innovation and consumer friendly products, this is possible with the support, guidance and leadership of its Board of Directors bringing in knowledge and expertise from a variety of sectors, broadcasting the influence of good leadership with their experiences and expertise in various fields in the Following areas:

- Financial stability,
- · Cooperating with required future developments and focusing on best implementation of strategies, systems and processes,
- Building effective Sales & Marketing strategies,
- Enabling the development and implementation of Risk Managing strategies and
- Human Resources Management.

The Nomination and Remuneration Policy of Directors, KMPs and Other Employees of the Company sets out the criteria which serve as guidelines in considering potential nominees to the Board of Directors to ensure the continuance of a dynamic and forward-thinking Board.

Sr. No.	Name of the Director	Expertise/ Skill
1.	Mr. Akshay Kumar Gurnani	Developing and implementing strategic plans and company policies, maintaining an open dialogue with stakeholders, and driving organizational success.

#### **Expertise/ Skill of Directors:**



2.	Mr. Narain Das Gurnani	Skilled in financial forecasting to keep company on track for meeting goals, Research and data analysis skills for reviewing performance metrics.
3.	Mrs. Jyoti Gurnani	Human Resources, ensuring the ethical behavior, Forward planning and strategic thinking, IT Reforms and securing compliance.
4.	Dr. Kanwarjeet Singh	Strategic-thinking and Industry foresight, technology matters and Business Administration with standards of conduct.
5.	Mr. Hari Krishan Motwani	Commercial awareness and industry knowledge, supply chain, Corporate Quality and Safety Functions, Advanced Management and Skill Development.
6.	Mr. Sanjeev Kumar Dass	Time-management administrative reforms and strategy, new technologies and innovations. It involve the ability to evaluate alternatives, identify limits, assign weights to each option and choose the best option to achieve the desired goals and standards.

# i) Confirmation that in the opinion of the Board, the Independent Directors fulfill the conditions specified in these Regulations and are Independent of the Management:

On the basis of the declarations made by the Independent Directors of the Company provided at the beginning of the Financial Year 2023-24, the Board of Directors are of the opinion that the Independent Directors of the Company fulfills conditions specified in Companies Act, 2013 and under SEBI (LODR) Regulations, 2015 and are Independent of the management of the Company.

# j) Detailed reasons for the resignation of the Independent Director who resigns before the expiry of his tenure along with a confirmation by such director that there are no other material reasons other than those provided:

None of the Independent director resigned before the expiry of their tenure. During the year Mr. Govind Ram Thawani, retired due to completion of his tenure as an Independent Director on 28.09.2022.

# **Meeting of Independent Directors:**

Being perpetual with the norms of Corporate Governance, separate Meeting of the Independent Directors of the Company takes place every year in relevance to the Schedule IV to the Companies Act, 2013 and Regulation 25 of the SEBI (Listing Obligations and Disclosure Requirements) Regulations, 2015, in which, below mentioned items are discussed:

- a) review the performance of non-independent directors and the board of directors as a whole;
- b) review the performance of the chairperson of the listed entity, taking into account the views of executive directors and non-executive directors;
- c) assess the quality, quantity and timeliness of flow of information between the management of the listed entity and the board of directors that is necessary for the board of directors to effectively and reasonably perform their duties.

In respect of the financial year 2022-23, the Independent Directors met separately on **February 14<sup>th</sup>, 2023**. All the Independent Directors were present at this Meeting without the presence of any Non-Independent Director or representatives of management.



### **Conduct of Board Proceedings:**

The day to day matters concerning the business are conducted by the Executives of the company under the direction of Executive Directors with the ultimate supervision of the Board. The Board holds its meetings at regular intervals to review and discuss the performance of the Company, its future plans, strategies and other pertinent issues relating to the company.

#### Subsidiary:

The Company has 4 (Four) Subsidiary Companies out of which one is incorporated outside India and 3 are incorporated in India.

Please refer to the Directors' Report for further details regarding Subsidiary Companies attached Annexure I.

The Audit Committee of the Company reviews the financial statements, in particular, the investments made by the unlisted subsidiary company.

The Minutes of the Board Meetings of the unlisted subsidiary companies are placed at the Board Meeting(s) of the Company held at the end of every quarter for approval of financial results.

The Management periodically brings to the attention of the Board of Directors, a statement of all significant transactions and arrangements entered into by the unlisted subsidiary companies.

#### **Related Party Transactions:**

The Board of Directors has approved a Policy on "Related Party Transactions" and the Policy is available on the website of the Company. Further, a statement on all related party transactions is presented before the Audit Committee on a quarterly basis for its review.

#### **Board committees:**

The Board has four Committees Namely Audit Committee, Nomination, Remuneration & Compensation Committee, Corporate Social Responsibility (CSR) Committee and Stakeholders Relationship Committee.

#### 3. Audit Committee:

#### a) Brief description of terms of reference

The Committee is governed by a Charter which is in line with the regulatory requirements mandated by Companies Act, 2013 and Regulation 18 and Part C of Schedule II of the SEBI (LODR), Regulations, 2015. The primary objective of the Committee is to monitor and provide an effective supervision of the management's financial reporting process, to ensure accurate and timely disclosures with the highest level of transparency, integrity and quality of financial reporting.

Under Regulation 18 of the SEBI (Listing Obligations and Disclosure Requirements) Regulations, 2015, the audit committee shall have powers to investigate any activity within its terms of reference, seek information from any



employee, obtain outside legal or other professional advice and secure attendance of outsiders with relevant expertise, if it considers necessary.

The Committee oversees the work carried out in the financial reporting process by the management, by Internal Auditors and Statutory Auditors and notes the processes and safeguards employed by each of them. In particular, these include:

**1.** Oversight of the listed entity's financial reporting process and the disclosure of its financial information to ensure that the financial statement is correct, sufficient and credible;

**2.** Recommendation for appointment, remuneration and terms of appointment of auditors of the listed entity;

3. Approval of payment to statutory auditors for any other services rendered by the statutory auditors.

**4.** Reviewing, with the management, the annual financial statements and auditor's report thereon before submission to the board for approval, with particular reference to:

(a) Matters required to be included in the director's responsibility statement to be included in the board's report in terms of clause (c) of sub-section (3) of Section 134 of the Companies Act, 2013;

(b) Changes, if any, in accounting policies and practices and reasons for the same;

(c) Major accounting entries involving estimates based on the exercise of judgment by management;

(d) Significant adjustments made in the financial statements arising out of audit findings;

(e) Compliance with listing and other legal requirements relating to financial statements;

(f) Disclosure of any related party transactions;

(g) Modified opinion(s) in the draft audit report;

**5.** Reviewing, with the management, the quarterly financial statements before submission to the board for approval;

**6.** Reviewing, with the management, the statement of uses / application of funds raised through an issue (public issue, rights issue, preferential issue, etc.), the statement of funds utilized for purposes other than those stated in the offer document / prospectus / notice and the report submitted by the monitoring agency monitoring the utilization of proceeds of a public or rights issue and making appropriate recommendations to the board to take up steps in this matter;

7. Reviewing and monitoring the auditor's independence and performance, and effectiveness of audit process;

8. Approval or any subsequent modification of transactions of the listed entity with related parties;

9. Scrutiny of inter-corporate loans and investments;

**10.** Valuation of undertakings or assets of the listed entity, wherever it is necessary;

**11.** Evaluation of internal financial controls and risk management systems;

**12.** Reviewing, with the management, performance of statutory and internal auditors, adequacy of the internal control systems;

**13.** Reviewing the adequacy of internal audit function, if any, including the structure of the internal audit department, staffing and seniority of the official heading the department, reporting structure coverage and frequency of internal audit;

14. Discussion with internal auditors of any significant findings and follow up there on;



**15.** Reviewing the findings of any internal investigations by the internal auditors into matters where there is suspected fraud or irregularity or a failure of internal control systems of a material nature and reporting the matter to the board;

**16.** Discussion with statutory auditors before the audit commences, about the nature and scope of audit as well as post-audit discussion to ascertain any area of concern;

**17.** To look into the reasons for substantial defaults in the payment to the depositors, debenture holders, shareholders (in case of non-payment of declared dividends) and creditors;

**18.** To review the functioning of the whistle blower mechanism;

**19.** Approval of appointment of chief financial officer after assessing the qualifications, experience and background, etc. of the candidate;

20. Carrying out any other function as is mentioned in the terms of reference of the audit committee.

**21.** Reviewing the utilization of loans and/ or advances from/investment by the holding company in the subsidiary exceeding rupees 100 crore or 10% of the asset size of the subsidiary, whichever is lower including existing loans / advances / investments existing as on the date of coming into force of this provision.

**22.** Consider and comment on rationale, cost-benefits and impact of schemes involving merger, demerger, amalgamation etc., on the listed entity and its shareholders.

**23.** Reviewing other areas that may be brought under the purview of role of Audit Committee as specified in SEBI Regulations and the Companies Act, from time to time.

### In addition to the above, the audit committee shall mandatorily review the following information:

- 1. Management discussion and analysis of financial condition and results of operations;
- 2. Statement of significant related party transactions, submitted by management,
- 3. Management letters / letters of internal control weaknesses issued by the statutory auditors;
- 4. Internal audit reports relating to internal control weaknesses; and
- 5. The appointment, removal and terms of remuneration of the chief internal auditor shall be subject to review by the audit committee.

#### b) Composition, Name of Members and Chairperson:

The Audit Committee comprises of 3 (Three) Members. All members of audit committee shall be financially literate. The Company Secretary shall act as the secretary to the Audit Committee. The Audit Committee at its discretion shall invite the finance director or head of the finance function, head of internal audit and a representative of the statutory auditor and any other such executives to be present at the meetings of the committee.

The Audit Committee comprises of the following members:

Sr. No.	Name	Category	Designation
1	Mr. Sanjeev Kumar Dass	Non-Executive Independent	Chairman
2	Mr. Hari Krishan Motwani	Non-Executive Independent	Member
3	Mr. Narain Das Gurnani	Executive Director	Member

*Note: Reconstituted the Audit Committee during the Year.* 



### c) Meetings and Attendance during the year:

Six Meetings of the Audit Committee were held during the year. The details of the Meeting and attendance are given hereunder:

Sr.	Name of the Director	Attendance in Audit Commit					tee Meetings	
No.		26.05.2022	10.08.2022	01.09.2022	01.10.2022	14.11.2022	14.02.2023	
1	Mr. Sanjeev Kumar Dass	NA	NA	NA	✓	✓	✓	
2	Mr. Narain Das Gurnani	✓	✓	✓	✓	✓	✓	
3	Mr. Hari Krishan Motwani	✓	✓	✓	✓	✓	✓	
4.	Mr. Govind Ram Thawani	✓	✓	~	NA	NA	NA	

*Note: Mr*. *Govind Ram Thawani completed his tenure as an Independent Director on 28.09.2022 and Mr. Sanjeev Kumar Dass was appointed as Chairman and member of Audit Committee on 01.10.2022.* 

The Chairman of the Audit Committee was present at the last AGM (15<sup>th</sup> Annual General Meeting held on Sept. 28<sup>th</sup>, 2022).

### 4. Nomination and Remuneration Committee:

#### a) Brief description of terms of reference

The Committee's constitution and terms of reference are in compliance with provisions of the Section 178 of the Companies Act, 2013, Regulation 19 of SEBI (LODR) Regulations, 2015 and Part D of Schedule II of LODR and also Regulation 5 of SEBI (Share Based Employee Benefits) Regulations, 2014.

The role of the Nomination and Remuneration Committee is to review market practices and to decide on remuneration packages applicable to the Managing Director and Senior Executives of our Company.

The broad terms of reference of the Committee are as follows:

1. Formulation of the criteria for determining qualifications, positive attributes and independence of a director and recommend to the board of directors a policy relating to, the remuneration of the directors, key managerial personnel and other employees;

(1A) For every appointment of an independent director, the Nomination and Remuneration Committee shall evaluate the balance of skills, knowledge and experience on the Board and on the basis of such evaluation, prepare a description of the role and capabilities required of an independent director. The person recommended to the Board for appointment as an independent director shall have the capabilities identified in such description. For the purpose of identifying suitable candidates, the Committee may:

a). use the services of an external agencies, if required;



- b). Consider candidates from a wide range of backgrounds, having due regard to diversity;
- c). and consider the time commitments of the candidates.

**2**. Formulation of criteria for evaluation of performance of independent directors and the board of directors;

3. Devising a policy on diversity of board of directors;

**4**. Identifying persons who are qualified to become directors and who may be appointed in senior management in accordance with the criteria laid down, and recommend to the board of directors their appointment and removal.

**5**. Whether to extend or continue the term of appointment of the independent director, on the basis of the report of performance evaluation of independent directors.

6. Recommend to the board, all remuneration, in whatever form, payable to senior management

The policy is framed by the Nomination and Remuneration Committee and approved by the Board. The terms and conditions of appointment are disclosed in the website of the Company at **www.vetoswitchgears.com** 

### b) Composition, Name of Members and Chairperson:

The Nomination and Remuneration Committee comprises of the following members:

Sr. No.	Name	Category	Designation
1	Mr. Sanjeev Kumar Dass	Non-Executive Independent	Chairman
2	Dr. Kanwarjeet Singh	Non-Executive Independent	Member
3	Mr. Hari Krishan Motwani	Non-Executive Independent	Member

#### c) Meetings and Attendance during the year:

One Meetings of the Nomination and Remuneration Committee was held during the year. The details of the Meeting and attendance are as below:

S. No.	Name of the Director	Attendance in Nomination and Remuneration Committee Meetings		
		01.09.2021	01.10.2022	
1.	Mr. Sanjeev Kumar Dass – Chairman	NA	$\checkmark$	
2.	Dr. Kanwarjeet Singh	$\checkmark$	$\checkmark$	
3.	Mr. Hari Krishan Motwani	$\checkmark$	$\checkmark$	
4.	Mr. Govind Ram Thawani -Chairman	$\checkmark$	NA	

Note: Mr. Govind Ram Thawani completed his tenure as an Independent Director on 28.09.2022 and Mr. Sanjeev Kumar Dass was appointed as Chairman and member of Committee on 01.10.2022.

#### d) Criteria for performance evaluation of Independent Directors and the Board:

As per the provisions of SEBI (LODR), Regulations, 2015, the Nomination and Remuneration Committee ("the Committee") has laid down the criteria for evaluation of performance of Independent Directors and the Board.



Further, the Board is required to monitor and review Board Evaluation Framework. This Framework shall contain the details of Board's self-evaluation. The Board is committed to assess its own performance in order to identify its strengths and areas in which it may improve its functioning. The Board has established a formal process to evaluate the performance of the Board on annual basis of its principal Committees such as the Audit Committee, the Nomination and Remuneration Committee, and that of the Chief Executive, the Chairman and individual Non-Executive Directors. The Board anticipates that the formal evaluation will be completed yearly and Based on the evaluation process completed, the Board considers that the principal Committees have performed effectively throughout the year.

The Committees has established the processes for evaluation of performance of Independent Director and the Board. The Board conducts a self- evaluation process atleast once a year. It is the responsibility of the Chairman of the Board to organize the evaluation process and act on its outcome.

As part of the Board's self-evaluation of its performance, questionnaires are circulated to all Directors. The questionnaire is designed to obtain Directors comments regarding the performance of the Board, the effectiveness of Board communications, the ability of Directors to contribute to the development of strategy and the effectiveness with which the Board monitors risk and oversees progress. Directors are also invited to make recommendations for improvement.

The Chairman, on behalf of the Board, reviews the evaluations of performance of the non-executive Directors on an annual basis. The non-executive Directors, led by the Senior Independent Director, meet annually without the Chairman's present to evaluate his performance, having taken into account the views of the executive Director. The non-executive Directors also evaluate the performance of the executive director. These evaluations are designed to determine whether each Director(s) continues to contribute effectively and to demonstrate commitment to the role.

The Audit Committee & the Nomination and Remuneration Committee carries out annual reviews of their own performance and terms of reference to ensure that they are operating at maximum effectiveness and recommend changes, if any, as they consider necessary to the Board for approval. Accordingly, a separate exercise carries out to evaluate the performance of individual Directors including the Chairman of the Board. The performance evaluation of Independent Directors is also carried out by the entire Board. The performance evaluation of the Chairman and Non-Independent Directors is also carried out by the Independent Directors.

#### 5. <u>Stakeholders Relationship / Investors' Grievance Committee:</u>

The Committee's constitution and terms of reference are in compliance with provisions of the Section 178 of the Companies Act, 2013 and Regulation 20 of SEBI (LODR) Regulations, 2015 and Specified as in Part D of the Schedule II.



The Committee normally meets as and when required and have following powers and responsibilities:

**1.** Resolving the grievances of the security holders of the listed entity including complaints related to transfer/transmission of shares, non-receipt of annual report, non-receipt of declared dividends, issue of new/duplicate certificates, general meetings etc.

2. Review of measures taken for effective exercise of voting rights by shareholders.

**3.** Review of adherence to the service standards adopted by the listed entity in respect of various services being rendered by the Registrar & Share Transfer Agent.

**4.** Review of the various measures and initiatives taken by the listed entity for reducing the quantum of unclaimed dividends and ensuring timely receipt of dividend warrants/annual reports/statutory notices by the shareholders of the company.

# a) Composition:

The Composition of Stakeholders Relationship/ Grievance Redressal Committee comprises of the following members along with that the Company Secretary acts as a Secretary to the Committee:

Sr. No.	Name	Category	Designation
1	Mr. Sanjeev Kumar Dass	Non-Executive Independent	Chairman
2	Mr. Narain Das Gurnani	Executive Director	Member
3	Mr. Hari Krishan Motwani	Non-Executive Independent	Member

### b) Name and designation of compliance officer:

Mrs. Varsha Ranee choudhary, Company Secretary cum Compliance Officer of the Company.

#### c) Detail of shareholder's complaints:

Particulars	No. of complaints	Whether resolved / if yes, no. of days taken in resolution
Shareholder's Complaints received during the year	0	
Number of complaint(s) resolved	0	
Complaints not solved to the satisfaction of shareholders	0	NA
No. of Complaint(s) pending	0	

# d) Meetings and attendance during the year:

During the financial year 2022-23, the Stakeholders Relationship/ Grievance Redressal Committee met on following dates along with presence of following members:

S.	Name of the Director	Attendance in Nomination and Remuneration Committee Meeting	
No.		01.09.2022	01.10.2022
1.	Mr. Sanjeev Kumar Dass – Chairman	NA	$\checkmark$
2.	Mr. Narain Das Gurnani	$\checkmark$	$\checkmark$
3.	Mr. Hari Krishan Motwani	$\checkmark$	$\checkmark$
4.	Mr. Govind Ram Thawani- Chairman	$\checkmark$	NA

*Note: Mr. Govind Ram Thawani completed his tenure as an Independent Director on 28.09.2022 and Mr. Sanjeev Kumar Dass was appointed as Chairman and member of Committee on 01.10.2022.* 

84 Veto Switchgears and Cables Ltd.

(5A) Risk Management Committee: The Company is not required to constitute risk management committee. However, the company has a well-defined risk management framework in place. The risk management framework is at various levels across the Company.

#### **Corporate Social Responsibility Committee:**

The Committee's constitution and terms of reference are in compliance with the provisions of Section 135 of the Companies Act, 2013 and are stated below:

#### a) Composition of CSR Committee:

Sr. No.	Name of the Director	Category of the Director	Designation
1	Mr. Sanjeev Kumar Dass	Non-Executive Independent Director	Chairman
2	Mr. Hari Krishan Motwani	Non-Executive Independent Director	Member
3	Mr. Narain Das Gurnani	Executive Director	Member

#### b) <u>Veto's Framework on CSR Policy</u>

Veto Switchgears and cables limited hereinafter referred as "VETO" or "Company" is engaged in various social welfare activities as per the thrust area defined hereunder. In order to adhere Corporate Social Responsibility (CSR) Policy pursuant to the provisions of the Companies Act, 2013 and the Rules made thereunder VETO is required to formulate a Corporate Social Responsibility (CSR) Policy and to provide impetus to social activities and to roll our social initiative efficacious, it is vital to draw our Corporate Social Initiatives into a precise Policy document.

#### c) <u>Title, Scope & Applicability</u>

This policy shall be called **"VETO CSR Policy"** as envisaged under Section 135 of the Companies Act, 2013 and the Rules framed thereunder.

The underlining theme of our CSR philosophy is to create equality in society with our initiatives. "To the people, By the people, For the People is the core of **VETO's CSR Policy**". Our goal is to ensure that our economic growth is socially and environmentally sustainable. CSR initiatives are focused to enable the society to growth their livelihood by adapting science led innovations. Our socio-economic initiatives are focused towards underprivileged communities around local areas of operations, so that the weaker and marginalized sections of the society have a sustainable higher income and better standard of living.

Notwithstanding anything to the contrary in this CSR Policy but subject to applicable law, if the Company fails to meet out thresholds set out under Section 135(1) of the Act for three consecutive financial years, it shall not be required to:

- (i) Constitute the CSR Committee; and
- (ii) Comply with the provisions of this CSR Policy till such time as it again meets the criteria as specified in Section 135(1) of the Act.

# d) <u>CSR VISION</u>

- **1.** To support responsible and sustainable initiatives, while taking care of the concern for people, plant and profit;
- **2.** To support Philanthropic activities to meet out the challenges that are facing by society today and helping them in preparing for the future.
- **3.** To build a sustainable society through improving the quality of life, protect the plant through affirmative actions and establish integrated and inclusive growth of people and environment;
- 4. To Ensure efficient use of energy and environment friendly technologies;
- 5. By enriching lives to create a healthier and happier world.

# CONSTITUTION OF CORPORATE SOCIAL RESPONSIBILITY COMMITTEE AND ITS FUNCTIONS

a) The Committee shall consist of minimum 3 Directors where one of whom shall be an Independent Director.

b) The CSR Committee shall hold atleast one meeting in a Financial Year which shall be attended by minimum of two members of the Committee. The meetings shall be held at the registered office or at any other place as may be agreed by the members of the Committee.

c) The Chairman of the CSR Committee shall be appointed by the Board or Committee itself, Chairman of the Company may also be appointed as a Chairman for CSR Committee; The Chairman of CSR Committee should present at Annual General Meeting of the Company.

d) The number of members of the CSR Committee; their powers and functions may be specified, varied, altered or modified from time to time by the Board, subject to the provisions of the applicable law.

e) No member of the CSR Committee shall be personally liable for any decision or action taken in good faith with respect to the CSR Policy.

f) The Board's report under sub-section (3) of section 134 shall disclose the composition of the Corporate Social Responsibility Committee.

# THE CSR COMMITTEE SHALL: -

- a) Formulate and recommend to the Board, a CSR Policy which shall indicate the activities to be undertaken by the Company in terms of Schedule VII of the Companies Act, 2013 or any amendment thereof.
- b) Recommend the amount of expenditure to be incurred on CSR activities and
- c) Monitor the CSR policy from time to time.
- d) Formulate and recommend to the Board, an annual action plan in pursuance of its CSR policy, which shall include the following, namely:
  - i. the list of CSR projects or programs that are approved by the Board to be undertaken in areas or subjects specified in Schedule VII of the Act;
  - ii. the manner of execution of such projects or programs;
  - iii. the modalities of utilization of funds and implementation schedules for the projects or programs;
  - iv. monitoring and reporting mechanism for the projects or programs; and
  - v. details of need and impact assessment, if any, for the projects undertaken by the company.

Provided that Board may alter such plan at any time during the financial year, as per the recommendation of its CSR Committee, based on the reasonable justification to that effect.



#### **CSR SPENDING & ALLOCATION**

- a) For achieving its CSR objectives through implementation of meaningful & sustainable CSR programs, the Board of Directors of VETO shall ensure that the Company spends at least 2% of its average net profits made during the three immediately preceding financial years, in pursuance of its CSR Policy.
- b) The board shall ensure that the administrative overheads shall not exceed five percent of its total CSR expenditure of the company for the financial year.
- c) If the company fails to spend such amount, the Board shall, in its report, specify the reasons for not spending the amount and, unless the unspent amount relates to any ongoing project, transfer such unspent amount to a Fund specified in Schedule VII, within a period of six months from the expiry of the financial year.
- d) Where a company spends an amount in excess of requirement provided under sub-section (5) of section 135 of the Act such excess amount may be set off against the requirement to spend under sub-section (5) of section 135 of the Act up to immediate succeeding three financial years subject to the conditions that
  - i. the excess amount available for set off shall not include the surplus arising out of the CSR activities, if any;
  - ii. the Board of the company shall pass a resolution to that effect.
- e) Any amount remaining unspent under sub-section (5), pursuant to any ongoing project, fulfilling such conditions as may be prescribed, undertaken by a company in pursuance of its Corporate Social Responsibility Policy, shall be transferred by the company within a period of thirty days from the end of the financial year to a special account to be opened by the company in that behalf for that financial year in any scheduled bank to be called the Unspent Corporate Social Responsibility Account, and such amount shall be spent by the company in pursuance of its obligation towards the Corporate Social Responsibility Policy within a period of three financial years from the date of such transfer, failing which, the company shall transfer the same to a Fund specified in Schedule VII, within a period of thirty days from the date of completion of the third financial year.
- f) Any surplus arising out of the CSR activities shall not form part of the business profit of a company and shall be ploughed back into the same project or shall be transferred to the Unspent CSR Account and spent in pursuance of CSR policy and annual action plan of the company or transfer such surplus amount to a Fund specified in Schedule VII, within a period of six months of the expiry of the financial year.
- g) The CSR amount may be spent by a company for creation or acquisition of a capital asset, which shall be held by
  - (i) a company established under section 8 of the Act, or a Registered Public Trust or Registered Society, having charitable objects and CSR Registration Number; **or**
  - (ii) beneficiaries of the said CSR project, in the form of self-help groups, collectives, entities; or
  - (iii) a public authority:
- h) The unspent CSR amount, if any, shall be transferred by the company to any fund included in schedule VII of the Act, until a fund is specified in Schedule VII for the purposes of subsection (5) and (6) of section 135 of the Act.

#### **MODE OF IMPLEMENTATION**

The Board of Directors of the Company may decide to undertake CSR activities approved by the CSR Committee, through any of the following:

(a) Directly by the Company; or



(b) A company established under section 8 of the Act, or a registered public trust ora registered society, registered under section 12A and 80 G of the Income Tax Act, 1961 (43 of 1961), established by the company, either singly or along with any other company, or

(c) A company established under section 8 of the Act or a registered trustor a registered society, established by the Central Government or State Government; or

(d) Any entity established under an Act of Parliament or a State legislature; or

(e) A company established under section 8 of the Act, or a registered public trust or aregistered society, registered under section 12A and 80G of the Income Tax Act, 1961, and having an established track record of at least three years in undertaking similar activities.

A company may also collaborate with other companies for undertaking projects or programs or CSR activities in such a manner that the CSR committees of respective companies are in a position to report separately on such projects or programs in accordance with the CSR rules.

The Board of a company shall satisfy itself that the funds so disbursed have been utilized for the purposes and in the manner as approved by it and the Chief Financial Officer or the person responsible for financial management shall certify to the effect.

In case of ongoing project, the Board of a Company shall monitor the implementation of the project with reference to the approved timelines and year wise allocation and shall be competent to make modifications, if any, for smooth implementation of the project within the overall permissible time period.

# **CSR ACTIVITIES**

The Company shall undertake CSR activities for development of the society and the environment, preferably in the vicinity of the areas where the facilities of the company are located.

#### Thrust areas of VETO for undertaking CSR activities or initiatives or Programs: -

- (i) Eradicating hunger, poverty and malnutrition, promoting health care including preventive health care and sanitation
- (ii) Promoting education, including special education and employment enhancing vocation skills especially among children, women, elderly and the differently abled and livelihood enhancement projects.
- (iii) Promoting gender equality, empowering women, setting up homes and hostels for women and orphans; setting up old age homes, day care Center and such other facilities for senior citizens and measures for reducing inequalities faced by socially and economically backward groups.
- (iv)Ensuring environmental sustainability, ecological balance, protection of flora and fauna, animal welfare, agroforestry, conservation of natural resources and maintaining quality of soil, air and water.
- (v) Rural development projects
- (vi)Development of area declared as "slum area" by the government or competent authority

# The Company may also contribute to the following funds as part of CSR activities or any other fund as may be notified in this regard, from time to time: -

 (i) Protection of national heritage, art and culture including restoration of buildings and sites of historical importance and works of art; setting up public libraries; promotion and development of traditional art and handicrafts;



- (ii) Measures for the benefit of armed forces veterans, war widows and their dependents, Central Armed Police Forces (CAPF) and Central Para Military Forces (CPMF) veterans, and their dependents including widows;
- (iii) Training to promote rural sports, nationally recognized sports, Paralympic sports and Olympic sports;
- (iv) Disaster management, including relief, rehabilitation and reconstruction activities
- (v) Swach Bharat Kosh set-up by the Central Government for the promotion of sanitation and making available safe drinking water.
- (vi) Clean Ganga Fund set-up by the Central Government for rejuvenation of river Ganga;
- (vii) Prime Minister's National Relief Fund or Prime Minister's Citizen Assistance and Relief in Emergency Situations Fund (PM CARES Fund) or any other fund set up by the Central Government for socio economic development and relief and welfare of the schedule caste, tribes, other backward classes, minorities and women;
- (viii) Contribution to incubators or research and development projects in the field of science, technology, engineering and medicine, funded by the Central Government or State Government or Public Sector Undertaking or any agency of the Central Government or State Government;
- (ix) Contributions to public funded Universities; Indian Institute of Technology (IITs); National Laboratories and autonomous bodies established under Department of Atomic Energy (DAE); Department of Biotechnology (DBT); Department of Science and Technology (DST); Department of Pharmaceuticals; Ministry of Ayurveda, Yoga and Naturopathy, Unani, Siddha and Homoeopathy (AYUSH); Ministry of Electronics and Information Technology and other bodies, namely Defense Research and Development Organization (DRDO); Indian Council of Agricultural Research (ICAR); Indian Council of Medical Research (ICMR) and Council of Scientific and Industrial Research (CSIR), engaged in conducting research in science, technology, engineering and medicine aimed at promoting Sustainable Development Goals (SDGs).

The above areas as enshrined in Schedule VII to the Act and included in this Policy aim to provide macro areas in which CSR projects can be undertaken by the VETO.

#### **INADMISSIBLE ACTIVITIES:**

- i. Activities undertaken in pursuance of normal course of business of the company.
- ii. Any activity undertaken by the company outside India except for training of Indian sports personnel representing any State or Union territory at national level or India at international level;
- iii. Contribution of any amount directly or indirectly to any political party under section 182 of the Act;
- iv. Activities benefitting employees of the company as defined in clause (k) of section 2 of the Code on Wages, 2019 (29 of 2019);
- v. Activities supported by the companies on sponsorship basis for deriving marketing benefits for its products or services;
- vi. Activities carried out for fulfilment of any other statutory obligations under any law in force in India.

#### **MONITORING PROCESS**

CSR committee will be responsible for the monitoring of various CSR Projects, Programs or Activities undertaken by VETO directly or indirectly. The Committee shall ensure that CSR Projects, Programs or Activities:

- a) Are undertaken as provided in the CSR policy.
- b) Are implemented as approved by the Board.
- c) The budget allocated is utilized as per the approved plans.
- d) The objectives are achieved in consonance with this policy.



Notwithstanding anything to the contrary, the Board shall not be obliged to comply with the recommendations of the CSR Committee.

# **CSR REPORTING**

- (1) The Board's Report of a company shall include an annual report on CSR containing particulars specified in Annexure IV as applicable CSR Rules.
- (2) The Board of Directors of the Company shall mandatorily disclose the composition of the CSR Committee, and CSR Policy and Projects approved by the Board on their website i.e. **www.vetoswitchgears.com**, for public access.
- (3) (a) In case the company having average CSR obligation of ten crore rupees or more in pursuance of subsection (5) of section 135 of the Act, in the three immediately preceding financial years, shall undertake impact assessment, through an independent agency, of their CSR projects having outlays of one crore rupees or more, and which have been completed not less than one year before undertaking the impact study.
- (b) The impact assessment reports shall be placed before the Board and shall be annexed to the annual report on CSR.
- (c) A Company undertaking impact assessment may book the expenditure towards Corporate Social Responsibility for that financial year, which shall not exceed five percent of the total CSR expenditure for that financial year or fifty lakh rupees, whichever is less.

### Meetings and Attendance during the year:

One Meetings of the Corporate Social Responsibility Committee was held **during the year**. The details of the Meeting and attendance are as below:

S. No.	Name of the Director	Attendance in Nomination and Remuneration Committee Meetings		
		25.04.2022	01.09.2022	01.10.2022
1.	Mr. Sanjeev Kumar Dass – Chairman	NA	NA	✓
2.	Mr. Hari Krishan Motwani	✓	$\checkmark$	$\checkmark$
3.	Mr. Narain Das Gurnani	$\checkmark$	$\checkmark$	$\checkmark$
4.	Mr. Govind Ram Thawani-Chairman	✓	$\checkmark$	NA

Note: Mr. Govind Ram Thawani completed his tenure as an Independent Director on 28.09.2022 and Mr. Sanjeev Kumar Dass was appointed as Chairman and member of Committee on 01.10.2022.

# (6) REMUNERATION OF DIRECTORS:

#### (a) All pecuniary relationship or transactions of the non-executive directors:

None other than the Sitting Fee or the payment of Commission paid to the Independent Directors of the Company.

# (b) Criteria of Making Payments to Non-Executive Directors:

The company has adopted a Nomination and Remuneration Policy for Directors, Key Managerial Personnel and other Employees. Apart from this Policy, the Nomination and Remuneration Committee has also formulated a policy named **"REMUNERATION CRITERIA FOR NON EXECUTIVE DIRECTORS"** and is regulated by the Nomination and Remuneration Committee of the Board. The Policy is also available on the website of the company <u>www.vetoswitchgears.com</u> in the 'Policies & Related documents' section in 'Corporate Governance'.



#### (c) Disclosures with respect to Remuneration:

S. No.	Name of the Director	Remuneration (in Rs.)	Director's Sitting Fees (in Rs.)
1.	Mr. Akshay Kumar Gurnani	36,00,000	-
2.	Mr. Narain Das Gurnani	12,00,000	-
3.	Ms. Jyoti Gurnani	6,00,000	-
4.	Mr. Govind Ram Thawani	-	27,500
5.	Dr. Kanwarjeet Singh	-	30,000
6.	Mr. Hari Krishan Motwani	-	57,500
7.	Mr. Sanjeev Kumar Dass	-	32,500

#### (i) Detail of remuneration to all directors as per format in main report:

Note: Mr. Govind Ram Thawani retired on 28.09.2022 and Mr. Sanjeev Kumar Dass was appointed on 01.09.2022.

#### (ii) Service contracts, notice period, severance fees

The appointment of the Executive Directors is governed by Resolutions passed by the Shareholders of the Company that cover the terms and conditions of such appointment, read with the service rules of the Company. A separate Service Contract is not entered into by the company with Executive Directors. No notice period or severance fee is payable to any Director.

# (iii) Stock option details, if any and whether issued at a discount as well as the period over which accrued and over which exercisable

During the financial year 2022-23, not allotted any share in stock option Scheme.

#### (7) GENERAL BODY MEETINGS

#### (a) Annual General Meeting

The date and time of Annual General Meeting held during the last three years are as follows:

S. No.	Date of AGM	Location	Time	Whether any special resolution passed. If yes, how many?	Special resolution passed through postal ballot	Name of person conducting postal ballot
1.	September 28 <sup>th</sup> , 2022	Through Video Conferencing (VC) or Other Audio Visual Means (OA VM)	03:00 P.M.	04	NA	NA
2.	September 29 <sup>th</sup> , 2021	Through Video Conferencing (VC) or Other Audio Visual Means (OA VM)	03:00 P.M.	01	NA	NA
3.	September 29 <sup>th</sup> , 2020	Through Video Conferencing (VC) or Other Audio Visual Means (OAVM)	01:30 P.M.	00	NA	NA



# (b) Special Resolution passed last year through postal ballot – details of voting pattern and the procedure thereof:

During the year, no resolutions have been passed through postal ballot.

### (c) Person who conducted the postal ballot exercise:

Not Applicable

# (d) Special Resolution proposed to be conducted through postal ballot:

**No Resolution requiring Postal Ballot** as required by the Companies (Passing of Resolution by Postal Ballot) Rules, 2011, has been placed for Shareholder's approval at this Annual General Meeting.

#### (8) Means of Communication

(i) Quarterly results: The Company publishes limited reviewed un-audited standalone and consolidated financial results on quarterly basis. In respect of the fourth quarter, the Company publishes the audited financial results for the complete financial year.

(ii) Newspapers wherein results normally published: The quarterly / half-yearly / annual financial results are published in Business Standard in English and Mumbai Lakshadweep Regional Newspaper- Marathi.

(iii) Website where displayed: The financial results and the official news releases are also placed on the Company's website www.vetoswitchgears.com in the 'Financial Information' section.

(iv)Official news releases: Yes, the Company regularly publishes information update on its financial results and also displays official news releases in the 'Investor Zone' section under relevant sections.

(v) Presentations made to institutional investors or to the analysts: Whenever the Company holds analysts calls to apprise and make public the information relating to the Company's working and future outlook. The Transcripts are available on Company's website **www.vetoswitchgears.com** in the 'news and other' section.

# (9) General Shareholders Information

# (i) Company Registration Details

The Company is registered in the State of **Maharashtra**, India. The Corporate Identification Number (CIN) is **L31401MH2007PLC171844** 

# **Registered Office**

The registered office of the company is 506, 5<sup>th</sup> Floor Plot No. B-9, Landmark Building, New Link Road, Andheri (West), Mumbai, Maharashtra-400058

# (ii) Annual General Meeting

Date	Day	Time	Venue
29/09/2023	Friday	03:00 P.M.	Through Video Conferencing (VC) or
			Other Audio Visual Means (OAVM)



In terms of the circular issued by Ministry of Corporate Affairs, as a Green Initiative and subsequent amendment to the Listing Regulations, soft copy of the Notice and the Annual Report for the financial year 2023 have been circulated to the respective e-mail IDs registered and available in Company's records.

#### (ii) Financial Year:

1<sup>st</sup> April, 2022 to 31<sup>st</sup> March, 2023

#### (iv) Book Closure

The Book Closure date will be September 23<sup>rd</sup>, 2023 to September 29<sup>th</sup>, 2023 (both days inclusive) for the purpose of Annual General Meeting.

#### (v) Dividend Payment date:

The Board of Directors of your Company has also recommended a Final Dividend of Rs. 1/- per equity share of Rs. 10/- each i.e. @ 10% for the financial year 2022-23 and if approved by the Shareholders at the ensuing Annual General Meeting will be paid to the Shareholders within 30 days from the date of AGM

# (vi) Name and address of each Stock Exchange(s) at which the Company's securities are listed and a confirmation about payment of annual listing fee to each of such Stock Exchange(s)

The equity shares of the Company are listed at:

The National Stock Exchange of India Limited (NSE),

"Exchange Plaza", 5<sup>th</sup> Floor, Plot No. C-1, G Block, Bandra Kurla Complex, Bandra (E), Mumbai- 400 051

#### **BSE Limited**,

Phiroze Jeejeebhoy Towers, Dalal Street, Mumbai- 400 001

The annual listing fee for the financial year 2022-23 has been paid by the Company to both the stock exchanges within the stipulated time.

#### **Stock code for Equity Shares:**

BSE Scrip Code	539331
NSE Trading Symbol	VETO
ISIN Number for NSDL & CDSL	INE918N01018

#### (vii) SEBI Complaints Redress System (SCORES)

Company has registered in SEBI Complaints Redress System (SCORES). This is managed by the Registrar and Share Transfer Agent, Big Share Services Private Limited.

# (viii) Market price data – high, low during each month in last financial year

Monthly high & low prices and volumes of the equity shares of the Company at the National Stock Exchange of India Limited (Nifty) and BSE Limited (Sensex) during financial year 2022-23 are as under:

Month	Price at	BSE	BSE		Price at NSE	
	High	Low (Da)	Volume	High (Da)	Low	Volume
A :1 2022	( <b>Rs.</b> )	( <b>Rs.</b> )	(No. of Shares)	( <b>Rs.</b> )	( <b>Rs.</b> )	(No. of Shares)
April, 2022	114.45	91.85	3,59,109	115.00	90.05	24,38,732
May, 2022	105.90	85.90	4,96,645	106.00	87.00	9,14,269
June, 2022	95.00	77.00	62,345	95.30	77.00	4,39,884
July, 2022	104.05	79.20	97,102	104.00	79.00	19,25,716
August, 2022	111.60	89.00	2,16,517	111.95	92.00	25,93,393
September, 2022	121.90	103.40	6,81,295	122.00	101.30	47,62,921
October, 2022	116.70	102.05	1,10,536	116.65	103.00	12,74,024
November, 2022	135.50	102.05	7,13,928	132.90	109.50	65,30,663
December, 2022	129.00	95.90	8,76,040	129.00	95.85	49,85,860
January, 2023	117.00	101.00	1,33,695	117.20	101.95	13,21,609
February, 2023	108.90	80.00	1,14,000	106.60	79.80	11,60,718
March, 2023	96.90	71.40	2,33,677	93.00	71.45	13,50,430

# (Source: NSE and BSE website)

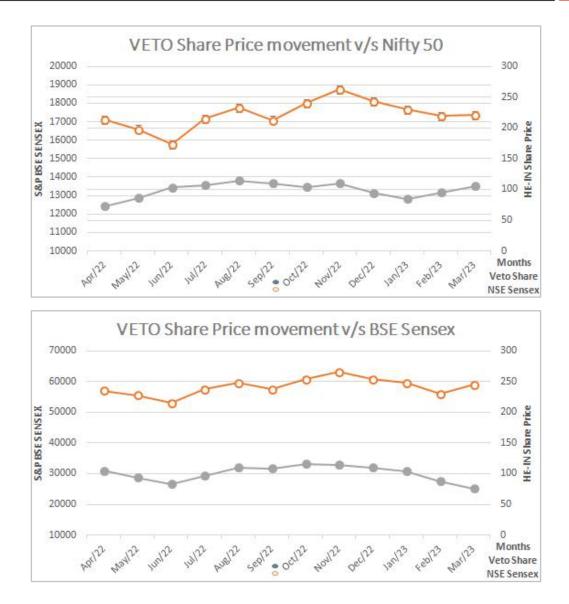
(ix) Performance of the Company's Share price at the end of every month:

Month	BSE closing	NSE Closing
April, 2022	104.35	104.45
May, 2022	93.25	93.05
June, 2022	82.85	83.25
July, 2022	95.65	95.60
August, 2022	109.20	108.90
September, 2022	108.20	108.30
October, 2022	115.60	115.45
November, 2022	113.45	113.40
December, 2022	110.15	110.15
January, 2023	104.05	104.35
February, 2023	87.25	87.65
March, 2023	75.67	75.20

# (Source: NSE and BSE website)

(ix)performance in comparison to broad-based indices such as BSE sensex, CRISIL Index etc;





#### (x) In case the securities are suspended from trading, reason thereof:

The securities of the Company have not been suspended from trading.

# (xi) Registrar and Share Transfer Agent:

#### **Bigshare Services Private Limited**

Office No S6-2, 6th floor, Pinnacle Business Park, Next to Ahura Centre, Mahakali Caves Road, Andheri (East) Mumbai – 400093, Maharashtra, India. Board No: 022-62638200 | Direct No.: 022-62638295 | Cell No.: 7045454390 Website: www.bigshareonline.com Email: info@bigshareonline.com





#### (xii) Share Transfer System

Trading in equity shares of the Company through recognized Stock Exchanges can be done only in dematerialized form.

In case of shares held in physical form, the transferred share certificates duly endorsed are dispatched within 15 days from the date of receipt of documents, provided documents are valid and complete in all respects. In compliance of Regulation 40 of the SEBI (Listing Obligations and Disclosure Requirements) Regulations, 2015, the share transfer system of the Company is audited end of the financial year by a Practicing Company Secretary and a certificate to that effect is issued by him / her.

In case of request for dematerialization of shares, confirmation of dematerialization is sent to the respective depository i.e. National Securities Depository Limited (NSDL) or Central Depository Services (India) Limited (CDSL), expeditiously.

Shareholding of Nominal		Number Of Shareholders	Percentage Of Shareholders	Number of Share Held	Percentage Of Share Holding
1	500	17430	87.0195	2140556	11.1983
501	1000	1353	6.7549	1093600	5.7212
1001	2000	618	3.0854	944571	4.9415
2001	3000	232	1.1583	597131	3.1239
3001	4000	130	0.649	456525	2.3883
4001	5000	76	0.3794	350169	1.8319
5001	10000	106	0.5292	774133	4.0499
10001	99999999999	85	0.4244	12758270	66.745
Total		20030	100.0000	19114955	100.0000

#### (xiii)DISTRIBUTION OF SHAREHOLDING (IN SHARES) AS ON DATE 31/03/2023:

#### (xiv) Distribution of Shareholding and Shareholding Pattern as on March 31<sup>st</sup>, 2023

CATEGORY WISE SUMMARY						
CATEGORY	Total	% of	Total	%		
	Shareholders	Shareholders	Shares			
CLEARING MEMBER	36	0.18	155162	0.81		
CORPORATE BODIES	102	0.51	745097	3.90		
CORPORATE BODIES (PROMOTER CO)	1	0.00	7130704	37.30		
FOREIGN (PROMOTERS)	1	0.00	733333	3.84		
NON RESIDENT INDIANS	264	1.32	290724	1.52		
PROMOTERS	9	0.04	1708236	8.94		
PUBLIC	19617	97.94	8351699	43.69		
TOTAL	20030	100.00	19114955	100.00		



#### (xv) List of 1.00 % & Above Share Holders

Category Folio	Folio No. / Client ID	Shareholder's Name	Shares	Percentage
No. / Client ID				
CORPORATE BODIES	1201770100771220	VETO ELECTROPOWERS	7130704	37.30
(PROMOTER CO)		(INDIA) PRIVATE LIMITED		
FOREIGN PROMOTERS	1201770100800979	HARISH KUMAR	733333	3.84
GROUP		GURNANI		
PROMOTERS GROUP	1206420006236385	AKSHAY KUMAR	669855	3.50
		GURNANI		
PROMOTERS GROUP	1203460000465190	KANISHK KISHORE	411985	2.16
		GURNANI		
PROMOTER GROUP	1201770100799924	PUSHPA DEVI GURNANI	284744	1.49
PROMOTERS GROUP	1203460000465251	ROHIT GURNANI	232985	1.22
PUBLIC	1203330001206581	SEETHA KUMARI	263997	1.38
PUBLIC	IN30021436305100	ASHOK KUMAR LODHA	258000	1.35
PUBLIC	IN30021436665641	BHUPESH KUMAR LODHA	200000	1.05
Total			10185603	53.29

#### (xvi)Category of Shareholders

S. No.	Category of Shareholder	<b>Total Holders</b>	No. of shares	% of shareholding
1.	<b>Promoter and Promoter Group</b>			
	Individuals	10	2441569	12.78
	Bodies Corporate	1	7130704	37.30
2.	Public	19714	9542682	49.92
	Total	19725	19114955	100

#### (xvii) Dematerialization of Shares

The Company has set up requisite facilities for dematerialization of its Equity Shares in accordance with the provisions of Depository Act, 1996 with National Securities Depository Limited and Central Depository Services (India) Limited. The Company has entered into agreements with both of the Depositories. The status as on 31<sup>st</sup> March, 2023 is as under:

Mode	No. of Shares	% (Percentage)
Shares in Demat mode with NSDL	3786791	19.81
Shares in Demat mode with CDSL	15328154	80.19
Shares in Physical mode	10	0.00
Total	19114955	100

# (xviii) Outstanding GDRs/ ADRs/ Warrant or any Convertible Instruments, Conversion date and likely impact on Equity.



During the Year ended March 31<sup>st</sup>, 2023 there were no outstanding GDRs/ ADRs/ Warrant or any Convertible Instruments.

### (xix)Commodity price risk or foreign exchange risk and hedging activities:

Raw material is import negligible while company is exporting wires and Cables through its subsidiary "Veto Electricals Private Limited and some part of accessories exporting through its Mumbai Plant.

Company is not carrying foreign exchange risk for the export and does not do any hedging activities.

### (xx)Plant locations:

Sr. No.	Unit/ Plant	Products
1.	Haridwar Plant (Own )	Manufacturing Wires, Cables & Switchgears
2.	Vasai, Mumbai Plant (Own)	Manufacturing Electrical Accessories
3.	Mahindra SEZ, Ajmer Road-Jaipur Plant (Own	Wires & Cables Export quality
	subsidiary Veto Electricals Private Limited)	

(xxi) Address for correspondence:

• Website: www.vetoswitchgears.com

- Any query on Annual Report or Investors' Grievance Redressal: E-mail: cs@vetoswitchgears.com
   Add: 4th Floor, Plot No. 10, Days Hotel, Airport Plaza Scheme, Behind Hotel Radisson Blu, Durgapura, Tonk Road, Jaipur 302018 Phone: 0141-6667775, 0141-6667745
- For shares held in Demat Form:

Bigshare Services Pvt. Ltd.; Office No S6-2, 6th floor, Pinnacle Business Park, Next to Ahura Centre, Mahakali Caves Road, Andheri (East) Mumbai – 400093, Maharashtra, India. Board No: 022-62638200 | Direct No.: 022-62638295 | Cell No.: 7045454390 Website: www.bigshareonline.com Email: info@bigshareonline.com

(xxii)List of credit ratings obtained by the entity along with any revisions thereto during the relevant financial year, for all debt instruments of such entity or any fixed deposit programme or any scheme or proposal of the listed entity involving mobilization of funds, whether in India or abroad:

The Company has obtained the following Credit Ratings from ICRA:-Long-term rating **ICRA BBB+ (Triple B plus)** Short-term rating **ICRA A2 ( A Two)** 

The details on credit ratings are provided in the Directors Report and are also available on the website of the Company in the Investor Relations section and can be accessed at **www.vetoswitchgears.com**. During the year ended 31<sup>st</sup> March, 2023, there was no change in the above ratings by ICRA.



#### (10) OTHER DISCLOSURES:

# (a) Disclosures on materially significant related party transactions that may have potential conflict with the interests of the Company:

During the financial year 2022-23, there was no materially significant related party transaction that may have potential conflict with the interests of the Company at large. For reference, the details of related party transactions in accordance with AS-18 are given in Notes to Accounts of the Annual Report.

# (b) Details of non-compliance by the Company, penalties, and strictures imposed on the Company by Stock Exchange(s) or the board or any statutory authority, on any matter related to capital markets, during the last three years:

The Company has not been penalized, nor have the Stock Exchanges, SEBI or any statutory authority imposed any strictures during the last three years on any matter relating to capital markets.

# (c) Details of establishment of vigil mechanism/whistle blower policy and affirmation that no personnel have been denied access to the Audit Committee:

The Company has established a Vigil Mechanism / Whistle Blower Policy to deal with instances of fraud and mismanagement, if any. The Policy has a systematic mechanism for directors and employees to report concerns about unethical behavior, actual or suspected fraud or violation of the Company's Code of Conduct or policy. The policy is available on the website of the Company <u>http://www.vetoswitchgears.com</u> under the head Whistle blower policy. No person has been denied access to the Audit Committee for any grievance.

# (d) Details of compliance with mandatory requirements and adoption of the non-mandatory requirements:

The Company has fully complied with the mandatory requirements of SEBI (Listing Obligations and Disclosure Requirements) Regulations, 2015.

#### (e) Web link where policy for determining 'material' subsidiaries is disclosed:

The policy for determining 'material' subsidiaries is available on the website of the Company under 'Policies & Related Documents' in the 'Corporate Governance' section and can be accessed at *http://www.vetoswitchgears.com* 

#### (f) Web link where policy on dealing with related party transactions is disclosed:

The policy on dealing with related party transactions is available on the website of the Company under 'Code & Policies' in the 'Corporate Governance' section and can be accessed at *http://www.vetoswitchgears.com* 

#### (g) Disclosure of commodity price risks and commodity hedging activities:

The company does not do any hedging activities.

# (h) Details of utilization of funds raised through preferential allotment or qualified institutions placement as specified under Regulation 32(7A):

The Company did not raise any funds through preferential allotment or qualified institutions placement during the year

(i) Certificate from a company secretary in practice that none of the directors on the board of the company have been debarred or disqualified from being appointed or continuing as Directors of Companies by the Board/Ministry of Corporate Affairs or any such statutory authority: Attached in this repot Annexure IX.



# (j) Where the board had not accepted any recommendation of any committee of the board which is mandatorily required, in the relevant financial year, the same to be disclosed along with reasons thereof:

The Board accepted the recommendations of its Committees, wherever made, during the year.

### (k) Fees Paid to Statutory Auditors

Total fees for all services paid by the Company and its subsidiaries, on a consolidated basis, to statutory auditors of the Company and other firms in the network entity of which the statutory auditors are a part, during the year ended March 31<sup>st</sup>, 2023 is Rs. 8.83 Lakhs.

### (ix) Payment of Depository Fees

The Company has paid Annual Custodian fees in respect of financial year 2022-2023 to NSDL and CDSL on receipt of the invoice.

# (x) Disclosures in relation to the Sexual Harassment of Women at Workplace (Prevention, Prohibition and Redressal) Act, 2013

The Company is committed to providing and promoting a safe and healthy work environment for all its employees.

- (a) Number of complaints filed during the financial year -0
- (b) Number of complaints disposed of during the financial year -0
- (c) Number of complaints pending as on end of the financial year -0

# (xi) Disclosure for loans and advances in the nature of loans to firms/companies in which directors are interested by name and amount:

The Company has not made any Loans and advances in the nature of loans to firms/companies in which directors are interested during the FY 2022-23 except wholly owned subsidiaries companies and details of the same is reported to financial statement.

#### (xii) Details of Material Subsidiaries of the Company:

The Company have one unlisted material subsidiary Company viz; Vankon Modular Private Limited, incorporated in India as on 18/05/2015. Further M/s Priavrat Sharma & Co (FRN: 008071C), Chartered Accountants, Jaipur is statutory auditor of the Company who was appointed as Statutory Auditor of the company for a term of five years starting from the conclusion of 5th Annual General Meeting held until the conclusion of 10th consecutive Annual General Meeting of the Company.

# (11) Disclosure of the Extent to which the Discretionary Requirements as specified in Part E of Schedule II have Been Adopted:

- (a) The Board: The Company does not maintain an office for the Non-Executive Chairman.
- (b) **Shareholder Rights:** The Company's quarterly and half-yearly results are furnished to the Stock Exchange(s), also published in the newspapers and also displayed on the website of the Company and therefore results are not sent to household of each of the shareholders.
- (c) Modified opinion(s) in audit report: The auditors have issued an unmodified Audit Report for financial statements for the year ended March 31<sup>st</sup>, 2023.
- (d) **Separate posts of Chairman and CEO/Managing Director:** Presently, Mr. Akshay Kumar Gurnani is the Chairman and Managing Director of the Company. He is also the CEO of the Company.
- (e) **Reporting of Internal Auditor:** The Company appointed Mr. Kunal Sanghvi as the Internal Auditors for conducting the internal audit for the financial year 2022-23, representatives whereof Internal Auditor reports directly to the Audit Committee.

100 Veto Switchgears and Cables Ltd.)



# (xvii) Disclosure of compliance of regulation 17 to 27 and clauses (b) to (i) of sub Regulation (2) of Regulation 46:

The Company has complied with all the mandatory requirements specified in Regulations 17 to 27 and clauses (b) to (i) of sub – regulation (2) of Regulation 46 of the SEBI (Listing Obligations and Disclosure Requirements) Regulations, 2015.

#### Declaration signed by the Chief Executive Officer stating that the Members of Board of Directors and Senior Management Personnel have affirmed Compliance with the Code of Conduct of Board of Directors and Senior Management:

The Board has laid down "Veto Switchgears and Cables Limited-Code of Conduct" (Code) for all the Board members and the Senior Management of the company and the Code is posted on the website of the company. Annual declaration regarding compliance with the Code is being obtained from every Senior Management personnel covered by this Code of Conduct. A declaration to this effect signed by the Managing Director/ Chief Executive Officer if forming part of the Corporate Governance Report in **Annexure X**.

# Compliance Certificate from either the auditors or Practicing Company Secretaries regarding compliance of conditions of Corporate Governance:

The Certificate from the Practicing Company Secretaries of the Company regarding compliance of conditions of Corporate Governance forms an integral part of the Annual Report in **Annexure VIII**.

#### Disclosures with Respect to Demat Suspense Account/ Unclaimed Suspense Account:

(a) Aggregate number of shareholders and the outstanding shares in the suspense account lying at the beginning of the Year -Nil

(b) Number of shareholders who approached listed entity for transfer of shares from suspense account during the year – Nil

(c)Number of shareholders to whom shares were transferred from suspense account during the year - NA

(d) Aggregate number of shareholders and the outstanding shares in the suspense account lying at the end of year – Nil

(e) that the voting rights on these shares shall remain frozen till the rightful owner of such shares claims the shares.

#### (12) Transfer unpaid/unclaimed amount dividend to Investor Education and Protection Fund:

The Ministry of Corporate Affairs ('MCA') has notified the provisions of Section 124 of the Companies Act, 2013 ('Act, 2013) and the Investor Education and Protection Fund Authority (Accounting, Audit, Transfer and Refund) Rules, 2016 ("IEPF RULES") w.e.f. 07.09.2016. Under Section 124 (5) of the Companies Act, 2013, dividends that are unclaimed/un-paid for a period of seven years, are to be transferred statutorily to the Investor Education and Protection Fund (IEPF) administered by the Central Government. To ensure maximum disbursement of unclaimed dividend, the Company sends reminders to the concerned investors at appropriate intervals.

The Members of the Company who have not yet encashed their dividend warrant(s) for the F.Y. 2015-16 (Final Dividend) and onwards, may write to the Company/ Registrar & Share Transfer Agent immediately.



Pursuant to Section 124(5) of the Companies Act, 2013, the unpaid dividends that are due for transfer to the Investor Education and Protection Fund are as follows:

Financial Year	Date of Declaration	Due date of transfer unpaid dividend to IEPF
2015-16 (Interim)	18.01.2016	Transfer made in IEPF Account
2015-16 (Final)	28.09.2016	03.11.2023
2016-17(Interim)	13.02.2017	21.03.2024
2016-17(Final)	29.09.2017	04.11.2024
2020-21(Final)	29.09.2021	04.11.2028
2021-22(Final)	28.09.2022	03.11.2029

Members who have not encashed their dividend warrants pertaining to the aforesaid years may approach the Company/Registrar, for obtaining payments thereof at least15 days before they are due for transfer to the said fund.

The Company had communicated to all the concerned shareholders individually whose shares were liable to be transferred to IEPF. The Company had also given newspaper advertisements, before such transfer in favour of IEPF. The Company had also uploaded the details of such shareholders and shares transferred to IEPF on the website of the Company at **https://www.vetoswitchgears.com** 

### Transfer of amount/shares to Investor Education and Protection Fund:

Pursuant to the provisions of Sections 124 and 125 of the Companies Act, 2013 read with the IEPF (Accounting, Audit, Transfer and Refund) Amendment Rules, 2017, dividend / interest / refund of applications which remains unclaimed/unpaid for a period of 7 years is required to be transferred to IEPF. Further, the IEPF Rules mandate the companies to transfer all shares on which dividend remains unclaimed/unpaid for a period of 7 consecutive years to the demat account of the IEPF Authority.

Accordingly, during the Financial Year 2022-23 unpaid/unclaimed dividends of Rs. 163479/- relating to financial year 2015-16 (Interim Dividend) were transferred to the Investor Education and Protection Fund and there no unclaimed equity had been transferred to the designated demat account of the IEPF Authority.

If in future, The Members/claimants whose shares or unclaimed dividends get transferred to IEPF may claim the shares or apply for refund from the IEPF Authority by following the refund procedure as detailed on the website of IEPF Authority at **www.iepf.gov.in/IEPF/refund.html** 

# (13) Information for Physical Shareholders Common and Simplified Norms for updation of PAN and Know Your Customer (KYC) details:

SEBI had vide circular dated March 16, 2023 introduced Common and Simplified Norms for furnishing PAN, KYC details and Nomination by the Shareholders in supersession of circulars dated November 3, 2021 and December 14, 2021 according to which, all shareholders holding shares in physical form are mandatorily required to furnish PAN (compulsorily linked with Aadhaar), nomination, contact details, bank account details and specimen signature to RTA. Further, it is mandated that the RTA shall not process any service request or complaint of shareholder still PAN, KYC and nomination document/details are received. In case any one of aforesaid documents are not available on or after October 1, 2023, the folios shall be frozen by the RTA. Necessary communication through letters have been sent to all the physical shareholders in this regard.

Members are requested to update the above details by submitting the forms available on the Company's website or the Company's RTA's website for further queries, you can approach our Registrar and Share Transfer Agent (RTA).



### (14). Policy on Prevention of Insider Trading

The Company has also formulated a Code of Conduct to Regulate, Monitor, and Report Trading by Insiders to deter the insider trading in the securities of the Company based on the unpublished price sensitive information. In compliance with the provisions of Securities and Exchange Board of India (Prohibition of Insider Trading) Regulations, 2015, the Board has adopted a code of conduct and code of practices and procedures for fair disclosure of unpublished price sensitive information to preserve the confidentiality of price sensitive information prevent misuse thereof and regulate the trading by Insiders. The Code envisages procedures to be followed and disclosures to be made while dealing in the securities of the Company. The full text of the Code is available on the website of company.

Date: 04/09/2023

**Place: Jaipur** 

#### For and on behalf of the Board of Directors

Akshay Kumar Gurnani Managing Director & CEO DIN: 06888193 Narain Das Gurnani Whole-Time Director & CFO DIN: 01970599



# Annexure IV

# Annual Report on Corporate Social Responsibilities (CSR) activities for the financial year 2022-2023

[Pursuant to Section 135 of the Act and Rule 8 of the Companies (Corporate Social Responsibility) Rules, 2014]

# 1. Brief outline on CSR Policy of the Company:

The Company has commitment to carry out its business in ethical way along with this it manages operations by taking into account social, economic and environmental impacts. It enhances productivity and tries to contribute to society, augment the company's profile, earn customer loyalty, and hence make profits. As a socially responsible corporate, the Company considers CSR as an integral part of its operations. Further details relating to it has been provided in Annexure III Corporate Governance Report.

Furthermore, the Company's policy on CSR including overview of projects or programs or activities proposed to be undertaken is mentioned on the website of the Company at the link: **www.vetoswitchgears.com** 

# 2. Composition of the CSR Committee:

As on 31<sup>st</sup> March, 2023, the Corporate Social Responsibility Committee comprised of 3 (Three) Members of the Board, 2 (two) of which were Independent Directors and 1 (One) was Executive. The Chairman of the Committee is an Independent Director.

S. No	Name of Director	Designation/ Nature of Directorship	Number of meetings of CSR Committee held during the year	Number of meetings of CSR Committee attended during the year
1.	*Mr. Sanjeev Kumar Dass	Independent	1	1
		Director, Chairman		
2.	Mr. Hari Krishan Motwani	Independent	3	3
		Director, Member		
3.	Mr. Narain Das Gurnani	Executive Director,	3	3
	Ivii. Ivarani Das Guillani	Member		
4.	** Mr. Govind Ram	Independent	2	2
	Thawani	Director, Chairman		

\* Mr. Sanjeev Kumar Dass, Independent Director appointed as Member and Chairman w.e.f. 01/10/2022. \*\* Mr. Govind Ram Thawani, completed his tenure as an Independent Director on 28/09/2022.

**3.** Provide the web-link where Composition of CSR committee, CSR Policy and CSR projects approved by the board are disclosed on the website of the company.

http://vetoswitchgears.com/uploads/2023/08/CSR%20Policy.pdf

# 4. Provide the executive summary along with web-link(s) of Impact Assessment of CSR Projects carried out in pursuance of sub-rule (3) of Rule 8, if applicable: Not Applicable

5. (a) Average net profit of the Company as per sub-section (5) of Section 135.: Rs. 2297.52 Lacs

- (b) Two percent of Average Net Profit of the Company as per sub-section (5) of Section 135: Rs. 45.95 Lacs
- (c) Surplus arising out of the CSR projects or programmes or activities of the previous financial years: NIL



- (d) Amount required to be set off for the Financial Year, if any: Rs.20.02 Lacs.
- (e) Total CSR obligation for the Financial Year [(b) + (c) (d)]: Rs. 25.93 lacs
- 6. (a) Amount spent on CSR Projects (both Ongoing Project and other than Ongoing Project): Rs. 26.00 Lacs
  - (b) Amount spent in Administrative Overheads: NIL
  - (c) Amount spent on Impact Assessment, if applicable: NIL
  - (d) Total amount spent for the Financial Year [(a)+(b)+(c)]: Rs. 26.00 Lacs
  - (e) CSR amount spent or unspent for the financial year:

Total	Amount Unspent (In Rs. Lacs)				
Amount	Total Amount transferred to		ansferred to Amount Transferred to any fund specified under		
Spent for the	Unspent CSR Account as per sub-		Schedule VII as per second proviso to sub-section		
Financial	Section (6) of section 135		(5) of Section 135		
Year. (in	Amount	Date of Transfer	Name of the Fund	Amount	Date of Transfer
Rs.)					
26.00 Lacs	Nil NA		NA	Nil	NA

### (f) Excess amount for set off, if any

S. No	Particular	Amount (In Rs.)
(I)	Two percent of average net profit of the company as per sub-section (5) of Section 135	45.95 Lacs
(ii)	Total amount spent for the Financial Year (including amount required to be set off for the financial year as referred in Pt No 5(d) above))	46.02 Lacs
(iii)	Excess amount spent for the financial year [(ii)-(i)]	0.07 Lacs
(iv)	Surplus arising out of the CSR projects or programmes or activities of the previous financial years, if any	NIL
(v)	Amount available for set off in succeeding financial years [(iii)-(iv)]	0.07 Lacs

#### 7. (a) Details of Unspent Corporate Social Responsibility amount for the preceding three financial years: Nil

Sl. No.	Preceding Financial Year (s)	Amount transferred to Unspent CSR Account under sub- section (6) of section 135 (In Rs.)	Balance Amount in Unspent CSR account under Sub- section (6) of Section 135 (In Rs.)	Amount Spent in the Financial Year (In Rs.)	Amount transferred to aFund as specified underSchedule VII as persecond proviso to sub-section (5) of section 135,if anyAmountDate of(In Rs.)Transfer		Amount remaining to be spent in succeeding Financial Years (In Rs.)	Deficiency, if Any
1.	2019-20	NA	NA	NA	NIL	NA	NA	NA
2.	2020-21	NA	NA	NA	NIL	NA	NA	NA
3.	2021-22	NA	NA	NA	NIL	NA	NA	NA
	Total	-	-				-	



8. Whether any capital assets have been created or acquired through Corporate Social Responsibility amount spent in the financial year: No

9. Specify the reason(s), if the Company has failed to spend two per cent of the average net profit as per sub-section (5) of Section 135 - NA

Date: 04/09/2023

**Place: Jaipur** 

Akshay Kumar Gurnani (Managing Director cum CEO) DIN: 06888193 Sanjeev Kumar Dass (Chairman, CSR Committee) DIN: 09690317



#### ANNEXURE V

#### Form No. MGT-9 EXTRACT OF ANNUAL RETURN as on the financial year ended onMarch 31<sup>st</sup>, 2023

[Pursuant to section 92(3) of the Companies Act, 2013 and rule 12(1) of the Companies (Management and Administration) Rules, 2014]

#### I. REGISTRATION AND OTHER DETAILS:

-		
i)	CIN	L31401MH2007PLC171844
ii)	Registration Date	20/06/2007
iii)	Name of the Company	Veto Switchgears and Cables Limited
iv)	Category	Company Limited by Shares
	Sub-Category of the Company	Indian Non- Government Company
v)	Address of the Registered Office and contact details	506, 5 <sup>th</sup> Floor, Plot No. B - 9, Landmark Building,
		New Link Road, Andheri (West), Mumbai-400058
		cs@vetoswitchgears.com
		Telephone No.: 0141-6667775
vi)	Whether listed company Yes / No	Yes
vii)	Name, Address and Contact details of Registrar and	Bigshare Services Pvt. Ltd.
	Transfer Agent, if any	Office No S6-2, 6th Floor, Pinnacle Business Park,
		Next to Ahura Centre, Mahakali Caves Road,
		Andheri (East)
		Mumbai – 400093
		Tel.: +91 22-6263 8200;
		Fax: +91 22 62638299
		Email: info@bigshareonline.com;
		Website: www.bigshareonline.com
		Ŭ
		1

#### **II. PRINCIPAL BUSINESS ACTIVITIES OF THE COMPANY**

All the business activities contributing 10 % or more of the total turnover of the company shall be stated:-

Sl. No.	Name andDescription ofmain products / services	NIC Code ofthe Product/ service	% to totalturnover of the company
1	Wires and Cables	2732	32.20%
2	Lighting & Fittings	2740	44.60%
3	Electrical Accessories & Others	2710	23.20%

#### **III. PARTICULARS OF HOLDING, SUBSIDIARY AND ASSOCIATE COMPANIES**

S. NO	NAME AND ADDRESS OF THE COMPANY	CIN/GLN	HOLDING/ SUBSIDIARY/ ASSOCIATE	% OF SHARES HELD	APPLICABLE SECTION
	<b>Veto Electricals Private Limited</b> Add.: 4th Floor, Plot No. 10, Days Hotel, Airport Plaza Scheme, Behind Hotel Radisson Blu, Durgapura, Tonk Road, Jaipur -302018	U31300RJ2008PTC026189	Subsidiary	100%	Section 2 (87)
	<b>Veto LED Lightings Private Limited</b> Add: 506, 5 <sup>th</sup> Floor, Plot No. B-9, Landmark Building, New Link Road, Andheri (West), Mumbai-400058	U31100MH2019PTC332744	Subsidiary	100%	Section 2 (87)



3.	Veto Overseas Private F.Z.E	Not Applicable	Subsidiary	100%	Section 2 (87)
	Add: SM- Office- C1- 520B Ajman Free zone Ajman (UAE)				
4.	Vankon Modular Private Limited	U31900MH2015PTC264579	Subsidiary	95.50	Section 2 (87)
	Add: S.No.72 & 74, Gala No. 4 & 5,Gr. Flr, Plot No. 22,Meghdoot Signature, Vasai Road - East Thanethane-401208 (MH) India				

#### IV.SHARE HOLDING PATTERN (Equity Share Capital Breakup as percentage of Total Equity)

#### i) Category-wise Share Holding

State	ment Showing Shareholdin	ng Pattern								
		No. of Share year: 01/04		he beginning	of the	No. of Shar 31/03/202		the end of th	e year :	
	Category of Shareholder	Demat	Physical	Total Shares	% of Total Share	Demat	Physical	Total Shares	% of Total Share	% Change during the year
(A) Sl	hareholding of Promoter Promoter Group									
	AN (A)(1)									
(a)	INDIVIDUAL / HUF	2790236	0	2790236	14.60	1708236	0	1708236	8.94	(5.66)
(b)	CENTRAL / STATE GOVERNMENT(S)	0	0	0	0.00	0	0	0	0	0.00
(c)	BODIES CORPORATE	7130704	0	7130704	37.30	7130704	0	7130704	37.30	0.00
(d)	FINANCIAL INSTITUTIONS / BANKS	0	0	0	0.00	0	0	0	0	0.00
(e)	ANY OTHERS (Specify)	0	0	0	0.00	0	0	0	0	0.00
	SUB TOTAL (A)(1) :	9920940	0	9920940	51.90	8838940	0	8838940	46.24	(5.66)
FORE	EIGN (A)(2)									
(a)	NRIs- INDIVIDUAL	733333	0	733333	3.84	733333	0	733333	3.84	0.00
(b)	OTHER INDIVIDUAL	0	0	0	0	0	0	0	0	0
(c)	BODIES CORPORATE	0	0	0	0.00	0	0	0	0.00	0.00
(d)	BANKS / FI	0	0	0	0.00	0	0	0	0.00	0.00
(e)	ANY OTHERS (Specify)	0	0	0	0.00	0	0	0	0.00	0.00
	SUB TOTAL (A)(2) :	733333	0	733333	3.84	733333	0	733333	3.84	0.00
	Total Shareholding of Pr	omoter and P	romoter		•			•	•	•
	(A)=(A)(1) + (A)(2)	10654273	0	10654273	55.74	9572273	0	9572273	50.08	5.66
(B) P	ublic shareholding									
Instit	tutions									
(a)	MUTUAL FUNDS / UTI	0	0	0	0.00	0	0	0	0	0.00
(b)	FINANCIAL INSTITUTIONS / BANKS	0	0	0	0.00	0	0	0	0	0.00
(c)	CENTRAL / STATE GOVERNMENT(S)	0	0	0	0.00	0	0	0	0	0.00
(d)	VENTURE CAPITAL FUNDS	0	0	0	0.00	0	0	0	0	0.00
(e)	INSURANCE	0	0	0	0.00	0	0	0	0	0.00

108 Veto Switchgears and Cables Ltd.)



	COMPANIES									
(f)	FII'S	0	0	0	0.00	0	0	0	0	0.00
(g)	FOREIGN VENTURE CAPITAL INVESTORS	0	0	0	0.00	0	0	0	0	0.00
(h)	ANY OTHERS (Specify)	0	0	0	0.00	0	0	0	0	0.00
	FOREIGN PORTFOLIO INVESTOR	253089	0	253089	1.32	0	0	0	0	(1.32)
	SUB TOTAL (B)(1) :	253089	0	253089	1.32	0	0	0	0	(1.32)
Non-i	nstitutions									
(a)	BODIES CORPORATE (Indian)	457272	0	457272	2.39	745097	0	745097	3.90	1.51
	BODIES CORPORATE (Overseas )	0	0	0	0	0	0	0	0	0
(b)	INDIVIDUAL									1 7 2
(i)	(CAPITAL UPTO TO Rs. 1 Lakh)	5271390	5	5271395	27.58	5562151	10	5562161	29.10	1.52
(ii)	(CAPITAL GREATER THAN Rs. 1 Lakh)	1132712	0	1132712	5.93	2366722	0	2366722	12.38	6.46
(c)	ANY OTHERS (Specify)									
(i)	H.U.F	332646	0	332646	1.74	424166	0	424166	2.22	0.48
(ii)	TRUSTS	0	0	0	0.00	0	0	0	0	0.00
(iii)	CLEARING MEMBER	129085	0	129085	0.68	155162	0	155162	0.81	0.14
(v)	NON RESIDENT INDIANS (REPAT)	884383	0	884383	4.63	289274	0	289274	1.51	(3.11)
(vi)	NON RESIDENT INDIANS (NON REPAT)	0	0	0	0	0	0	0	0	0
(vii)	NBFCS REGISTERED WITH RBI	0	0	0	0	0	0	0	0	0
(viii)	FOREIGN NATIONALS	100	0	100	0	100	0	100	0	0
	SUB TOTAL (B)(2) :	8207588	5	8207588	42.94	9542672	10	9542682	49.92	5.66
	Total Public Shareholdin	ıg		•				•		
	(B)=(B)(1) + (B)(2)	8460677	5	8460682	44.26	9542672	10	9542682	94.92	5.66
and ag	ares held by Custodians gainst which Depository ots have been issued									
(a)	SHARES HELD BY CUSTODIANS	0	0	0	0.00	0	0	0	0.00	0.00
(i)	Promoter and Promoter Group	0	0	0	0.00	0	0	0	0.00	0.00
(ii)	Public	0	0	0	0.00	0	0	0	0.00	0.00
	SUB TOTAL (C)(1) :	0	0	0	0.00	0	0	0	0.00	0.00
	(C)=(C)(1)	0	0	0	0.00	0	0	0	0.00	0.00
	Grand Total (A) + (B) +	19114950	5	19114955	100.00	19114945	10	19114955	100.0	0.00

1) NAME,NUMBER OF SHARES HELD & PERCENTAGE OF ENTITIES / PERSONS HOLDING MORE THAN 1% OF THE TOTAL SHARES OF THE COMPANY IS AS PER ANNEXURE

#### (ii) Shareholding of Promoters

Sr.No	Name	Number of Shares	% Shares of the Company	% of Shares Pledged/ encumbered to total shares	Number of Shares	% Shares of the Company	% of Shares Pledged/ encumbered to total shares	% Change in sharehold ing during the year
		Shareholding	at the beginni	ng of the Year	Shareholding at the end of the Year			
1	PUSHPA DEVI GURNANI	1276744	6.6793	0.0000	284744	1.4896	0.0000	-5.1897
2	MUKESH GURNANI	6600	0.0345	0.0000	6600	0.0345	0.0000	0.00
3	NARAIN DAS GURNANI	13200	0.0691	0.0000	13200	0.0691	0.0000	0.00
4	ROHIT KISHORE GURNANI	232985	1.2189	0.0000	232985	1.2189	0.0000	0.00
5	KANISHK KISHORE GURNANI	411985	2.1553	0.0000	411985	2.1553	0.0000	0.00
6	KISHORE KUMAR GURNANI	55000	0.2877	0.0000	55000	0.2877	0.0000	0.00
7	HARISH KUMAR GURNANI	733333	3.8364	0.0000	733333	3.8364	0.0000	0.00
8	AKSHAY KUMAR GURNANI	778722	4.0739	0.0000	688722	3.6031	0.0000	-0.4708
9	VETO ELECTROPOWERS (INDIA) PRIVATE LIMITED	7130704	37.3043	0.0000	7130704	37.3043	0.0000	0.00
10	SITADEVI GURNANI	15000	0.0785	0.0000	15000	0.0785	0.0000	0.00
	TOTAL	10654273	55.7379	0.0000	9572273	50.0774	0.0000	-5.6605

#### (iii) Change in Promoters' Shareholding (please specify, if there is no change)

Particulars	Shareholding at the beginning of the year (as on 1st April 2022)		Cumulative Share the year	eholding during
	No. of Shares	% of total shares of the Company	No. of Shares	% of total shares of the Company
PUSHPA DEVI GURNANI				
At the beginning of the year	1276744	6.68	1276744	6.68
Date wise Increase/Decrease in Promoter Shareholding during the year		CHANG	Е	
				1.49
Market Sell of 992000 shares on 08/12/2022	992000	-5.18	284744	
At the end of the year i.e. 31 <sup>st</sup> March 2023	284744	1.49	284744	1.49
MUKESH GURNANI				
At the beginning of the year	6600	0.03	6600	0.03
Date wise Increase/Decrease in Promoter Shareholding during the year		NO CHAN	IGE	
At the end of the year i.e. 31st March 2023	6600	0.03	6600	0.03
NARAIN DAS GURNANI			1	
At the beginning of the year	13200	0.07	13200	0.07
Date wise Increase/Decrease in Promoter Shareholding during the year		NO CHAN	IGE	

#### Switch to Smart Living...



At the end of the year i.e.	13200	0.07	13200	0.07		
31st March 2023						
ROHIT KISHORE GURNANI	222005	4.00	222005	4.00		
At the beginning of the year	232985	1.22	232985	1.22		
Date wise Increase/Decrease in Promoter		NO CHANGE				
Shareholding during the year						
At the end of the year i.e.	232985	1.22	232985	1.22		
31 <sup>st</sup> March 2022						
KANISHK KISHORE GURNANI						
At the beginning of the year	411985	2.16	411985	2.16		
Date wise Increase/Decrease in Promoter		NO CHANGE				
Shareholding during the year						
At the end of the year i.e.	411985	2.16	411985	2.16		
31 <sup>st</sup> March 2023						
KISHORE KUMAR GURNANI						
	55000	0.29	55000	0.29		
At the beginning of the year						
Date wise Increase/Decrease in Promoter	NO CHANGE					
Shareholding during the year	55000	0.29	55000	0.29		
At the end of the year i.e. 31 <sup>st</sup> March 2023	55000	0.29	55000	0.29		
SITADEVI GURNANI						
At the beginning of the year	15000	0.08	15000	0.08		
Date wise Increase/Decrease in Promoter	13000	0.00	15000	0.00		
Shareholding during the year		NO CHANGE				
At the end of the year i.e. 31 <sup>st</sup> March 2023	15000	0.08	15000	0.08		
At the end of the year i.e. 51 <sup>st</sup> March 2025	15000	0.00	15000	0.00		
HARISH KUMAR GURNANI			-			
At the beginning of the year	733333	3.84	733333	3.84		
Date wise Increase/Decrease in Promoter	I	NO CHANGE		-1		
Shareholding during the year						
	733333	3.84	733333	3.84		
At the end of the year i.e. 31 <sup>st</sup> March 2023						
AKSHAY KUMAR GURNANI	550500	4.05	550500	4.07		
At the beginning of the year	778722	4.07	778722	4.07		
× × ·		CHANGE		•		
Date wise Increase/Decrease in Promoter						
Shareholding during the year :	00000	0.4708	(00722	2.60		
Market Sell of 90000 shares on 07/12/2023	90000	0.4708	688722	3.60		
At the end of the year i.e.	688722	3.60	688722	3.60		
31st March 2023						
VETO ELECTROPOWERS (INDIA) PRIVATE LIMI						
At the beginning of the year	7130704	37.30	7130704	37.30		
Date wise Increase/Decrease in Promoter	,,,,,,,,	NO CHANGE	·			
Shareholding during the year :						
At the end of the year i.e.	7130704	37.30	7130704	37.30		
31 <sup>st</sup> March 2023						

## (iv) Shareholding Pattern of top ten Shareholders (other than Directors, Promoters and Holders of GDRs and ADRs):

TOP 10 NON PROMOTER' S MOVEMENT							
		Shareholding at the Beginning Cumulative Share during end					
SL.NO	Name	Shares	% Of Total	Shares	% of Total		



			Share of the Company		Share of the Company
1.	HARISH D NARWANI				
	At the Beginning of the Year 01-April-2022	567500	2.97	567500	2.97
	16-Sep-2022	-200000	1.05	367500	1.92
	21-Sep-2022	-150000	0.78	217500	1.14
	23-Sep-2022	-150000	0.78	67500	0.35
	21-Oct-2022	-67500	0.35	0	0.00
	31-Mar-2023	0	0.00	0	0.00
2.	SEETHA KUMARI				
	At the Beginning of the Year 01-April-2022	0	0.00	0	0.00
	16-Sep-2022	22857	0.12	22857	0.12
	21-Sep-2022	46048	0.24	68905	0.36
	23-Sep-2022	959	0.005	69864	0.37
	28-Sep-2022	69125	0.36	138989	0.73
	30-Sep-2022	28177	0.15	167166	0.87
	07-Oct-2022	23484	0.12	190650	1.00
	14-Oct-2022	22527	1.11	213177	1.12
	21-Oct-2022	8505	0.04	221682	1.16
	04-Nov-2022	-74663	0.39	147019	0.77
	11-Nov-2022	-26030	0.14	120989	0.63
	25-Nov-2022	4886	0.03	125875	0.66
	02-Dec-2022	-49379	0.26	76496	0.40
	09-Dec-2022	-52582	0.27	23914	0.13
	16-Dec-2022	10939	0.05	34853	0.18
	30-Dec-2022	44443	0.23	79296	0.41
	06-Jan-2023	-8495	0.04	70801	0.37
	13-Jan-2023	37343	0.20	108144	0.57
	20-Jan-2023	16562	0.08	124706	0.65
	27-Jan-2023	48732	0.26	173438	0.91
	03-Feb-2023	54371	0.28	227809	1.19
	10-Feb-2023	27043	0.14	254852	1.33
	17-Feb-2023	44246	0.23	299098	1.56
	24-Feb-2023	2493	0.01	301591	1.58
	03-Mar-2023	19735	0.10	321326	1.68
	31-Mar-2023	0	0	321326	1.68
3.	ASHOK KUMAR LODHA				
	At the Beginning of the Year 01-April-2022	0	0.00	0	0.00
	04-Nov-2022	121044	0.63	121044	0.63
	11-Nov-2022	163956	0.86	285000	1.49
	18-Nov-2022	50000	0.26	335000	1.75
	16-Dec-2022	-40000	0.21	295000	1.54
	13-Jan-2023	-37000	0.19	258000	1.35
	31-Mar-2023	0	0	258000	1.35
4.	BHUPESH KUMAR LODHA				
	At the Beginning of the Year 01-April-2022	0	0.00	0	0.00

112 Veto Switchgears and Cables Ltd.



	04-Nov-2022	96807	0.51	96807	0.51
	11-Nov-2022	103193	0.54	200000	1.05
	31-Mar-2023	0	0.54	200000	1.05
5.	L7 HITECH PRIVATE LIMITED	0	0	200000	1.05
5.	At the Beginning of the Year				
	01-April-2022	0	0.00	0	0
	09-Dec-2022	80000	0.42	80000	0.42
	16-Dec-2022	80000	0.42	160000	0.84
	31-Mar-2023	0	0	160000	0.84
6.	MRG SECURITIES PRIVATE LIM			100000	0101
-	At the Beginning of the Year	0	0.00	0	0.00
	01-April-2022 09-Dec-2022	125000	0.65	125000	0.65
	16-Dec-2022	4000	0.05	129000	0.65
	30-Dec-2022	11000	0.02	129000	0.87
	06-Jan-2023 31-Mar-2023	20000	0.11	160000 160000	0.84
7.	MONARCH INFRAPARKS PRIVA		0	100000	0.84
/.	At the Beginning of the Year				
	01-April-2022	116031	0.61	116031	0.61
	01-Apr-2022	-212	.001	115819	0.61
	08-Apr-2022	-5000	0.03	110819	0.58
	15-Apr-2022	24304	0.13	135123	0.71
	22-Apr-2022	25351	0.13	160474	0.84
	06-May-2022	1553	0.01	162027	0.85
	20-May-2022	-8995	0.05	153032	0.80
	27-May-2022	5000	0.03	158032	0.83
	03-Jun-2022	30041	0.16	188073	0.98
	15-Jul-2022	-49147	0.25	138926	0.73
	22-Jul-2022	-36076	0.19	102850	0.54
	29-Jul-2022	-11510	0.06	91340	0.48
	12-Aug-2022	-69120	0.36	22220	0.12
	19-Aug-2022	-22220	0.12	0	0.00
	02-Sep-2022	2000	0.01	2000	0.01
	09-Sep-2022	-2000	0.01	0	0.00
	16-Sep-2022	24220	0.13	24220	0.13
	21-Sep-2022	150000	0.78	174220	0.91
	23-Sep-2022	7291	0.04	181511	0.95
	28-Sep-2022	-1199	0.01	180312	0.94
	21-Oct-2022	60000	0.31	240312	1.26
	28-Oct-2022	-22993	0.12	217319	1.14
	04-Nov-2022	-186314	0.97	31005	0.16
	11-Nov-2022	-16505	0.08	14500	0.08
	18-Nov-2022	-14500	0.08	0	0.00
	09-Dec-2022	91238	0.48	91238	0.48
	16-Dec-2022	-91238	0.48	0	0.00
	06-Jan-2023	18	0.00	18	0.00
	13-Jan-2023	-18	0.00	0	0.00
	31-Mar-2023	0	0.00	0	0.00
8.	SURJIT SINGH MINHAS		1		
	At the Beginning of the Year	45010	0.24	45010	0.24

Annual Report 2022-23 113



	01-April-2022								
	10-Jun-2022	5101	0.02	50111	0.26				
	17-Jun-2022	800	0.01	50911	0.27				
	29-Jul-2022	1949	0.01	52860	0.28				
	05-Aug-2022	51	0.00	52911	0.28				
	26-Aug-2022	3025	0.01	55936	0.29				
	16-Sep-2022	13932	0.08	69868	0.37				
	21-Sep-2022	3036	0.01	72904	0.38				
	07-Oct-2022	675	0.00	73579	0.38				
	04-Nov-2022	1421	0.01	75000	0.39				
	10-Mar-2023	31927	0.17	106927	0.56				
	17-Mar-2023	-21675	0.11	85252	0.45				
	31-Mar-2023	7691	0.04	92943	0.49				
9.	MALLIKA SHANKAR								
	At the Beginning of the Year 01-April-2022	81233	0.43	81233	0.43				
	22-Apr-2022	-1233	0.01	80000	0.42				
	30-Dec-2022	-23000	0.12	57000	0.30				
	06-Jan-2023	-2500	0.01	54500	0.29				
	13-Jan-2023	-5000	0.03	49500	0.26				
	20-Jan-2023	-23000	0.12	26500	0.14				
	27-Jan-2023	-26500	0.14	0	0.00				
	31-Mar-2023	0	0.00	0	0.00				
10.	AKRITI AGARWAL								
	At the Beginning of the Year 01-April-2022	0	0	0	0				
	09-Dec-2022	80000	0.42	80000	0.42				
	31-Mar-2023	0	0.00	80000	0.42				

#### (v) Shareholding of Directors and Key Managerial Personnel 1. AKSHAY KUMAR GURNANI

Sl. No.		Shareholding at t	he Beginning of	f the year	Cumulative Shareholding during the year			
110.	Particulars	Date	No. of shares	% of total shares of the company	Date	No. of shares	% of total shares of the company	
1.	At the beginning of the	01/04/2022	778722	4.07		•		
	Date wise Increase/ Decrease in Shareholding during the year reasons for the same: Market Buy/Sell	07/12/2022	90000 (Market Sell)	-0.4708	07/12/2022	688722	3.60	
	At the End of the year	31/03/2023	688722	3.60				

#### 2. JYOTI GURNANI

Sl.		Shareholding at the Beginning of the year			Cumulative Shareholding during the year		
No.	Destination				<b>D</b> .	N. C	0/ (++) 1 ()
	Particulars	Date	No. of shares	% of total shares of the	Date	No. of	% of total shares of
				company		shares	the company
1.	At the beginning of the	01/04/2022	0	0			
	year						



Date wise Increase/ Decrease in Shareholding during the year reasons for the same: Market Buy/Sell					
At the End of the year	31/03/2023	0	0		

#### 3. NARAIN DAS GURNANI

Sl.		Shareholding at	the Beginning o	f the year	Cumulative S	Shareholding	during the year
No.	Particulars	Date	No. of shares	% of total shares of the company	Date	No. of shares	% of total sharesof the company
1.	At the beginning of the	01/04/2022	13200	0.07		•	
	Date wise Increase/ Decrease in Shareholding during the year reasons for the same : Market Buy/Sell	-	-	-	-	-	-
	At the End of the year	31/03/2023	13200	0.07			

#### 4. KANWAR JEET SINGH

Sl.	Particulars	Shareholding at	the Beginning o	f the year	Cumulative S	Cumulative Shareholding during the year		
No.		Date	No. of shares	% of total shares of the company	Date	No. of shares	% of total sharesof the company	
1.	At the beginning of the	01/04/2022	0	0.0				
	Date wise Increase/ Decrease in Shareholding during the year reasons for the same : Market Buy/Sell	-	-	-	-	-	-	
	At the End of the year	31/03/2023	0	0.00				

#### 5. HARI KRISHAN MOTWANI

Sl.	Particulars	Shareholding at th	ne Beginning o	f the year	Cumulative Shareholding during the year		
No.		Date	No. of shares	% of total shares of the company	Date	No. of shares	% of total sharesof the company
1.	At the beginning of the year	01/04/2022	0	0.0		L	
	Date wise Increase/ Decrease in Shareholding during the year reasons for the same : Market Buy/Sell	-	-	-	-	-	-
	At the End of the year	31/03/2023	0	0.00			

#### 6. SANJEEV KUMAR DASS

ſ	Sl.	 Shareholding at the Beginning of the year	Cumulative Shareholding during the year





No.	Particulars	Date	No. of shares	% of total shares of the	Date	No. of	% of total shares of
				company		shares	the company
1.	At the beginning of the	01/04/2022	0	0.0			
	Date wise Increase/ Decrease in Shareholding during the year reasons for the same: Market	-	-	-	-	-	-
	Buy/Sell At the End of the year	31/03/2023	0	0.00			

#### **V. INDEBTEDNESS**

#### Indebtedness of the Company including interest outstanding/accruedbut not due for payment (In Lacs)

Particular	Secured Loans excluding deposits	Unsecured Loans	Deposits	Total Indebtedness
Indebtedness at the beginning of the financial year				
i) Principal Amount	3703.42	-	-	3703.42
ii) Interest due but not paid	-	-	-	-
iii) Interest accrued but not due	-	-	-	-
Total (i+ii+iii)	3703.42	-	-	3703.42
Change in Indebtedness during the financial year		-	-	
Addition	-	-	-	-
·Reduction	975.93	-	-	975.93
Net Change	975.93			975.93
Indebtedness at the end of the financial Year				
i) Principal Amount	2727.49	1	1	2727.49
ii) Interest due but not paid	-	1	1	-
iii) Interest accrued but not due	· ·	1	1	-
Total ( i+ ii+ iii)	2727.49	1	1	2727.49

#### VI. REMUNERATION OF DIRECTORS AND KEY MANAGERIAL PERSONNEL

A. Remuneration to Managing Director, Whole-time Directors and/or Manager:

Sl.No.	Particulars of Remuneration	Name of MD/WTD/ Manager			Total Amount
		Akshay Kumar Gurnani (MD & CEO)	Narain Das Gurnani (WTD & CFO)	Jyoti Gurnani (Woman Director)	
1	Gross salary				



	(a) Salary as per provisions contained in section 17(1) of the Income-tax Act,1961	36,00,000	12,00,000	6,00,000	54,00,000
	(b) Value of perquisites u/s 17(2) Income-tax Act,1961	0	0	0	0
	(c) Profits in lieu of salary under section 17(3) Income- tax Act, 1961	0	0	0	0
2	Stock Option	0	0	0	0
3	Sweat Equity	0	0	0	0
4	Commission - as % of profit	0	0	0	0
	- other, specify				
5	Others, please specify	0	0	0	0
	Total (A)	36,00,000	12,00,000	6,00,000	54,00,000
	Ceiling as per the Act	5% Of net profit	5% of net profit	1% of net profit	10% of Net Profit

#### **B. REMUNERATION TO OTHER DIRECTORS:**

Sr. No.	Particulars of Remuneration	Name of Directors				
		Sanjeev Kumar Dass	Kanwar Jeet Singh	Govind Ram Thawani	Hari Krishan Motwani	Amount
1.	Independent Directors • Fee for attending board committee meetings (Per Meeting Rs.2500/-) • Commission • Others, please specify	32500	30000	27500	57500	147500
	Total (1)	32500	30000	27500	57500	147500
2.	Other Non-Executive Directors • Fee for attending board committee meetings • Commission • Others, please specify	0	0	0	0	0
	Total (2)	0	0	0	0	0
	Total (B)=(1+2)	32500	30000	27500	57500	147500
	Total Managerial Remuneration					147500

**NOTE:** Mr. Govind Ram Thawani retired on 28<sup>th</sup> September, 2022 and Mr. Sanjeev Kumar Dass was appointed on 01<sup>st</sup> September, 2022.

Da

#### C. REMUNERATION TO KEY MANAGERIAL PERSONNEL OTHER THAN MD/MANAGER/WTD

Sl. no.	Particulars of Remuneration	Key Managerial Personnel						
		CEO	Mrs. Varsha Ranee Choudhary	CFO	Total			
	Gross salary	-						
(a)	Salary as per provisions contained in section 17(1) of the Income-tax Act, 1961	-	3,90,000	-	3,90,000			
(b)	Value of perquisites u/s 17(2) Income-tax Act, 1961	-	-	-	-			
(c)	Profits in lieu of salary under section 17(3) Income-tax Act, 1961	-	-	-	-			
2.	Stock Option	-		-	-			
3.	Sweat Equity	-	-	-	-			
4.	Commission - as % of profit - Others, specify	-	-	-	-			
5.	Others, please specify	-	-	-	-			
	Total	-	3,90,000	-	3,90,000			

#### VII. PENALTIES / PUNISHMENT/ COMPOUNDING OF OFFENCES:

Туре	Section of the Companies Act	Brief Description	Details of Penalty / Punishment/ Compounding fees imposed	Authority [RD / NCLT/ COURT]	Appeal made, if any (give details)
A. COMPANY			•		
Penalty	-	-	-	-	-
Punishment	-	-	-	-	-
Compounding	-	-	-	-	-
<b>B. DIRECTORS</b>					
Penalty	-	-	-	-	-
Punishment	-	-	-	-	-
Compounding	-	-	-	-	-
C. OTHER OFFIC	ERS IN DEFAULT				
Penalty	-	-	-	-	-
Punishment	-	-	-	-	-
Compounding	-	-	-	-	-

Date: 04/09/2023 Place: Jaipur

For and on behalf of the Board of Directors

Akshay Kumar Gurnani Managing Director & CEO DIN: 06888193 Narain Das Gurnani Whole-time Director & CFO DIN: 01970599





**Annexure-VI** 

Govind Jaiswal & Company Company Secretaries

## Form No. MR-3 SECRETARIAL AUDIT REPORT

[Pursuant to Section 204(1) of the Companies Act, 2013 and Rule No. 9 of the Companies (Appointment and Remuneration of Managerial Personnel) Rules, 2014]

#### For the Financial Year ended 31<sup>st</sup> March, 2023

To, The Members **VETO SWITCHGEARS AND CABLES LIMITED** 506, 5th Floor, Plot No. B-9, Landmark Building New Link Road, Andheri (West), Mumbai, Mumbai City, Maharashtra-400058, India

I have conducted the secretarial audit of the compliance of applicable statutory provisions and the adherence to good corporate practices by **VETO SWITCHGEARS AND CABLES LIMITED** (hereinafter called the "**Company**"). Secretarial Audit was conducted in a manner that provided me a reasonable basis for evaluating the corporate conducts/statutory compliance and expressing my opinion thereon.

Based on my verification of the books, papers, minute books, forms and returns filed and other records maintained by the Company and also the information provided by the Company, its officers, agents and authorized representatives during the conduct of secretarial audit, I hereby report that in my opinion, the Company has, during the audit period ended on **31.03.2023**, complied with the statutory provisions listed hereunder and also that the Company has proper Board-processes and compliance-mechanism in place to the extent, in the manner and subject to the reporting made hereinafter:

I have examined the books, papers, minute books, forms and returns filed and other records maintained by **VETO SWITCHGEARS AND CABLES LIMITED ("The Company")** for the period ended on **31.03.2023** according to the provisions of:

- i. The Companies Act, 2013 (the Act) and the Rules made there under;
- ii. The Securities Contracts (Regulation) Act, 1956 ('SCRA') and the Rules made there under;
- iii. The Depositories Act, 1996 and the Regulations and Bye-laws framed there under;

Email : csgovindjaiswal@gmail.com, cs.compliancek@gmail.com F-108, Bajrangbali Tower, Central Spine, Vidhayadhar Nagar, Jaipur-302039

Annual Report 2022-23 119





- iv. Foreign Exchange Management Act, 1999 and the Rules and Regulations made there under to the extent of Foreign Direct Investment, Overseas Direct Investment and External Commercial Borrowings;
- v. The following Regulations and Guidelines prescribed under the Securities and Exchange Board of India Act, 1992 **('SEBI Act')**:
  - a) The Securities and Exchange Board of India (Substantial Acquisition of Shares and Takeovers) Regulations, 2011;
  - b) The Securities and Exchange Board of India (Prohibition of Insider Trading) Regulations, 2015;
  - c) The Securities and Exchange Board of India (Issue of Capital and Disclosure Requirements) Regulations, 2018; [Not Applicable On The Company During The Audit Period]
  - d) The Securities and Exchange Board of India (Listing Obligations and Disclosure Requirements) Regulations, 2015;
  - e) The Securities and Exchange Board of India (Depositories & Participant) Regulations, 2018;
  - f) The Securities and Exchange Board of India (Share Based Employee Benefits and Sweat Equity) Regulations, 2021; [Not Applicable On The Company During The Audit Period]
  - g) The Securities and Exchange Board of India (Issue and Listing of Non-convertible Securities) Regulations, 2021; [Not Applicable On The Company During The Audit Period]
  - h) The Securities and Exchange Board of India (Registrars to an Issue and Share Transfer Agents) Regulations, 1993 regarding the Companies Act and dealing with client; [Not Applicable On The Company During The Audit Period]
  - i) The Securities and Exchange Board of India (Debenture Trustees) Regulations, 1993; [Not Applicable On The Company During The Audit Period]

And as confirmed by the management, there are certain Sector-specific laws that are applicable specifically to the Company:

- a) Factories Act, 1948;
- b) The Bureau of Indian Standard Act, 1986 and Rules made thereunder;
- c) The Employees State Insurance Act, 1948;
- d) Employees Provident Fund and Miscellaneous Provisions Act, 1952;
- e) Payment of Wages Act, 1936 and other applicable Labour Laws;
- f) Environment Protection Act, 1986 and other Environmental Laws;

#### I have also examined compliance with the applicable clauses of the following:

- I. Secretarial Standards issued by The Institute of Company Secretaries of India.
- II. The Listing Agreements entered into by the Company with the BSE Limited & National Stock Exchange of India Limited.





During the period under review the Company has complied with the provisions of the Act, Rules, Regulations, Guidelines, Standards, Listing Agreements etc. mentioned above.

#### I further report that:

The Board of Directors of the Company is duly constituted with proper balance of Executive Directors, NonExecutive Directors and Independent Directors. The changes in the composition of the Board of Directors that took place during the period under review were carried out in compliance with the provisions of the Act. The following changes took place during the Audit Period:

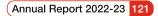
- a) Appointment of Sanjeev Kumar Dass as an Independent Director w.e.f. 01/09/2022 & Retirement of Mr. Govind Ram Thawani w.e.f. 28/09/2022.
- b) Appointment of Sanjeev Kumar Dass as the Chairman of the Audit Committee, Corporate Social Responsibility Committee, Nomination, Remuneration & Compensation Committee and Stakeholders' Relationship Committee.

Adequate notice is given to all directors to schedule the Board Meetings, agenda and detailed notes on agenda were sent in advance, and a system exists for seeking and obtaining further information and clarifications on the agenda items before the meeting and for meaningful participation at the meeting.

Majority decision is carried through while the dissenting members' views are captured and recorded as part of the minutes.

I further report that based on the information provided and the representation made by the Company and also on the review of the compliance certificates, in our opinion, there are adequate systems and processes in the company commensurate with the size and operations of the company to monitor and ensure compliance with labour laws and other applicable laws, rules, regulations and guidelines.

I further report that during the audit period there are no events / actions which have a major bearing on the company's affairs in pursuance of the above referred laws, rules, regulations, guidelines, standards, etc.







This report is to be read with our letter of even date which is annexed as **"Annexure-A"** and forms an integral part of this report.

**FOR GOVIND JAISWAL & COMPANY** (COMPANY SECRETARIES) ICSI Unique Code: S2018RJ576400 (PEER REVIEWED FIRM)



**CS GOVIND JAISWAL** PROPRIETOR C.P. NO – 19954 M. No. – 52310

### UDIN - A052310E000799562

PEER REVIEW CERTIFICATE NO\_1309/2021

Date: 14/08/2023 Place: Jaipur



# **PS**

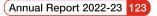
Govind Jaiswal & Company Company Secretaries

### ANNEXURE – A

To, The Members **VETO SWITCHGEARS AND CABLES LIMITED** 506, 5th Floor, Plot No. B-9, Landmark Building New Link Road, Andheri (West), Mumbai, Mumbai City, Maharashtra-400058, India

Our report of even date is to be read along with this letter.

- 1. Maintenance of secretarial record is the responsibility of the management of the company. Our responsibility is to express an opinion on these secretarial records based on our audit.
- 2. We have followed the audit practices and processes as were appropriate to obtain reasonable assurance about the correctness of the contents of the Secretarial records. The verification was done on test basis to ensure that correct facts are reflected in secretarial records. We believe that the processes and practices, we followed provide a reasonable basis for our opinion.
- 3. We have not verified the correctness and appropriateness of financial records and Books of Accounts of the company.
- 4. Where ever required, we have obtained the Management representation about the compliance of laws, rules and regulations and happening of events etc.
- 5. The compliance of the provisions of Corporate and other applicable laws, rules, regulations, standards is the responsibility of management. Our examination was limited to the verification of procedures on test basis.







6. The Secretarial Audit report is neither an assurance as to the future viability of the company nor of the efficacy or effectiveness with which the management has conducted the affairs of the company.

FOR GOVIND JAISWAL & COMPANY (COMPANY SECRETARIES) ICSI Unique Code: S2018RJ576400 (PEER REVIEWED FIRM)



**CS GOVIND JAISWAL** PROPRIETOR C.P. NO – 19954 M. No. – 52310

#### UDIN - A052310E000799562

PEER REVIEW CERTIFICATE NO\_1309/2021

Date: 14/08/2023 Place: Jaipur

Note: The qualification, reservation or adverse remarks; if any, are stated at the relevant place(s).



# **PS**

**Annexure-VII** 

Govind Jaiswal & Company Company Secretaries

## Form No. MR-3 SECRETARIAL AUDIT REPORT

[Pursuant to Section 204(1) of the Companies Act, 2013 and Rule No. 9 of the Companies (Appointment and Remuneration of Managerial Personnel) Rules, 2014]

#### For the Financial Year ended 31st March, 2023

То,

The Members

#### VANKON MODULAR PRIVATE LIMITED

S. No. 72 & 74, Gala No. 4 & 5, Ground Floor, Plot No. 22 Meghdoot Signature, Vasai Road –East, Thane, Mh-401208, India

I have conducted the secretarial audit of the compliance of applicable statutory provisions and the adherence to good corporate practices by **VANKON MODULAR PRIVATE LIMITED** (hereinafter called the Company). Secretarial Audit was conducted in a manner that provided me a reasonable basis for evaluating the corporate conducts/statutory compliances and expressing my opinion thereon.

Based on my verification of the books, papers, minute books, forms and returns filed and other records maintained by the Company and also the information provided by the Company, its officers, agents and authorized representatives during the conduct of secretarial audit, I hereby report that in my opinion, the Company has, during the audit period ended on **31.03.2023**, complied with the statutory provisions listed hereunder and also that the Company has proper Board-processes and compliance-mechanism in place to the extent, in the manner and subject to the reporting made hereinafter:

I have examined the books, papers, minute books, forms and returns filed and other records maintained by **VANKON MODULAR PRIVATE LIMITED ("The Company")** for the period ended on **31.03.2023** according to the provisions of:

- i. The Companies Act, 2013 (the Act) and the Rules made there under;
- ii. The Securities Contracts (Regulation) Act, 1956 ('SCRA') and the Rules made there under

Email : csgovindjaiswal@gmail.com, cs.compliancek@gmail.com F-108, Bajrangbali Tower, Central Spine, Vidhayadhar Nagar, Jaipur-302039

Annual Report 2022-23 125





- iii. The Depositories Act, 1996 and the Regulations and Bye-laws framed there under;
- iv. Foreign Exchange Management Act, 1999 and the Rules and Regulations made there under to the extent of Foreign Direct Investment, Overseas Direct Investment and External Commercial Borrowings;
- v. The following Regulations and Guidelines prescribed under the Securities and Exchange Board of India Act, 1992 ('SEBI Act'):
  - a) The Securities and Exchange Board of India (Substantial Acquisition of Shares and Takeovers) Regulations, 2011;
  - b) The Securities and Exchange Board of India (Prohibition of Insider Trading) Regulations, 2015;
  - c) The Securities and Exchange Board of India (Listing Obligations and Disclosure Requirements) Regulations, 2015;
  - d) The Securities and Exchange Board of India (Registrars to an Issue and Share Transfer Agents) Regulations, 1993 regarding the Companies Act and dealing with client;
- vi. As confirmed by the Management of the Company, there are certain laws that are applicable specifically to the Company.

The Company being a Material Subsidiary of **M/s. Veto Switchgears and Cables Limited**, certain employees of the Company have been categorized as Designated Persons and are covered by the Code of Conduct under the Securities and Exchange Board of India (Prohibition of Insider Trading) Regulations, 2015 of **M/s. Veto Switchgears and Cables Limited**.

- a) Factories Act, 1948;
- b) The Bureau of Indian Standard Act, 1986 and Rules made thereunder;
- c) The Employees State Insurance Act, 1948;
- d) Employees Provident Fund and Miscellaneous Provisions Act, 1952;
- e) Payment of Wages Act, 1936 and other applicable Labour Laws;
- f) Environment Protection Act, 1986 and other Environmental Laws;

#### I have also examined compliance with the applicable clauses of the following :

- i. Secretarial Standards issued by The Institute of Company Secretaries of India.
- ii. The listing Agreements entered into by the holding Company **(M/s. Veto Switchgears and Cables Limited)** of the Company, with the BSE Limited & National Stock Exchange of India Limited.

During the period under review the Company has complied with the provisions of the Act, Rules, Regulations, Guidelines, Standards, Listing Agreement etc. mentioned above.





During the audit period under review, provisions of the following Acts / Regulations were not applicable to the Company prescribed under the Securities and Exchange Board of India Act, 1992 ('SEBI Act'):

- a) The Securities and Exchange Board of India (Issue of Capital and Disclosure Requirements) Regulations, 2018;
- b) The Securities and Exchange Board of India (Share Based Employee Benefits) Regulations, 2014
- c) The Securities and Exchange Board of India (Delisting of Equity Shares) Regulations, 2009;
- d) The Securities and Exchange Board of India (Buyback of Securities) Regulations, 2018;
- e) The Securities and Exchange Board of India (Issue and Listing of Debt Securities) Regulations 2008

#### I further report that:

The Board of Directors of the Company is duly constituted with proper balance of Executive Directors, Non Executive Directors and Independent Directors. The changes in the composition of the Board of Directors that took place during the period under review were carried out in compliance with the provisions of the Act.

Adequate notice is given to all directors to schedule the Board Meetings, agenda and detailed notes on agenda were sent in advance, and a system exists for seeking and obtaining further information and clarifications on the agenda items before the meeting and for meaningful participation at the meeting.

Majority decision is carried through while the dissenting members' views are captured and recorded as part of the minutes.

I further report that there are adequate systems and processes in the company commensurate with the size and operations of the company to monitor and ensure compliance with applicable laws, rules, regulations and guidelines.

I further report that during the audit period, the following specific events / actions having major bearing on the Company's in pursuance of the above referred laws, rules, regulations, guidelines, standards, etc. took place:

a) Availment of Credit Facilities aggregating up to Rs. 180.00 million from ICICI Bank Limited.





This report is to be read with our letter of even date which is annexed as **"Annexure- A"** and forms an integral part of this report.

FOR GOVIND JAISWAL & COMPANY (COMPANY SECRETARIES) ICSI Unique Code: S2018RJ576400 (PEER REVIEWED FIRM)



**CS GOVIND JAISWAL** PROPRIETOR C.P. NO – 19954 M. No. – 52310

#### UDIN - A052310E000799892

PEER REVIEW CERTIFICATE NO\_1309/2021

Date: 14/08/2023 Place: Jaipur

Note: The qualification, reservation or adverse remarks; if any, are stated at the relevant place(s).



# PS

Govind Jaiswal & Company Company Secretaries

#### **ANNEXURE-A**

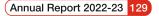
#### ANNEXURE TO THE SECRETARIAL AUDIT REPORT

To,

The Members VANKON MODULAR PRIVATE LIMITED S. No. 72 & 74, Gala No. 4 & 5, Ground Floor, Plot No. 22 Meghdoot Signature, Vasai Road –East, Thane, Mh-401208, India

Our report of even date is to be read along with this letter.

- 1. Maintenance of secretarial record is the responsibility of the management of the company. Our responsibility is to express an opinion on these secretarial records based on our audit.
- 2. We have followed the audit practices and processes as were appropriate to obtain reasonable assurance about the correctness of the contents of the Secretarial records. The verification was done on test basis to ensure that correct facts are reflected in secretarial records. We believe that the processes and practices, we followed provide a reasonable basis for our opinion.
- 3. We have not verified the correctness and appropriateness of financial records and Books of Accounts of the company.
- 4. Where ever required, we have obtained the Management representation about the compliance of laws, rules and regulations and happening of events etc.
- 5. The compliance of the provisions of Corporate and other applicable laws, rules, regulations, standards is the responsibility of management. Our examination was limited to the verification of procedures on test basis







6. The Secretarial Audit report is neither an assurance as to the future viability of the company nor of the efficacy or effectiveness with which the management has conducted the affairs of the company.

FOR GOVIND JAISWAL & COMPANY (COMPANY SECRETARIES) ICSI Unique Code: S2018RJ576400 (PEER REVIEWED FIRM)



**CS GOVIND JAISWAL** PROPRIETOR C.P. NO – 19954 M. No. – 52310

#### UDIN - A052310E000799892

PEER REVIEW CERTIFICATE NO\_1309/2021

Date: 14/08/2023 Place: Jaipur

Note: The qualification, reservation or adverse remarks; if any, are stated at the relevant place(s).





**Annexure-VIII** 

Govind Jaiswal & Company Company Secretaries

#### <u>CERTIFICATE ON CORPORATE GOVERNANCE OF VETO SWITCHGEARS AND CABLES LIMITED</u> <u>FOR THE YEAR ENDED 31ST MARCH, 2023</u>

To, The Members, Veto Switchgears and Cables Limited

I have examined the compliance of conditions of Corporate Governance by **Veto Switchgears and Cables Limited** for the year ended **31**<sup>st</sup>**March**, **2023** as stipulated in the Listing Agreement of the said Company with Stock Exchanges.

#### Management's Responsibility

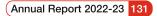
The Compliance of the conditions of Corporate Governance is the responsibility of the management. This responsibility includes the design, implementation and maintenance of internal control and procedures to ensure compliance with the conditions of the Corporate Governance stipulated in the Listing Regulations

#### **Our Responsibility**

My examination has been limited to procedures and implementations thereof adopted by the Company for ensuring compliance with the Corporate Governance. It is neither an audit nor an expression of opinion of the financial statements of the company.

#### Opinion

In my opinion and to the best of my information and according to the explanations given to me, I certify that the Company has complied with the conditions of Corporate Governance as stipulated in the above mentioned Listing Agreements.







I state that no investor grievances are pending for a period exceeding one month against the company as per the records maintained by the Shareholders / Investors Grievance Committee.

I further state such compliance is neither an assurance as to the future viability of the Company nor the efficiency or effectiveness with which the management has conducted the affairs of the Company.

**FOR GOVIND JAISWAL & COMPANY** (COMPANY SECRETARIES)

ICSI Unique Code: S2018RJ576400 (PEER REVIEWED FIRM)



#### **CS GOVIND JAISWAL** PROPRIETOR C.P. NO – 19954 M. No. – 52310

#### UDIN - A052310E000799661

PEER REVIEW CERTIFICATE NO\_1309/2021

Date: 14/08/2023 Place: Jaipur

> Email : csgovindjaiswal@gmail.com, cs.compliancek@gmail.com F-108, Bajrangbali Tower, Central Spine, Vidhayadhar Nagar, Jaipur-302039

132 Veto Switchgears and Cables Ltd.





**Annexure-IX** 

Govind Jaiswal & Company Company Secretaries

#### <u>CERTIFICATE OF NON - DISQUALIFICATION OF DIRECTORS OF VETO SWITCHGEARS AND</u> <u>CABLES LIMITED FOR THE YEAR ENDED 31ST MARCH, 2023</u>

(Pursuant to Regulation 34(3) and Schedule V Para C clause (10)(i) of the SEBI (Listing Obligations and Disclosure Requirements) Regulations, 2015)

This Certificate is being issued to the Members of **Veto Switchgears and Cables Limited**, bearing Corporate Identity Number (CIN) - L31401MH2007PLC171844, having its registered office address at 506, 5th Floor, Plot No. B-9 Landmark Building, New Link Road, Andheri (west) Mumbai MH 400058 **("the Company")** in terms of Regulation 34(3) read with Schedule V Para C Clause 10(i) of the Securities Exchange Board of India (Listing Obligation & Disclosure Requirements) Regulations, 2015 ("SEBI Listing Regulations").

In our opinion and to the best of our information and according to the verifications (including Directors Identification Number (DIN) status at the portal www.mca.gov.in) as considered necessary and from the verification of records and details available independently and those made available to us, by the Company and on the basis of representation received from the management of the Company, I hereby certify that none of the members of the Board of Directors of **M/s. Veto Switchgears and Cables Limited** have been debarred or disqualified from being appointed as directors of Companies.

S.No.	Name of Director	DIN	Designation	Date of Appointment
1.	Akshay Kumar Gurnani	06888193	Managing Director cum CEO	27/08/2014
2.	Narain Das Gurnani	01970599	Whole time Director cum CFO	24/05/2016
3.	Sanjeev Kumar Dass	09690317	Director	01/09/2022

Following is the list of Directors of the Company as on the date of issue of this certificate

Email : csgovindjaiswal@gmail.com, cs.compliancek@gmail.com F-108, Bajrangbali Tower, Central Spine, Vidhayadhar Nagar, Jaipur-302039

Annual Report 2022-23 133





### Govind Jaiswal & Company

Company Secretaries

S.No.	Name of Director	DIN	Designation	Date of Appointment
4.	Jyoti Gurnani	06953899	Director	27/08/2014
5.	Kanwar Jeet Singh	07813714	Director	06/05/2017
6.	Hari Krishan Motwani	08570545	Director	28/09/2019

#### FOR GOVIND JAISWAL & COMPANY

(COMPANY SECRETARIES) ICSI Unique Code: S2018RJ576400 (PEER REVIEWED FIRM)



#### **CS GOVIND JAISWAL** PROPRIETOR C.P. NO – 19954

M. No. – 52310

#### UDIN - A052310E000799782

PEER REVIEW CERTIFICATE NO\_1309/2021

Date: 14/08/2023 Place: Jaipur



**Annexure-X** 

#### Affirmation by Chairman

Declaration pursuant to SEBI (Listing Obligations and Disclosure Requirements) Regulations, 2015

To, The Board of Directors, Veto Switchgears and Cables Limited, 506, 5th Floor, Plot No. B-9, Landmark Building, New Link Road, Andheri (West), Mumbai

I, Akshay Kumar Gurnani, Chief Executive Officer of the Company do hereby confirm and declare that all Board Members and Senior Management Personnel of the Company have affirmed compliance with the Code of Conduct of the company for the financial year ended 31<sup>st</sup> March, 2023.

Place: Jaipur Date: 04/09/2023 Akshay Kumar Gurnani DIN: 06888193 Chief Executive Officer



#### Annexure-XI

#### <u>CEO'S/ CFO'S Certificate</u>

[Compliance Certificate pursuant to Regulation 17(8) and Part B of Schedule II of the SEBI (Listing Obligations and Disclosure Requirements) Regulations, 2015]

To, The Board of Directors, Veto Switchgears and Cables Limited,

#### We hereby certify to the Board of Directors of Veto switchgears and Cables Limited:-

- A. We have reviewed financial statements and the cash flow statement for the year ended 31<sup>st</sup> March, 2023 and that to the best of our knowledge and belief, certify that:
  - 1. These statements do not contain any materially untrue statement or omit any material fact or contain statements that might be misleading;
  - 2. These statements together present a true and fair view of the Company's affairs and are in compliance with existing accounting standards, applicable laws and regulations.
- B. There are, to the best of our knowledge and belief, no transactions entered into by the Company during the financial year 2022-2023 which are fraudulent, illegal or volatile of the Company's code of conduct.
- C. We are responsible for establishing and maintaining internal controls for financial reporting and we have evaluated the effectiveness of internal control systems of the Company pertaining to financial reporting and we have disclosed, to the Auditors and the Audit Committee, wherever applicable, deficiencies in the design or operation of internal controls, if any, of which they are aware and the steps we have taken or propose to take to rectify these deficiencies.
- D. We have indicated to the auditors and the Audit Committee, wherever applicable,
  - 1. significant changes in internal control over financial reporting during the year;
  - 2. Significant changes in accounting policies during the year and that the same have been disclosed in the notes to the financial statements; and
  - 3. instances of significant fraud of which we have become aware and the involvement therein, if any, of the management or any employee having a significant role in the Company's internal control system over financial reporting.

Place : Jaipur Date : 30/05/2023

> Akshay Kumar Gurnani (Managing Director & CEO) DIN : 06888193 PAN : AYOPG9890J

Narian Das Gurnani (Whole-time Director & CFO) DIN : 01970599 PAN : AERPG5958A



#### **INDEPENDENT AUDITOR'S REPORT**

To the Members of Veto Switchgears and Cables Limited

#### Report on the Audit of the Consolidated Financial Statements

#### Opinion

We have audited the accompanying consolidated financial statements of **Veto Switchgears and Cables Limited** (hereinafter referred to as the 'Holding Company") and its subsidiaries (Holding Company and its subsidiaries together referred to as "the Group"), which comprise the consolidated Balance Sheet as at March 31, 2023, and the consolidated statement of Profit and Loss (including other comprehensive income), the consolidated cash flows Statement the consolidated statement of changes in equity for the year then ended, and notes to the consolidated financial statements, including a summary of significant accounting policies (hereinafter referred to as "the consolidated financial statements").

In our opinion and to the best of our information and according to the explanations given to us, the aforesaid consolidated Ind AS financial statements give the information required by the Act in the manner so required and give a true and fair view in conformity with the accounting principles generally accepted in India of the consolidated state of affairs of the Group as at March 31, 2023, and their consolidated profit (including other comprehensive income), their consolidated cash flows and consolidated changes in equity for the year ended on that date.

#### **Basis for Opinion**

We conducted our audit in accordance with the Standards on Auditing (SAs) specified under section 143(10) of the Companies act, 2013. Our responsibilities under those Standards are further described in the Auditor's Responsibilities for the Audit of the Consolidated Financial Statements section of our report. We are independent of the Group in accordance with the Code of Ethics issued by ICAI together with the ethical requirements that are relevant to our audit of the Consolidated Financial Statements under the provisions of the Act and the rules made thereunder, and we have fulfilled our other ethical responsibilities in accordance with the provisions of the Companies Act, 2013. We believe that the audit evidence we have obtained is sufficient and appropriate to provide a basis for our opinion.

#### **Key Audit Matters**

Key audit matters are those matters that, in our professional judgment, were of most significance in our audit of the consolidated financial statements of the current period. These matters were addressed in the context of our audit of the consolidated financial statements as a whole, and in forming our opinion thereon, and we do not provide a separate opinion on these matters. During the course of our audit, we have determined that there are no key audit matters to communicate in our report.



## CAS&CO CHARTED ACCOUNTANTS

#### Information Other than the Financial Statements and Auditor's Report Thereon

The Holding Company's Board of Directors is responsible for the other information. The other information comprises the information included in the management discussion and analysis, Board's Report, Report on Corporate governance and Business Responsibility report but does not include the Consolidated Financial Statements, Standalone Financial Statements and our auditor's report thereon.

Our opinion on the Consolidated Financial Statements does not cover the other information and we do not express any form of assurance conclusion thereon.

In connection with our audit of the Consolidated Financial Statements, our responsibility is to read the other information and, in doing so, consider whether the other information is materially inconsistent with the Consolidated Financial Statements or our knowledge obtained during the course of our audit or otherwise appears to be materially misstated.

If, based on the work we have performed, we conclude that there is a material misstatement of this other information, we are required to report that fact. We have nothing to report in this regard.

## Responsibilities of Management and Those Charged with Governance for the Consolidated Financial Statements

The Holding Company's Board of Directors is responsible for the matters stated in section 134(5) of the Act with respect to the preparation and presentation of these consolidated financial statements in term of the requirements of the Companies Act, 2013 that give a true and fair view of the consolidated state of affairs (consolidated financial position), consolidated profit or loss (Consolidated financial performance including other comprehensive income), consolidated changes in equity and consolidated cash flows of the Group in accordance with the accounting principles generally accepted in India, including the Accounting Standards specified under section 133 of the Act. The respective Board of Directors of the companies included in the Group are responsible for maintenance of adequate accounting records in accordance with the provisions of the Act for safeguarding the assets of the Group and for preventing and detecting frauds and other irregularities; the selection and application of appropriate accounting policies; making judgments and estimates that are reasonable and prudent; and the design, implementation and maintenance of adequate internal financial controls, that were operating effectively for ensuring accuracy and completeness of the accounting records, relevant to the preparation and presentation of the financial statements that give a true and fair view and are free from material misstatement, whether due to fraud or error, which have been used for the purpose of preparation of the consolidated financial statements by the Directors of the Holding Company, as aforesaid.



## CAS&CO CHARTED ACCOUNTANTS

In preparing the consolidated financial statements, the respective Board of Directors of the companies included in the Group are responsible for assessing the ability of the Group to continue as a going concern, disclosing, as applicable, matters related to going concern and using the going concern basis of accounting unless management either intends to liquidate the Group or to cease operations, or has no realistic alternative but to do so.

The respective Board of Directors of the companies included in the Group are responsible for overseeing the financial reporting process of the Group.

#### Auditor's Responsibilities for the Audit of the Consolidated Financial Statements

- 1. Our objectives are to obtain reasonable assurance about whether the consolidated financial statements as a whole are free from material misstatement, whether due to fraud or error, and to issue an auditor's report that includes our opinion. Reasonable assurance is a high level of assurance, but is not a guarantee that an audit conducted in accordance with SAs will always detect a material misstatement when it exists. Misstatements can arise from fraud or error and are considered material if, individually or in the aggregate, they could reasonably be expected to influence the economic decisions of users taken on the basis of these consolidated financial statements.
- 2. As part of an audit in accordance with SAs, we exercise professional judgment and maintain professional skepticism throughout the audit. We also:
  - Identify and assess the risks of material misstatement of the consolidated financial statements, whether due to fraud or error, design and perform audit procedures responsive to those risks, and obtain audit evidence that is sufficient and appropriate to provide a basis for our opinion. The risk of not detecting a material misstatement resulting from fraud is higher than for one resulting from error, as fraud may involve collusion, forgery, intentional omissions, misrepresentations, or the override of internal control.
  - Obtain an understanding of internal control relevant to the audit in order to design audit procedures that are appropriate in the circumstances. Under section 143(3)(i) of the Companies Act, 2013, we are also responsible for expressing our opinion on whether the Group has adequate internal financial controls system in place and the operating effectiveness of such controls.
  - Evaluate the appropriateness of accounting policies used and the reasonableness of accounting estimates and related disclosures made by management.
  - Conclude on the appropriateness of management's use of the going concern basis of accounting and, based on the audit evidence obtained, whether a material uncertainty exists related to events or conditions that may cast significant doubt on the ability of the Group to continue as a going concern. If we conclude that a material uncertainty exists, we are required to draw attention in our auditor's report to the related disclosures in the consolidated financial statements or, if such disclosures are inadequate, to modify our opinion. Our conclusions are based on the audit evidence obtained up to the date of our auditor's report. However, future events or conditions may cause the Group to cease to continue as a going concern.





- Evaluate the overall presentation, structure and content of the consolidated financial statements, including the disclosures, and whether the consolidated financial statements represent the underlying transactions and events in a manner that achieves fair presentation.
- Obtain sufficient appropriate audit evidence regarding the financial information of the entities or business activities within the Group to express an opinion on the consolidated financial statements. We are responsible for the direction, supervision and performance of the audit of the financial statements of such entities included in the consolidated financial statements of which we are the independent auditors. For the other entities included in the consolidated financial statements, which have been audited by other auditors, such other auditors remain responsible for the direction, supervision and performance of the audits carried out by them. We remain solely responsible for our audit opinion.
- 3. We communicate with those charged with governance of the Holding Company and such other entities included in the consolidated financial statements of which we are the independent auditors regarding, among other matters, the planned scope and timing of the audit and significant audit findings, including any significant deficiencies in internal control that we identify during our audit.
- 4. We also provide those charged with governance with a statement that we have complied with relevant ethical requirements regarding independence, and to communicate with them all relationships and other matters that may reasonably be thought to bear on our independence, and where applicable, related safeguards.
- 5. From the matters communicated with those charged with governance, we determine those matters that were of most significance in the audit of the consolidated financial statements of the current period and are therefore the key audit matters. We describe these matters in our auditor's report unless law or regulation precludes public disclosure about the matter or when, in extremely rare circumstances, we determine that a matter should not be communicated in our report because the adverse consequences of doing so would reasonably be expected to outweigh the public interest benefits of such communication.

#### **Other Matters**

 We did not audit the financial statements of Veto Electricals Private Limited, Veto Led Lighting Private Limited, Veto Overseas Private FZE and Vankon Modular Private Limited included in the consolidated annual financial statements, whose financial statements reflect Group's share of total assets of Rs. 12,509.37 lakhs as at 31 March 2023, Group's share of total revenue of Rs. 9,785.11 lakhs, total net profit / (loss) of Rs. 645.11 lakhs, total comprehensive income of Rs. 831.30 lakhs for the year ended on that date and Group's share of net cash inflows of Rs. 425.27 lakhs for the year ended on that date, as considered in the consolidated Ind AS financial statements. These financial statements have been audited by other auditors whose reports have been furnished to us by the Management and our opinion on the consolidated financial statements, in so far as it relates to the amounts and disclosures included in respect of these subsidiaries and our report in terms of sub-sections (3) and (11) of Section 143 of the Act, in so far as it relates to the aforesaid subsidiaries, is based solely on the reports of the other auditors.





Our opinion on the consolidated Ind AS financial statements, and our report on other Legal and Regulatory Requirements below, is not modified in respect of the above matters with respect to our reliance on the work done and the reports of the other auditors.

#### **Report on Other Legal and Regulatory Requirements**

- 1. As required by Section 143(3) of the Act, we report, to the extent applicable, that:
  - a. We have sought and obtained all the information and explanations which to the best of our knowledge and belief were necessary for the purposes of our audit of the aforesaid consolidated financial statements.
  - b. In our opinion, proper books of account as required by law relating to preparation of the aforesaid consolidated financial statements have been kept so far as it appears from our examination of those books and the reports of the other auditors.
  - c. The Consolidated Balance Sheet, the Consolidated Statement of Profit and Loss, and the Consolidated Cash Flow Statement dealt with by this Report are in agreement with the relevant books of account maintained for the purpose of preparation of the consolidated financial statements.
  - d. In our opinion, the aforesaid consolidated financial statements comply with the Indian Accounting Standards specified under Section 133 of the Act.
  - e. On the basis of the written representations received from the directors of the Holding Company as on 31st March, 2023 taken on record by the Board of Directors of the Holding Company and the reports of the statutory auditors of its subsidiary companies, incorporated in India, none of the directors of the Group companies is disqualified as on 31st March, 2023 from being appointed as a director in terms of Section 164 (2) of the Act.
  - f. With respect to the adequacy of internal financial controls over financial reporting of the Group and the operating effectiveness of such controls, refer to our separate report in **Annexure A**.
  - g. With respect to the other matters to be included in the Auditor's Report in accordance with Rule 11 of the Companies (Audit and Auditor's) Rules, 2014, in our opinion and to the best of our information and according to the explanations given to us:
    - i. The Company has disclosed pending litigation in its financial statements (refer note no.3).
    - ii. The Group did not have any material foreseeable losses on long-term contracts including derivative contracts.
    - iii. There has been no delay in transferring amounts, required to be transferred, to the Investor Education and Protection Fund by the Holding Company and its subsidiary companies.





iv. (a) The respective Managements of the Company and its subsidiaries which are companies incorporated in India, whose financial statements have been audited under the Act, have represented to us that, to the best of their knowledge and belief, no funds (which are material either individually or in the aggregate) have been advanced or loaned or invested (either from borrowed funds or share premium or any other sources or kind of funds) by the Company or any of such subsidiaries to or in any other person or entity, including foreign entity ("Intermediaries"), with the understanding, whether recorded in writing or otherwise, that the Intermediary shall, directly or indirectly lend or invest in other persons or entities identified in any manner whatsoever by or on behalf of the Company or any of such subsidiaries ("Ultimate Beneficiaries") or provide any guarantee, security or the like on behalf of the Ultimate Beneficiaries.

(b) The respective Managements of the Company and its subsidiaries which are companies incorporated in India, whose financial statements have been audited under the Act, have represented to us that, to the best of their knowledge and belief, no funds (which are material either individually or in the aggregate) have been received by the Company or any of such subsidiaries from any person or entity, including foreign entity ("Funding Parties"), with the understanding, whether recorded in writing or otherwise, that the Company or any of such subsidiaries shall, directly or indirectly, lend or invest in other persons or entities identified in any manner whatsoever by or on behalf of the Funding Party ("Ultimate Beneficiaries") or provide any guarantee, security or the like on behalf of the Ultimate Beneficiaries.

(c) Based on the audit procedures that have been considered reasonable and appropriate in the circumstances performed by us on the Company and its subsidiaries which are companies incorporated in India whose financial statements have been audited under the Act, nothing has come to our notice that has caused us to believe that the representations under sub-clause (i) and (ii) of Rule 11(e), as provided under (a) and (b) above, contain any material misstatement.

- v. The dividend declared and paid by the Company during the year is in accordance with Section 123 of the Act.
- vi. Proviso to Rule 3(1) of the Companies (Accounts) Rules, 2014 for maintaining books of account using accounting software which has a feature of recording audit trail (edit log) facility is applicable to the Company with effect from April 1, 2023, and accordingly, reporting under Rule 11(g) of Companies (Audit and Auditors) Rules, 2014 is not applicable for the financial year ended March 31, 2023.

142 Veto Switchgears and Cables Ltd.



## CAS&CO CHARTED ACCOUNTANTS

- 2. In our opinion and according to the information and explanations given to us, the remuneration paid by the Company to its directors during the current year is in accordance with the provisions of Section 197 of the Act. The remuneration paid to any director is not in excess of the limit laid down under Section 197 of the Act. The Ministry of Corporate Affairs has not prescribed other details under Section 197(16) which are required to be commented upon by us.
- 3. With respect to the matters specified in paragraphs 3(xxi) and 4 of the Companies (Auditor's Report) Order, 2020 (the "Order"/ "CARO") issued by the Central Government in terms of Section 143(11) of the Act, to be included in the Auditor's report, according to the information and explanations given to us, and based on the CARO reports issued by us for the Company and its subsidiaries included in the consolidated financial statements of the Company, to which reporting under CARO is applicable, we report that there are no qualifications or adverse remarks in these CARO reports.

For C A S & Co Chartered Accountants Firm's Registration No. 111075W

**Ajad Mehata** Partner **Mem. No. 139040** UDIN : 23139040BGXSXG4597 Place : Mumbai Date : May 30, 2023





Annexure "A" to the Independent Auditor's Report of even date on the Consolidated Ind AS financial statements of Veto Switchgears and Cables Limited for the year ended 31st March 2023.

# Report on the Internal Financial Controls Over Financial Reporting under Clause (i) of Subsection 3 of Section 143 of the Companies Act, 2013 ("the Act")

In conjunction with our audit of the consolidated financial statements of the Company as of and for the year ended March 31, 2023, we have audited the internal financial controls over financial reporting of **Veto Switchgears and Cables Limited** (hereinafter referred to as the "Company") and its subsidiary companies, which are companies incorporated in India, as of that date.

# Management's Responsibility for Internal Financial Controls

The Boards of Directors of the Company and its subsidiary companies, which are companies incorporated in India, are responsible for establishing and maintaining internal financial controls based on the internal control over financial reporting criteria established by the respective Companies considering the essential components of internal control stated in the Guidance Note on Audit of Internal Financial Controls Over Financial Reporting issued by the Institute of Chartered Accountants of India (the "ICAI"). These responsibilities include the design, implementation and maintenance of adequate internal financial controls that were operating effectively for ensuring the orderly and efficient conduct of its business, including adherence to the respective company's policies, the safeguarding of its assets, the prevention and detection of frauds and errors, the accuracy and completeness of the accounting records, and the timely preparation of reliable financial information, as required under the Act.

# Auditor's Responsibility

Our responsibility is to express an opinion on the internal financial controls over financial reporting of the Company and its subsidiary companies, which are companies incorporated in India, based on our audit. We conducted our audit in accordance with the Guidance Note on Audit of Internal Financial Controls Over Financial Reporting (the "Guidance Note") issued by the Institute of Chartered Accountants of India ("ICAI") and the Standards on Auditing, prescribed under Section 143(10) of the Companies Act, 2013, to the extent applicable to an audit of internal financial controls. Those Standards and the Guidance Note require that we comply with ethical requirements and plan and perform the audit to obtain reasonable assurance about whether adequate internal financial controls over financial reporting was established and maintained and if such controls operated effectively in all material respects.



# CAS&CO CHARTED ACCOUNTANTS

Our audit involves performing procedures to obtain audit evidence about the adequacy of the internal financial controls system over financial reporting and their operating effectiveness. Our audit of internal financial controls over financial reporting included obtaining an understanding of internal financial controls over financial reporting, assessing the risk that a material weakness exists, and testing and evaluating the design and operating effectiveness of internal control based on the assessed risk. The procedures selected depend on the auditor's judgement, including the assessment of the risks of material misstatement of the financial statements, whether due to fraud or error.

We believe that the audit evidence we have obtained is sufficient and appropriate to provide a basis for our audit opinion on the internal financial controls system over financial reporting of the Company and its subsidiary companies, which are companies incorporated in India.

# Meaning of Internal Financial Controls over Financial Reporting

A company's internal financial control over financial reporting is a process designed to provide reasonable assurance regarding the reliability of financial reporting and the preparation of financial statements for external purposes in accordance with generally accepted accounting principles. A company's internal financial control over financial reporting includes those policies and procedures that (1) pertain to the maintenance of records that, in reasonable detail, accurately and fairly reflect the transactions and dispositions of the assets of the company; (2) provide reasonable assurance that transactions are recorded as necessary to permit preparation of financial statements in accordance with generally accepted accounting principles, and that receipts and expenditures of the company are being made only in accordance with authorisations of management and directors of the company; and (3) provide reasonable assurance regarding prevention or timely detection of unauthorised acquisition, use, or disposition of the company's assets that could have a material effect on the financial statements.

# Inherent Limitations of Internal Financial Controls over Financial Reporting

Because of the inherent limitations of internal financial controls over financial reporting, including the possibility of collusion or improper management override of controls, material misstatements due to error or fraud may occur and not be detected. Also, projections of any evaluation of the internal financial controls over financial reporting to future periods are subject to the risk that the internal financial control over financial reporting may become inadequate because of changes in conditions, or that the degree of compliance with the policies or procedures may deteriorate.





# Opinion

In our opinion and to the best of our information and according to the explanations given to us, the Company and its subsidiary companies, which are companies incorporated in India, have, in all material respects, an adequate internal financial controls system over financial reporting and such internal financial controls over financial reporting were operating effectively as at March 31, 2023, based on the internal financial control over financial reporting criteria established by the respective companies considering the essential components of internal control stated in the Guidance Note on Audit of Internal Financial Controls Over Financial Reporting issued by the ICAI.

## **Other Matters**

Our aforesaid report under Section 143(3)(i) of the Act on the adequacy and operating effectiveness of the internal financial controls over financial reporting insofar as it relates to 3 subsidiary companies incorporated in India, is based on the corresponding reports of the auditors of such companies incorporated in India.

For C A S & Co Chartered Accountants Firm's Registration No. 111075W

> Place : Mumbai Date : May 30, 2023

**Ajad Mehata** Partner **Mem. No. 139040** UDIN : 23139040BGXSXG4597



#### Veto Switchgears and Cables Limited Consolidated Balance Sheet as at 31st March, 2023

Consolidat	ed Balance Sheet as at 31st	: March, 2023	(Rs. In Lakhs)
Particulars	Notes	As at 31st March, 2023	As at 31st March, 2022
ASSETS			
Non-Current Assets			
Property, Plant and Equipment	3A	2,659.68	2,740.31
Capital work in progress	3B	652.42	259.86
Other Intangible assets	3C	-	-
Investment Property	3D	1,340.38	1,366.39
Right of Use Assets	3E	49.68	144.88
Goodwill on Consolidation	3C	0.11	0.11
Financial Asset			
Investments	4	0.76	0.76
Other financial assets	5	269.48	288.02
Deferred tax asset (net)	6	339.86	290.81
Total Non-Current Assets		5,312.37	5,091.13
Current Assets			
Inventories	7	10,488.18	12,222.04
<u>Financial Asset</u>		10,100110	,
Trade receivables	8	13,859.19	11,893.36
Cash and cash equivalents	9	1,524.87	945.04
		,	
Other Current Asset	10	942.16	710.24
Total Current Assets		26,814.40	25,770.68
TOTAL ASSETS		32,126.76	30,861.81
EQUITY AND LIABLITIES			
Shareholders' Funds			
Equity Share capital	11	1.911.50	1,911.50
Other Equity		21,376.85	19,351.80
Equity attributable to Owners of the Company		23,288.35	21,263.29
Non-Controlling interests		89.08	68.46
Total Equity		23,377.43	21,331.76
			_ ,,
Non-current Liabilities			
Financial liabilities	10		
Borrowings	12	1,046.98	357.00
Lease liabilities	13	35.94	61.53
Other financial liabilities	14	420.62	563.95
Provisions	15	205.19	180.71
Total Non-current Liabilities		1,708.72	1,163.19
Current Liabilities			
Financial liabilities			
Borrowings	16	3,245.32	4,213.04
Trade payables	17		
<ul> <li>Due to micro and small enterprises</li> </ul>		1,190.97	1,162.41
- Due to Others		1,404.26	2,268.24
Lease liabilities	13	10.60	61.74
Other financial liabilities	18	331.70	191.36
Other current liabilities	19	705.38	187.52
Provisions	15	16.31	16.78
Income tax liabilities (net)	20	136.07	265.77
Total Current Liabilities		7,040.61	8,366.86
TOTAL EQUITY AND LIABLITIES		32,126.76	30,861.81
	-4		,
Notes 1 to 44 form an integral part of the consolidate This is the Balance Sheet referred to in our audit report			
For C A S & Co	For and on behalf of the Bo		
Chartered Accountants	Veto Switchgears and Cables	Limited	
Firm Registration No. 111075W			
Ajad Mehata	Akshay Kumar Gurnani	Narain Das Gurnani	
Partner	Managing Direcor & CEO	Whole Time Director & CFO	)
Membership No. : 139040	DIN : 06888193	DIN : 01970599	
	2		
Place: Mumbai	Place: Jaipur	Varsha Ranee Choudhary	
	-		
Date : 30.05.2023	Date : 30.05.2023	Company Secretary	



Consolidated Statement of Profit and Loss for the year ended 31st March, 2023

		Year ended	(Rs. In Lakhs) Year ended
Particulars	Notes	31st March, 2023	31st March. 2022
INCOME			
Revenue from operation	21	29,110.69	26,724.00
Other income	22	440.40	314.46
Total Revenue		29,551.09	27,038.46
EXPENSES	22	11 000 05	11 500 00
Cost of materials consumed	23	11,292.65	11,568.32
Purchases of stock-in-trade	24	8,746.97	8,783.61
Changes in inventories of finished goods and stock in trade	25	1,417.24	(714.81)
Employee benefits expense	26	1,886.45	1,647.89
Finance costs	27	478.24	395.05
Depreciation and amortisation expense	28	282.13	333.40
Other expenses	29	2,405.87	2,045.38
		26,509.54	24,058.83
Profit before tax and Share of Profit of an Associate		3,041.54	2,979.63
Share of Profit of an Associate			-
Profit before tax		3,041.54	2,979.63
Tax expense/ (credit)			
- Current tax		912.80	964.94
- Tax for earlier years		134.21	49.76
- Deferred tax liability / (asset)		(50.83)	(54.04)
		996.18	960.66
Profit for the year (A)		2,045.36	2,018.96
Other comprehensive income (OCI)			
Items not to be reclassified subsequently to profit or loss :			
'- Re-measurement gains / (Loss) on defined benefits plans		6.95	10.13
- Income tax effect on above		(1.78)	(2.60)
Items that will be reclassified to Profit or Loss		( ) , , , , , , , , , , , , , , , , , ,	
Exchange Difference in translating the financial statement of for	reign operations	186.19	65.88
Other comprehensive income for the year, net of tax (B)			
		191.37	73.42
Total comprehensive income for the year (A+B)		2,236.74	2,092.38
Net Profit attributable to			
Owners of equity		2,024.74	2,001.73
Non Controlling Interest		20.62	17.23
Total Comprehensive Income attributable to		20.02	11.20
Owners of Equity		2,216.12	2.075.15
Non Controlling Interest		2,210.12	2,075.15
Non Controlling Interest		20.02	17.23
Earnings per equity share	30		
(Nominal value of share Rs.10 (PY Rs.10)			
- Basic		10.70	10.56
- Diluted		10.70	10.56
Notes 1 to 44 form an integral part of the consolidated fina This is the Balance Sheet referred to in our audit report of even			
For C A S & Co	For and on behalf of the B	loard	
Chartered Accountants			
	Veto Switchgears and Cable	s Limited	
Firm Registration No. 111075W			
Ajad Mehata	Akshay Kumar Gurnani	Narain Das Gurnani	
Partner	Managing Direcor & CEO	Whole Time Director & CFO	
Membership No. : 139040	DIN : 06888193	DIN : 01970599	
memberalih no 133040	DIN . 00000 193	UIU . UIUUUUU	
Diago, Mumhoi	Place: Jaipur	Varsha Ranee Choudhary	
Place: Mumbai		varsna Rance onouanary	



#### Veto Switchgears and Cables Limited Consolidated Cash Flow Statement For the year ended 31st March, 2023

	-		(Rs. In Lakhs)
Particulars		Year ended	Year ended
		31st March, 2023	31st March, 2022
A. Cash flow from operating activities		2 044 54	2 070 62
Net profit before taxation		3,041.54	2,979.63
Adjustments for:		000.40	000.40
Depreciation and amortisation expense		282.13	333.40
Profit on sale of fixed assets		(0.15)	(10.33
Finance costs		478.24	395.05
Interest income		(2.86)	(3.09
Rent received		(90.11)	(89.72
Remeasurement of defined benefit plans as per actuarial valuation		6.95	10.13
Provision for expected credit loss on trade receivables		72.34	101.91
Sundry balances written off		4.41	31.64
Operating profit before working capital changes (A)		3,792.49	3,748.62
Adjustments for changes in working capital:			
Decrease / (increase) in trade receivables		(2,038.16)	(2,933.46)
Decrease / (increase) in inventories		1,733.86	(1,014.25)
Decrease / (increase) in other financial assets		14.13	(76.83)
Decrease / (increase) in other assets		(231.93)	17.64
(Decrease) / Increase in provisions		24.01	19.16
(Decrease) / Increase in trade and other payables		(835.42)	227.63
(Decrease) / Increase in other financial liabilities		(3.00)	66.50
(Decrease) / Increase in other current liabilities		517.97	0.34
Cash generated from / (used in) operations		2,973.95	55.36
Direct taxes paid		(1,176.71)	(847.70)
Net cash flow from operating activities	(A)	1,797.24	(792.34
B. Cash flow from investing activities			
Purchase of property, plant and equipment (including capital work in p	progress) and Investment Property	(500.89)	(127.06)
Sale of property, pland and equipments	logress) and investment roperty	0.40	15.39
Rent received		90.11	89.72
Interest received		2.86	
	( <b>B</b> )		3.09
Net cash flow from / (used in) investment activities	(B)	(407.51)	(18.86)
C. Cash Flow from Financing Activities		700 54	044.47
Proceeds from long-term borrowings		730.51	341.17
Repayment of long-term borrowings		(40.54)	(23.20)
Proceeds from short-term borrowings (net)		(967.72)	750.48
Payment of lease liabilities		(54.32)	(61.12)
Dividend paid		(191.15)	(191.15)
Interest paid		(472.87)	(384.67)
Net cash flow from / (used in) financing activities	(C)	(996.09)	431.52
Net increase / (decrease) in cash and cash equivalents	(A+B+C)	393.64	(379.69
Foreign Currency Translation Reserve		186.19	65.88
Cash and cash equivalents at the beginning of the year		945.04	1,258.86
On acquisition of subsidiary		-	-
Cash and cash equivalents at the end of the year		1,524.87	945.04

Annual Report 2022-23 149



#### Consolidated Cash Flow Statement For the year ended 31st March, 2023

			(Rs. In Lakhs)
Particulars		Year ended	Year ended
		31st March, 2023	31st March, 2022
Components of cash and cash equivalents con	sidered only for the purpose of cash flow sta	tement	
Cash on hand		25.10	22.35
Balances with bank on current account		1,499.77	922.69
		1,524.87	945.04
For C A S & Co	For and on behalf of the Boa	ard	
Chartered Accountants	Veto Switchgears and Cables L	limited	
Firm Registration No. 111075W Ajad Mehata Partner Membership No. : 139040	Akshay Kumar Gurnani Managing Direcor & CEO	<b>Narain Das Gurnani</b> Whole Time Director a	& CFO
	DIN : 06888193	DIN : 01970599	
Place: Mumbai	Place: Jaipur	Varsha Ranee Chou	dhary
Date : 30.05.2023	Date : 30.05.2023	Company Secretary	



#### Consolidated Statement of Changes in Equity for the year ended 31st March, 2023

A) Equity share capital

Particulars	Number	(Rs. In Lakhs)
Equity shares of Rs. 10 each issued, subscribed and paid		
As at 31st March 2021	1,91,14,955	1,911.50
Issue of equity shares	-	-
As at 31st March 2022	1,91,14,955	1,911.50
Issue of equity shares	-	-
As at 31st March 2023	1,91,14,955	1,911.50

#### Current reporting period

Balance at the beginning of the current reporting period	Changes in Equity Share Capital due to prior period errors	Retained balance at the beginning of the current reporting period	Changes in Equity share capital during the curent year	Balance at the end of the current reporting period
1,911.50	-	1,911.50	-	1,911.50

#### Previous reporting period

Balance at the beginning of the previous reporting period	Changes in Equity Share Capital due to prior period errors		Changes in Equity share capital during the previous year	Balance at the end of the previous reporting period
1,911.50	-	1,911.50	-	1,911.50

#### B) Other equity

		R	eserves and s	urplus		Other comp	rehensive income	
Particulars	Securities premium reserve	Statutory Reserve	Retained earnings	Capital Reserve	Capital Reserve on Consolidation	Foreign Currency Translation Reserve	Re-measurement gains / (losses) on defined benefits plans	Total equity attributable to equity holders
As at 31st March 2021	2,424.33	88.80	12,517.32	1,912.50	114.79	374.09	35.97	17,467.80
Total comprehensive income for the year	-	-	2,001.74	-		65.88	7.54	2,075.15
Dividend Paid		0.70	(191.15)					(191.15)
Transfer to Statutory Reserves	-	0.73	(0.73)	-		-	-	(0.00)
As at 31st March 2022	2,424.33	89.53	14,327.18	1,912.50	114.79	439.96	43.50	19,351.80
Total comprehensive income for the year	-	-	2,024.85	-		186.19	5.17	2,216.21
Dividend Paid			(191.15)					(191.15)
Transfer to Statutory Reserves	-	0.73	(0.73)	-		-	-	(0.00)
As at 31st March 2023	2,424.33	90.26	16,160.14	1,912.50	114.79	626.15	48.67	21,376.85

#### Description of nature and purpose of reserve

#### **Securities Premium Reserve**

Securities Premium Reserve is used to record the premium on issue of shares. The reserve is utilised in accordance with the provisions of the Act.

#### Statutory Reserve

Statutory reserves represents surplus allocated as statutory reserve according to the Articles of Association and Article 8 of the Memorandum of Incorporation (modified) of one of the Subsidiary companies, viz. Veto Overseas Private FZE and prevelant law for establishments in Ajman Free Zone, Ajman, U.A.E.

#### **Retained Earnings**

Retained Earnings represents surplus/accumulated earnings of the Company and are available for distribution to shareholders.

#### (Gain / (loss) on fair value of defined benefit plans)

The Company has recognised remeasurement gains/ (loss) on defined benefit plans in OCI. These changes are accumulated within the OCI reserve within other equity. The Group transfers amounts from this reserve to retained earnings when the relevant obligations are derecognised.

#### **Capital Reserve**

Capital Reserve represents reserves of the Company on the forfeiture of the upfront subscription amount received on the share warrants, on non-excercise of option before the due date to convert such warrants into equity shares. The reserve is utilised in accordance with the provisions of the Act.

Annual Report 2022-23 151

(Rs. In Lakhs)





#### Consolidated Statement of Changes in Equity for the year ended 31st March, 2023

Foreign Currency Translation Reserve

Foreign Currency Translation Reserve represents accumulated gain/ (loss) on remeasuring the financial statements of the foreign entity presented in foreign currency (AED) into the reporting currency of parent company (INR).

This is the Statement of Changes in Equity referred to in our audit report of even date

For C A S & Co. Chartered Accountants Firm Registration No. 111075W

Akshay Kumar Gurnani Managing Direcor & CEO

For and on behalf of the Board of Directors Veto Switchgears and Cables Limited

> Narain Das Whole Time Director & CFO DIN : 01970599

Place: Jaipur Date: 30.05.2023

DIN: 06888193

Varsha Ranee Choudhary Company Secretary

Ajad Mehata Partner Membership No. : 139040

Place: Mumbai Date: 30.05.2023



# Notes to consolidated financial statements as at and for the year ended 31 March 2023

## Note 1 Corporate Information

Veto Switchgears and Cables Limited (the Company) is a listed public company domiciled in India and incorporated under the provisions of the Companies Act, 1956. The Compay has its manufacturing unit at Haridwar. The Company is engaged in manufacturing of wires & cables, electrical accessories & also deals in LED lighting, CFL & Fans.

The Company along with its subsidiaries its associates and its joint venture has been collectively hereinafter referred to as "the Group".

## Note 2.1 Significant Accounting Policies

# i. Basis of Preparation of Consolidated Financial Statements

The financial statements of the Group have been prepared to comply in all material respects with the Indian Accounting Standards ("Ind AS") notified under the Companies (Accounting Standards) Rules, 2015 read together with the company (Indian Accounting standards) rules, 2015 (as ammended).

The financial statements have been prepared under the historical cost convention with the exception of certain financial assets and liabilities which have been measured at fair value, on an accrual basis of accounting.

All the assets and liabilities have been classified as current and non-current as per normal operating cycle of the Company and other criteria set out in as per the guidance set out in Schedule III to the Act. Based on nature of services, the Company ascertained its operating cycle as 12 months for the purpose of current and non-current classification of asset and liabilities.

The Company's financial statements are reported in Indian Rupees, which is also the Company's functional currency, and all values are rounded to the nearest Rupees, except when otherwise indicated.

## ii. Principles of Consolidation

The financial statements have been prepared on the following basis:

a) The financial statements of the Company and its subsidiary companies have been consolidated on a line by line basis by adding together the book values of like items of assets, liabilities, income and expenses, after eliminating intra-group balances / transactions and elimination of resulting unrealized profits / losses in accordance with Indian Accounting Standard ('Ind AS') - 110 'Consolidated Financial Statements' notified by the Companies (Accounting Standards) Rules, 2006 read with Rule 7 to the Companies (Accounts) Rules 2014 in respect of Section 133 of the Companies Act, 2013.



- b) Goodwill on consolidation represents the excess of cost of acquisition at each point of time of making the investment in the subsidiary Group's share in the net worth of a subsidiary, as per Indian Accounting Standard (Ind AS) 110 "Consolidated Financial Statements". For this purpose, the Group's share of net worth is determined on the basis of the latest financial statements, prior to the acquisition, after making necessary adjustments for material events between the date of such financial statements and the date of respective acquisition. Capital reserve on consolidation represents negative goodwill arising on consolidation. In the event of cessation of operations of a subsidiary, the unimpaired goodwill is written offfully.
- c) Minority interest in net profits or losses of consolidated subsidiaries for the year is identified and adjusted against the income or loss in order to arrive at the net income or loss attributable to the shareholders of the Company. Minority interest in the net assets of consolidated subsidiaries consists of the amount of equity attributable to the minority shareholders at the dates on which investments are made by the Company in the subsidiary companies and further movements in their share in the equity, subsequent to the dates of initial investments as stated above. Their share of net assets is identified and presented in the Consolidated Balance Sheet separately. Where accumulated losses attributable to the minorities, the same is accounted for by the Holding Company.
- d) Financial statements are prepared using uniform policies for like transaction and other events in similar circumstances and are presented, to the extent possible, in the same manner as the Company's separate financial statements.
- e) Notes to the financial statements represent notes involving items which are considered material and are accordingly disclosed. Materiality for the purpose is assessed in relation to the information contained in the financial statements. Further, additional statutory information disclosed in separate financial statements of the subsidiary and / or a parent having no bearing on the true and fair view of the financial statements has not been disclosed in these financial statements.
- f) The gains / losses in respect of part dilution of stake in subsidiary companies pursuant to issue of additional shares to minority shareholders are recognized directly in capital reserve under Reserves and surplus in the Balance Sheet. The gains / losses in respect of part divestment of stake in subsidiary companies pursuant to sale of shares by the Holding Company are recognized in the Statement of Profit and Loss.

# iii. Accounting Estimates

The preparation of the financial statements, in conformity with the Ind AS, requires the management to make estimates and assumptions that affect the application of accounting policies and the reported amounts of assets and liabilities and disclosure of contingent liabilities as at the date of financial statements and the results of operation during the reported period. Although these estimates are based upon management's best knowledge of current events and actions, actual results could differ from these estimates which are recognised in the period in which they are determined.



# **Estimates and assumptions**

The key assumptions concerning the future and other key sources of estimation uncertainty at the reporting date, that have a significant risk of causing a material adjustment to the carrying amounts of assets and liabilities within the next financial year. The Company based its assumptions and estimates on parameters available when the financial statements were prepared. Existing circumstances and assumptions about future developments, however, may change due to market changes or circumstances arising that are beyond the control of the Company. Such changes are reflected in the financial statements in the period in which changes are made and, if material, their effects are disclosed in the notes to the financial statements.

## **Deferred tax assets**

In assessing the realisability of deferred income tax assets, management considers whether some portion or all of the deferred income tax assets will not be realized. The ultimate realization of deferred income tax assets is dependent upon the generation of future taxable income during the periods in which the temporary differences become deductible. Management considers the scheduled reversals of deferred income tax liabilities, projected future taxable income, and tax planning strategies in making this assessment. Based on the level of historical taxable income and projections for future taxable income over the periods in which the deferred income tax assets are deductible, management believes that the Company will realize the benefits of those deductible differences. The amount of the deferred income tax assets considered realizable, however, could be reduced in the near term if estimates of future taxable income during the carry forward period are reduced.

# **Defined benefit plans**

The cost and present value of the gratuity obligation and compensated absences are determined using actuarial valuations. An actuarial valuation involves making various assumptions that may differ from actual developments in the future. These include the determination of the discount rate, future salary increases, attrition rate and mortality rates. Due to the complexities involved in the valuation and its long-term nature, a defined benefit obligation is highly sensitive to changes in these assumptions. All assumptions are reviewed at each reporting date.

## Impairment of Receivables

The impairment provisions of financial receivables based on the assumptions about risk of default and expected loss rates.

# iii. Property, Plant and Equipment

Property, Plant and Equipment are stated at cost of acquisition including attributable interest and finance costs, if any, till the date of acquisition/ installation of the assets less accumulated depreciation and accumulated impairment losses, if any. Subsequent expenditure relating to Property, Plant and Equipment is capitalised only when it is probable that future economic benefits associated with the item will flow to the Company and the cost of the item can be measured reliably. All other repairs and maintenance costs are charged to the Statement of Profit and Loss as incurred. The cost and related accumulated depreciation are eliminated from the financial statements, either on disposal or when retired from active use and the resultant gain or loss are recognised in the Statement of Profit and Loss.



Capital work-in-progress, representing expenditure incurred in respect of assets under development and not ready for their intended use, are carried at cost.

On transition to Ind AS, the Company has opted to continue with the carrying values measured under the previous GAAP as at 1 April 2016 of its Property, Plant and Equipment and use that carrying value as the deemed cost.

# iv. Intangible Assets

Costs relating to acquisition of trademarks are capitalised as "Intangible Assets"

On transition to Ind AS, the Company has opted to continue with the carrying values measured under the previous GAAP as at 1st April 2016 of its Intangible Assets and used that carrying value as the deemed cost.

# v. Depreciation/Amortisation

Depreciation/amortisation is provided:

Depreciable amount for assets is the cost of an asset, or other amount substituted for cost, less its estimated residual value. Depreciation on Property,Plant & Equipment of the company has been provided as per the Written Down value method as per the useful lives of the respective Property,Plant & Equipment in the manner as prescribed by Schedule II of the Act. Leasehold improvements are written off over the noncancellable period of lease. Leasehold land have not been amortised being a perpetual in nature. Goodwill & Trade marks has been amortized over a period of five years.

# vi. Financial Instruments

A financial instrument is any contract that gives rise to a financial asset of one entity and a financial liability or equity instrument of another entity.

## a) Financial Assets

# **Initial Recognition**

In the case of financial assets, not recorded at fair value through profit or loss (FVPL), financial assets are recognised initially at fair value plus transaction costs that are directly attributable to the acquisition of the financial asset. Purchases or sales of financial assets that require delivery of assets within a time frame established by regulation or convention in the market place (regular way trades) are recognised on the trade date, i.e., the date that the Company commits to purchase or sell the asset.

## **Subsequent Measurement**

For purposes of subsequent measurement, financial assets are classified in following categories:

# **Financial Assets at Amortised Cost**

Financial assets are subsequently measured at amortised cost if these financial assets are held within a business model with an objective to hold these assets in order to collect contractual cash flows and the contractual terms of the financial asset give rise on specified dates to cash flows that are solely payments of principal and interest on the principal amount outstanding. Interest income from these financial assets is included in finance income using the effective interest rate ("EIR") method. Impairment gains or losses arising on these assets are recognised in the Statement of Profit and Loss.



# Financial Assets Measured at Fair Value

Financial assets are measured at fair value through OCI if these financial assets are held within a business model with an objective to hold these assets in order to collect contractual cash flows or to sell these financial assets and the contractual terms of the financial asset give rise on specified dates to cash flows that are solely payments of principal and interest on the principal amount outstanding. Movements in the carrying amount are taken through OCI, except for the recognition of impairment gains or losses, interest revenue and foreign exchange gains and losses which are recognised in the Statement of Profit and Loss.

Financial asset not measured at amortised cost or at fair value through OCI is carried at FVPL.

On transition to Ind AS, the Company has opted to continue with the carrying values measured under the previous GAAP as at 1st April 2016 of its equity investments in subsidiaries and used that carrying value as the deemed cost of these investments on the date of transition i.e. 1st April 2016.

## Impairment of Financial Assets

In accordance with Ind AS 109, the Company applies the expected credit loss ("ECL") model for measurement and recognition of impairment loss on financial assets and credit risk exposures.

The Company follows 'simplified approach' for recognition of impairment loss allowance on trade receivables. Simplified approach does not require the Company to track changes in credit risk. Rather, it recognises impairment loss allowance based on lifetime ECL at each reporting date, right from its initial recognition.

For recognition of impairment loss on other financial assets and risk exposure, the Company determines that whether there has been a significant increase in the credit risk since initial recognition. If credit risk has not increased significantly, 12-month ECL is used to provide for impairment loss. However, if credit risk has increased significantly, lifetime ECL is used. If, in a subsequent period, credit quality of the instrument improves such that there is no longer a significant increase in credit risk since initial recognition, then the entity reverts to recognising impairment loss allowance based on 12-month ECL.

ECL is the difference between all contractual cash flows that are due to the group in accordance with the contract and all the cash flows that the entity expects to receive (i.e., all cash shortfalls), discounted at the original EIR. Lifetime ECL are the expected credit losses resulting from all possible default events over the expected life of a financial instrument. The 12-month ECL is a portion of the lifetime ECL which results from default events that are possible within 12 months after the reporting date.

ECL impairment loss allowance (or reversal) recognised during the period is recognised as income/ expense in the Statement of Profit and Loss.

# **De-recognition of Financial Assets**

The Company de-recognises a financial asset only when the contractual rights to the cash flows from the asset expire, or it transfers the financial asset and substantially all risks and rewards of ownership of the asset to another entity.



If the Company neither transfers nor retains substantially all the risks and rewards of ownership and continues to control the transferred asset, the Company recognizes its retained interest in the assets and an associated liability for amounts it may have to pay.

If the Company retains substantially all the risks and rewards of ownership of a transferred financial asset, the Company continues to recognise the financial asset and also recognises a collateralised borrowing for the proceeds received.

# b) Equity Instruments and Financial Liabilities

Financial liabilities and equity instruments issued by the Company are classified according to the substance of the contractual arrangements entered into and the definitions of a financial liability and an equity instrument.

# Equity Instruments

An equity instrument is any contract that evidences a residual interest in the assets of the Company after deducting all of its liabilities. Equity instruments which are issued for cash are recorded at the proceeds received, net of direct issue costs. Equity instruments which are issued for consideration other than cash are recorded at fair value of the equity instrument.

# **Financial Liabilities**

# 1) Initial Recognition

Financial liabilities are classified, at initial recognition, as financial liabilities at FVPL, loans and borrowings and payables as appropriate. All financial liabilities are recognised initially at fair value and, in the case of loans and borrowings and payables, net of directly attributable transaction costs.

# 2) Subsequent Measurement

The measurement of financial liabilities depends on their classification, as described below:

# **Financial liabilities at FVPL**

Financial liabilities at FVPL include financial liabilities held for trading and financial liabilities designated upon initial recognition as at FVPL. Financial liabilities are classified as held for trading if they are incurred for the purpose of repurchasing in the near term. Gains or losses on liabilities held for trading are recognised in the Statement of Profit and Loss.

# Financial liabilities at amortised cost

After initial recognition, interest-bearing loans and borrowings are subsequently measured at amortised cost using the EIR method. Any difference between the proceeds (net of transaction costs) and the settlement or redemption of borrowings is recognised over the term of the borrowings in the Statement of Profit and Loss.

Amortised cost is calculated by taking into account any discount or premium on acquisition and fees or costs that are an integral part of the EIR. The EIR amortisation is included as finance costs in the Statement of Profit and Loss.



# 3) De-recognition of Financial Liabilities

Financial liabilities are de-recognised when the obligation specified in the contract is discharged, cancelled or expired. When an existing financial liability is replaced by another from the same lender on substantially different terms, or the terms of an existing liability are substantially modified, such an exchange or modification is treated as de-recognition of the original liability and recognition of a new liability. The difference in the respective carrying amounts is recognised in the Statement of Profit and Loss.

## c) Offsetting Financial Instruments

Financial assets and financial liabilities are offset and the net amount is reported in the Balance Sheet if there is a currently enforceable legal right to offset the recognised amounts and there is an intention to settle on a net basis to realise the assets and settle the liabilities simultaneously.

## vii. Inventories

Inventories are valued as follows:

- a. Finished Goods are valued at lower of cost or net realisable value\*.
- b. Raw Materials are valued at lower of cost or net realisable value\*\*.
- c. Packing Materials are valued at cost or net realizable value\*\*.
- d. Stock in Trade is valued at lower of cost or net realisable value\*\*.

\* Cost is arrived at on retail method.

\*\* Cost is arrived at on weighted average cost method.

# viii. Employee Benefits

# a. Defined Contribution Plan

Contributions to defined contribution schemes such as provident fund, employees' state insurance, labour welfare are charged as an expense based on the amount of contribution required to be made as and when services are rendered by the employees. The above benefits are classified as Defined Contribution Schemes as the Company has no further obligations beyond the monthly contributions.

## b. Defined Benefit Plan

The Company also provides for gratuity which is a defined benefit plan, the liabilities of which is determined based on valuations, as at the balance sheet date, made by an independent actuary using the projected unit credit method. Re-measurement, comprising of actuarial gains and losses, in respect of gratuity are recognised in the OCI, in the period in which they occur. Re-measurement recognised in OCI are not reclassified to the Statement of Profit and Loss in subsequent periods. Past service cost is recognised in the Statement of Profit and Loss in the year of plan amendment or curtailment. The classification of the Company's obligation into current and non-current is as per the actuarial valuation report.



# c. Leave entitlement and compensated absences

Accumulated leave which is expected to be utilised within next twelve months, is treated as short-term employee benefit. Leave entitlement, other than short term compensated absences, are provided based on a actuarial valuation, similar to that of gratuity benefit. Re-measurement, comprising of actuarial gains and losses, in respect of leave entitlement are recognised in the Statement of Profit and Loss in the period in which they occur.

# d. Short-term Benefits

Short-term employee benefits such as salaries, wages, performance incentives etc. are recognised as expenses at the undiscounted amounts in the Statement of Profit and Loss of the period in which the related service is rendered. Expenses on non-accumulating compensated absences is recognised in the period in which the absences occur.

# ix. Share - Based Compensation

The company recognizes compensation expense relating to employees stock option plan in statement of profit and loss account in accordance with IND AS 102, Share - Based Payment. Accordingly, compensation expense as determined on the date of the grant is amortised over the vesting period. The Company follows fair value method to calculate the value of the stock options.

# x. Cash and Cash Equivalents

Cash and cash equivalents in the Balance Sheet comprises of cash at banks and on hand, which are subject to an insignificant risk of changes in value.

## xi. Borrowing Costs

Borrowing costs consist of interest and other costs that the Company incurs in connection with the borrowing of funds. Also, the EIR amortisation is included in finance costs.

Borrowing costs relating to acquisition, construction or production of a qualifying asset which takes substantial period of time to get ready for its intended use are added to the cost of such asset to the extent they relate to the period till such assets are ready to be put to use. All other borrowing costs are expensed in the Statement of Profit and Loss in the period in which they occur.

# xii. Foreign Exchange Translation and Accounting of Foreign Exchange Transaction

## a. Initial Recognition

Foreign currency transactions are initially recorded in the reporting currency, by applying to the foreign currency amount the exchange rate between the reporting currency and the foreign currency at the date of the transaction. However, for practical reasons, the Company uses a monthly average rate if the average rate approximate the actual rate at the date of the transactions.

## b. Conversion

Monetary assets and liabilities denominated in foreign currencies are reported using the closing rate at the reporting date. Non-monetary items which are carried in terms of historical cost denominated in a foreign currency are reported using the exchange rate at the date of the transaction.



## c. Treatment of Exchange Difference

Exchange differences arising on settlement/ restatement of short-term foreign currency monetary assets and liabilities of the Company are recognised as income or expense in the Statement of Profit and Loss except those arising from investment in Non Integral operations.

## xii. Revenue Recognition

- **a.** Revenue is recognised to the extent it is probable that the economic benefits will flow to the Company and that the revenue can be reliably measured, regardless of when the payment is being made. Revenue is measured at the fair value of the consideration received or receivable, taking into account contractually defined terms of payment and excluding taxes or duties collected on behalf of the government.
- b. Revenue in respect of export sales is recognised on shipment of products.
- c. Sales are recognised net of discounts, rebates and returns.
- d. Interest income is recognized on a time proportion basis taking into account the amount outstanding and the applicable interest rate. Interest income is included under the head "other income" in the Statement of Profit and Loss.
- e. Dividend income is recognized when the company's right to receive dividend is established.
- f. Claims for insurance are accounted on receipts/ on acceptance of claim by insurer.

## xiv.Income Tax

Income tax comprises of current and deferred income tax. Income tax is recognised as an expense or income in the Statement of Profit and Loss, except to the extent it relates to items directly recognised in equity or in OCI.

## a. Current Income Tax

Current income tax is recognised based on the estimated tax liability computed after taking credit for allowances and exemptions in accordance with the Income Tax Act, 1961. Current income tax assets and liabilities are measured at the amount expected to be recovered from or paid to the taxation authorities. The tax rates and tax laws used to compute the amount are those that are enacted or substantively enacted, at the reporting date.

## b. Deferred Income Tax

Deferred tax is determined by applying the Balance Sheet approach. Deferred tax assets and liabilities are recognised for all deductible temporary differences between the financial statements' carrying amount of existing assets and liabilities and their respective tax base. Deferred tax assets and liabilities are measured using the enacted tax rates or tax rates that are substantively enacted at the Balance Sheet date. The effect on deferred tax assets and liabilities of a change in tax rates is recognised in the period that includes the enactment date. Deferred tax assets are only recognised to the extent that it is probable that future taxable profits will be available against which the temporary differences can be utilised. Such assets are reviewed at each Balance Sheet date to reassess realisation.



deferred tax assets and liabilities are offset when there is a legally enforceable right to offset. Current tax assets and tax liabilities are offset where the entity has a legally enforceable right to offset and intends either to settle on a net basis, or to realise the asset and settle the liability simultaneously.

Minimum Alternative Tax ("MAT") credit is recognised as an asset only when and to the extent it is probable that the Company will pay normal income tax during the specified period.

# xv. Impairment of Non-Financial Assets

As at each Balance Sheet date, the Company assesses whether there is an indication that a nonfinancial asset may be impaired and also whether there is an indication of reversal of impairment loss recognised in the previous periods. If any indication exists, or when annual impairment testing for an asset is required, the Company determines the recoverable amount and impairment loss is recognised when the carrying amount of an asset exceeds its recoverable amount.

# Recoverable amount is determined:

- In case of an individual asset, at the higher of the assets' fair value less cost to sell and value in use; and

- In case of cash generating unit (a group of assets that generates identified, independent cash flows), at the higher of cash generating unit's fair value less cost to sell and value in use.

In assessing value in use, the estimated future cash flows are discounted to their present value using pre-tax discount rate that reflects current market assessments of the time value of money and risk specified to the asset. In determining fair value less cost to sell, recent market transaction are taken into account. If no such transaction can be identified, an appropriate valuation model is used.

Impairment losses of continuing operations, including impairment on inventories, are recognised in the Statement of Profit and Loss, except for properties previously revalued with the revaluation taken to OCI. For such properties, the impairment is recognised in OCI up to the amount of any previous revaluation.

When the Company considers that there are no realistic prospects of recovery of the asset, the relevant amounts are written off. If the amount of impairment loss subsequently decreases and the decrease can be related objectively to an event occurring after the impairment was recognised, then the previously recognised impairment loss is reversed through the Statement of Profit and Loss.

## xvi. Trade receivables

A receivable is classified as a 'trade receivable' if it is in respect of the amount due on account of goods sold or services rendered in the normal course of business. Trade receivables are recognised initially at fair value and subsequently measured at amortised cost using the EIR method, less provision for impairment.



# xvii. Trade payables

A payable is classified as a 'trade payable' if it is in respect of the amount due on account of goods purchased or services received in the normal course of business. These amounts represent liabilities for goods and services provided to the Company prior to the end of the financial year which are unpaid. These amounts are unsecured and are usually settled as per the payment terms stated in the contract. Trade and other payables are presented as current liabilities unless payment is not due within 12 months after the reporting period. They are recognised initially at their fair value and subsequently measured at amortised cost using the EIR method.

# xviii. Earnings Per Share

Basic earnings per share is computed by dividing the net profit or loss for the period attributable to the equity shareholders of the Company by the weighted average number of equity shares outstanding during the period. The weighted average number of equity shares outstanding during the period and for all periods presented is adjusted for events, such as bonus shares, other than the conversion of potential equity shares, that have changed the number of equity shares outstanding, without a corresponding change in resources.

Diluted earnings per share is computed by dividing the net profit or loss for the period attributable to the equity shareholders of the Company and weighted average number of equity shares considered for deriving basic earnings per equity share and also the weighted average number of equity shares that could have been issued upon conversion of all dilutive potential equity shares. The dilutive potential equity shares are adjusted for the proceeds receivable had the equity shares been actually issued at fair value (i.e. the average market value of the outstanding equity shares).

# xix.Provisions, Contingent Liabilities and Contingent Assets

A provision is recognised when the Company has a present obligation (legal or constructive) as a result of past events and it is probable that an outflow of resources embodying economic benefits will be required to settle the obligation, in respect of which a reliable estimate can be made of the amount of obligation. Provisions (excluding gratuity and compensated absences) are determined based on management's estimate required to settle the obligation at the Balance Sheet date. In case the time value of money is material, provisions are discounted using a current pre-tax rate that reflects the risks specific to the liability. When discounting is used, the increase in the provision due to the passage of time is recognised as a finance cost. These are reviewed at each Balance Sheet date and adjusted to reflect the current management estimates.

Contingent liabilities are disclosed in respect of possible obligations that arise from past events, whose existence would be confirmed by the occurrence or non-occurrence of one or more uncertain future events not wholly within the control of the Company. A contingent liability also arises, in rare cases, where a liability cannot be recognised because it cannot be measured reliably.

Contingent assets are disclosed in the financial statements.



# xx. Operating Segment

Operating segments are reported in a manner consistent with the internal reporting provided to Chief Operating Decision Maker (CODM). The Company has identified its Managing Director as CODM which assesses the operational performance and position of the Company and makes strategic decisions.

# xxi. Leases

# Company as a lessee

The Company's lease asset classes primarily consist of leases for land and buildings. The Company assesses whether a contract contains a lease, at inception of a contract. A contract is, or contains, a lease if the contract conveys the right to control the use of an identified asset for a period of time in exchange for consideration. To assess whether a contract conveys the right to control the use of an identified asset, the Company assesses whether: (i) the contract involves the use of an identified asset (ii) the Company has substantially all of the economic benefits from use of the asset through the period of the lease and (iii) the Company has the right to direct the use of the asset.

The lease liability is initially measured at amortized cost at the present value of the future lease payments. The lease payments are discounted using the interest rate implicit in the lease or, if not readily determinable, using the incremental borrowing rates in the country of domicile of these leases. Lease liabilities are remeasured with a corresponding adjustment to the related right of use asset if the Company changes its assessment if whether it will exercise an extension or a termination option.

Lease liability and ROU asset have been separately presented in the Balance Sheet and lease payments have been classified as financing cash flows.

# **Company as a lessor**

Leases for which the Company is a lessor is classified as a finance or operating lease. Whenever the terms of the lease transfer substantially all the risks and rewards of ownership to the lessee, the contract is classified as a finance lease. All other leases are classified as operating leases.

When the Company is an intermediate lessor, it accounts for its interests in the head lease and the sublease separately. The sublease is classified as a finance or operating lease by reference to the right-of-use asset arising from the head lease.

For operating leases, rental income is recognized on a straight line basis over the term of the relevant lease.

# Transition

Effective April 1st, 2019, the Company adopted IND AS 116 "Leases" and applied the standard to all lease contracts existing on April 1st, 2019 using the modified retrospective method and has taken the cumulative adjustment to retained earnings, on the date of initial application. Consequently, the Company recorded the lease liability at the present value of the lease payments discounted at the incremental borrowing rate and the right of use asset at its carrying amount as if the standard had been applied since the commencement date of the lease, but discounted at the Company's incremental borrowing rate at the date of initial



application. Comparatives as at and for the year ended March 31st, 2019 have not been retrospectively adjusted and therefore will continue to be reported under the accounting policies included as part of our Annual Report for year ended March 31st, 2019.

## xvxxx. Recent accounting pronouncements

a. Appendix B to Ind AS 21, Foreign currency transactions and advance consideration : On March 28th, 2018, the ministry of Corporate Affairs (the MCA) notified the Companies (Indian Acounting Standards Amendment Rules 2018 containing Appendix B to Ind AS 21 Foreign currency transactions and advance consideration which clarifies the date of transaction for the purpose of determining the exchange rate to use on initial recognition of the related asset, expense or income, when an entity has received or paid advance consideration in foreign currency.

The amendment will come into force from April 1st, 2018. The company has evaluated the effect of this on the financial statements and the impact is not material.

Ind As 115, Revenue from Contract with Customers : On March 28, 2018, the MCA notified the Ind AS 115. The core principle of the new standard is that an entity should recognise revenue to depict the transfer of promised goods or services to customers in an amount that reflects the consideration to which the entity expects to be entitled in exchange for those goods or services.Further, the new standard requires enhanced disclosures about the nature, amount, timing and uncertainity of revenue and cashflows arising from the entity's contract with customers.

The effective date for adoption of Ind AS 115 is financial period beginning on or after April 1st, 2018.

# b. Recent pronouncements

Ministry of Corporate Affairs ("MCA") notifies new standard or amendments to the existing standards under Companies (Indian Accounting Standards) Rules as issued from time to time. On March 31st, 2023, MCA amended the Companies (Indian Accounting Standards) Rules, 2015 by issuing the Companies (Indian Accounting Standards) Amendment Rules, 2023, applicable from April 1st, 2023, as below

# Ind AS 1 - Presentation of Financial Statements

The amendments require companies to disclose their material accounting policies rather than their significant accounting policies. Accounting policy information, together with other information, is material when it can reasonably be expected to influence decisions of primary users of general purpose financial statements. The Company does not expect this amendment to have any significant impact in itsfinancial statements.

## Ind AS 12 - Income Taxes

The amendments clarify how companies account for deferred tax on transactions such as leases and decommissioning obligations. The amendments narrowed the scope of the recognition exemption in paragraphs 15 and 24 of Ind AS 12 (recognition exemption) so that it no longer applies to transactions that, on initial recognition, give rise to equal taxable and deductible temporary differences. The Company is evaluating the impact, if any, in its financial statements.



# Ind AS 8 - Accounting Policies, Changes in Accounting Estimates and Errors

The amendments will help entities to distinguish between accounting policies and accounting estimates. The definition of a change in accounting estimates has been replaced with a definition of accounting estimates. Under the new definition, accounting estimates are "monetary amounts in financial statements that are subject to measurement uncertainty". Entities develop accounting estimates if accounting policies require items in financial statements to be measured in a way that involves measurement uncertainty. The Company does not expect this amendment to have any significant impact in its financial statements.

Switchgears And Cables	Limited
witchgears Ar	d Cable
witc	gears Ar
eto	to Switc

# Notes to consolidated financial statements as at and for the year ended 31st March, 2023

Note : 3 Property, plant and equipment

A Tangible assets										-	(Rs. In Lakhs)
Particulars	Leasehold Land	Freehold Land	Office Building	Factory Building	Leasehold Improvement	Plant & Machinery	Office Equipments	Furniture & Fixtures	Computers	Vehicles	Total
Gross carrying value (at deemed cost)											
Balance as at 31st March 2021	353.98	1,099.08	178.46	648.43		1,215.66	73.99	534.26	37.59	394.56	4,536.01
Additions	•					13.65	10.23	11.90	4.95	38.96	79.69
Disposals	•				•		0.19	7.71	0.07	78.80	86.78
Balance as at 31st March 2022	353.98	1,099.08	178.46	648.43	•	1,229.31	84.02	538.44	42.47	354.72	4,528.92
Additions	•					34.81	11.62	3.38	5.26	53.25	108.33
Disposals	•						•	•		0.68	0.68
Balance as at 31st March 2023	353.98	1,099.08	178.46	648.43	•	1,264.12	95.65	541.83	47.73	407.29	4,636.56
Accumulated depreciation											
Balance as at 31st March 2021	•		18.90	294.11	•	849.56	38.99	145.69	28.86	278.23	1,654.33
Depreciation charge	-		7.77	25.55	-	53.28	5.05	92.25	3.82	28.29	216.00
Deletions / Adjustments				-		-	0.25	7.58	0.07	73.82	81.72
Balance as at 31st March 2022	•		26.67	319.66	-	902.83	43.78	230.36	32.61	232.70	1,788.61
Depreciation charge			7.39	23.95		45.34	7.06	66.62	4.15	34.18	188.70
Deletions / Adjustments							•	•		0.43	0.43
Balance as at 31st March 2023			34.06	343.62	•	948.18	50.85	296.98	36.76	266.45	1,976.89
Net carrying value											•
Balance as at 31st March 2021	353.98	1,099.08	159.56	354.32	•	366.10	35.00	388.57	8.73	116.33	2,881.68
Balance as at 31st March 2022	353.98	1,099.08	151.79	328.77	•	326.48	40.24	308.08	9.86	122.02	2,740.31
Balance as at 31st March 2023	353.98	1,099.08	144.40	304.81	•	315.95	44.80	244.85	10.97	140.84	2,659.68





#### Notes to consolidated financial statements as at and for the year ended 31st March, 2023

#### Note : 3 Property, plant and equipment

B Capital work in progress	(Rs. In Lakhs)
Particulars	Total
Gross carrying value (at deemed cost)	
Balance as at 31st March 2021	212.49
Additions	47.37
Transferest to Fixed Assets	-
Balance as at 31st March 2022	259.86
Additions	392.56
Transferest to Fixed Assets	-
Balance as at 31st March 2023	652.42

#### **CWIP** ageing schedule

#### As at 31.03.2023

		Amount in C	WIP for a period	of	
CWIP	Less than 1 year	1-2 years	2-3 years	More than 3 years	Total
Projects in progress	392.56	80.95	178.91		
Projects temporarily suspended	NA	NA	NA	NA	NA

#### As at 31.03.2022

	Amount in CWIP for a period of						
CWIP	Less than 1 year	1-2 years	2-3 years	More than 3 years	Total		
Projects in progress	80.95	178.92					
Projects temporarily suspended	NA	NA	NA	NA	NA		

#### C Intangible Assets

C Intangible Assets					(Rs. In Lakhs)
		Goodwill	Other Inta	ngible Asset	
Particulars	Goodwill (on consolidation)			Trade Mark	Total
Gross carrying value (at deemed cost)					
Balance as at 31st March 2021	0.11	5.40	5.51	1.12	1.12
Additions	-	-	-	-	-
Disposals	-	-	-	-	-
Balance as at 31st March 2022	0.11	5.40	5.51	1.12	1.12
Additions	-	-	-	-	-
Disposals	-	-	-	-	-
Balance as at 31st March 2023	0.11	5.40	5.51	1.12	1.12
Accumulated amortisation					
Balance as at 31st March 2021	-	5.40	5.40	1.12	1.12
Amortisation charge	-	-	-	-	-
Impairment	-	-	-	-	-
Balance as at 31st March 2022	-	5.40	5.40	1.12	1.12
Amortisation charge	-	-	-	-	-
Reversal on disposal of assets	-	-	-	-	-
Balance as at 31st March 2023	-	5.40	5.40	1.12	1.12
Net carrying value					
Balance as at 31st March 2021	0.11	-	0.11	-	-
Balance as at 31st March 2022	0.11	-	0.11	-	-
Balance as at 31st March 2023	0.11	-	0.11	-	-

168 Veto Switchgears and Cables Ltd.



#### Notes to consolidated financial statements as at and for the year ended 31st March, 2023

#### Note : 3 Property, plant and equipment

D Investment Property			(Rs. In Lakhs)
Particulars	Leasehold Land	Building	Total
Gross carrying value (at deemed cost)			
Balance as at 31st March 2021	832.24	627.99	1,460.24
Capitalised from Capital Work in Progress	-	-	-
Disposals	-	-	-
Balance as at 31st March 2022	832.24	627.99	1,460.24
Capitalised from Capital Work in Progress	-	-	-
Disposals	-	-	-
Balance as at 31st March 2023	832.24	627.99	1,460.24
Accumulated depreciation Balance as at 31st March 2021 Depreciation charge		66.50 27.34	<u>66.50</u> 27.34
Balance as at 31st March 2022		93.85	93.85
Disposals	-		-
Depreciation charge		26.01	26.01
Balance as at 31st March 2023	· ·	119.86	119.86
Net carrying value			
Balance as at 31st March 2021	832.24	561.49	1,393.73
Balance as at 31st March 2022	832.24	534.15	1,366.39
Balance as at 31st March 2023	832.24	508.14	1,340.38

#### E) Right of Use Assets

E) Right of Use Assets					
Particulars	Office Premises	Leasehold Improvements	Total		
Gross carrying value (at deemed cost)					
Balance as at 31st March 2021	178.79	99.55	278.34		
Additions	111.67	-	111.67		
Disposals / Adjustments	6.27	-	6.27		
Balance as at 31st March 2022	284.19	99.55	383.75		
Additions	-		-		
Disposals / Adjustments	82.67		82.67		
Balance as at 31st March 2023	201.52	99.55	301.08		
Accumulated Amortization					
Balance as at 31st March 2021	86.49	68.60	155.09		
Amortisation charge for the year	79.44	10.61	90.05		
Deletions / Adjustments	6.27	-	6.27		
Balance as at 31st March 2022	159.66	79.21	238.87		
Amortisation charge for the year	56.80	10.61	67.41		
Deletions / Adjustments	54.88	-	54.88		
Balance as at 31st March 2023	161.57	89.82	251.40		
Net carrying value					
Balance as at 31st March 2021	92.30	30.95	123.25		
Balance as at 31st March 2022	124.53	20.34	144.88		
Balance as at 31st March 2023	39.94	9.73	49.68		

Annual Report 2022-23 169



#### Notes to consolidated financial statements as at and for the year ended 31st March, 2023

(Rs. In Lakhs)

Note 4 : Investments			
Particulars	As	s at	As at
	31st Ma	rch, 2023	31st March, 2022
Non current Investments			
Investment in Equity Instruments			
Trade, Unquoted (At cost, unless stated otherwise)			
Others			
Veto Lightings Private Limited		0.51	0.51
(5,100 Equity Shares of Rs.10 each fully paid up)			
Saraswat Bank		0.25	0.25
(2,500 Equity Shares of Rs.10 each fully paid up)			
Total non-current investments		0.76	0.76

Particulars	As at 31st March, 3	2023	As at 31st March, 2022
Aggregate of non-current investments:			
Book value of investments		0.76	0.76
Investments carried at fair value through profit and loss		0.76	0.76

#### Note 5 : Other financial assets

Particulars	As at 31st March, 2023	As at 31st March, 2022
Non-current		
Security Deposits	144.83	120.24
VAT Receivables	77.73	77.98
Margin Money Deposit With Original Maturity of more than 3 months and remaining maturity of less than 12 months	-	45.00
Margin money deposits with remaining maturities of More than 12 months	46.92	44.81
Total Other non-current financial assets	269.48	288.02

#### Note 6 : Deferred tax asset (net)

Particulars	As at 31st March, 2023	As at 31st March, 2022
Deferred Income Tax Assets		
Fixed Assets : Impact of difference between tax depreciation and depreciation / amortisation charged for the financial reporting	193.40	163.21
Employee Benefits	14.49	11.76
Other Provisions	131.97	115.83
Total Deferred Tax Asset (Net)	339.86	290.81

#### Note 7 : Inventories

(valued at lower of cost or net realisable value)

Particulars	As at	As at
	31st March, 2023	31st March, 2022
Finished goods	3,676.80	2,337.83
Stock in trade	5,329.58	8,006.56
Raw materials	1,394.03	1,773.40
Packing materials	87.76	104.26
Total Inventories	10,488.18	12,222.04



#### Notes to consolidated financial statements as at and for the year ended 31st March, 2023

#### Note 8 : Trade receivables

Particulars	As at 31st March, 2023	As at 31st March, 2022
Unsecured, Considered Good	14,383.55	12,345.38
Less :- Provision for Expected Credit Loss	524.36	452.02
Total trade receivables	13,859.19	11,893.36

#### Note 8A : Trade receivables

#### i) Trade Receivables as at 31.03.2023

i) Trade Receivables as at 31.03.2023						(Rs. In Lakhs)
Particulars	Outstandi	ng for followir	ng periods from	n due date of p	ayments	Total
		6 months- 1 year	1-2 years	2-3 years	More than 3 years	
a) Undisputed trade receivables						
- considered good	11,212	1,658	-	-	-	12,869.64
- which have significant increase in credit risk	-	-	623	350	-	973.37
- credit impaired	-	-	-	-	541	540.53
b) Disputed trade receivables						
- considered good	-	-	-	-	-	-
- which have significant increase in credit risk	-	-	-	-	-	-
- credit impaired	-	-	-	-	-	-
	11,212.02	1,657.62	623.03	350.34	540.53	14,383.55

#### ii) Trade Receivables as at 31.03.2022

Particulars	Outstanding for following periods from due date of payments					Total
	Less than 6 months	6 months- 1 year	1-2 years	2-3 years	More than 3 years	
a) Undisputed trade receivables						
- considered good	10,229	978	-	-	-	11,207.73
- which have significant increase in credit risk	-	-	597	271	-	868
- credit impaired	-	-	-	-	269	269
b) Disputed trade receivables	-	-	-	-	-	
- considered good	-	-	-	-	-	-
- which have significant increase in credit risk	-	-	-	-	-	-
- credit impaired	-	-	-	-	-	-
	10,229	978	597	271	269.46	12,345.38



# Notes to consolidated financial statements as at and for the year ended 31st March, 2023

(Rs. In Lakhs)

#### Note 9: Cash and cash equivalents

Particulars	As at 31st March, 2023	As at 31st March, 2022
Balances with banks:		
-In current accounts	1,499.77	922.69
Cash in hand	25.10	22.35
Total cash and cash equivalents	1,524.87	945.04

## Note 10 : Other Current Asset

(Unsecured Considered Good)		
Particulars	As at 31st March, 2023	As at 31st March, 2022
Advance to Suppliers	148.55	276.20
Staff Advances	18.61	15.80
Prepaid Expenses	36.03	17.26
Balance with Government Authorities	500.22	385.19
Pre operative expense	4.33	6.49
Other Advances	234.43	9.30
Total other current assets	942.16	710.24



Notes to consolidated financial statements as at and for the year ended 31st March, 2023

Note 11 : Equity Share capital		(Rs. In Lakhs)
Particulars	As at 31st March, 2023	As at 31st March, 2022
Authorised		
2,50,00,000 (PY 2,50,00,000) Equity shares of Rs.10/- each	2,500.00	2,500.00
Total authorised share capital	2,500.00	2,500.00
Issued, Subscribed and Fully Paid Up		
1,91,14,955 (PY 1,91,14,955) Equity shares of Rs. 10/- each fully paid up	1,911.50	1,911.50
Total issued, subscribed and paid-up equity share capital	1,911.50	1,911.50

#### a. Reconciliation of shares outstanding at the beginning and at the end of the reporting period

#### Equity shares of Rs. 10/- each fully paid up

Particulars	As at 31st	March, 2023	As at 31st March, 2022		
	No. of Shares (Rs. In Lakhs)		No. of Shares	(Rs. In Lakhs)	
Equity Shares At the beginning of the year Issued during the year	19,114,955 -	1,911.50 -	19,114,955 -	1,911.50 -	
Outstanding at the end of the year	19,114,955	1,911.50	19,114,955	1,911.50	

#### b. Terms / rights attached to equity shares

i) The Company has only one class of equity shares having a par value of Rs. 10 per share. Each holder of equity share is entitled to one vote per share.

ii) The Company declare and pays dividend in Indian Rupees. Each equity shareholder has the same right of dividend.

iii) In the event of liquidation of the Company, the holder of equity shares will be entitled to receive remaining assets of the Company, after distribution of all preferential amounts. The distribution will be in proportion to the number of equity shares held by the shareholders.

iv) The dividend proposed by the Board of Directors is subject to the approval of the shareholders in the ensuing Annual General Meeting.

#### c. Details of Shareholders holding more than 5% shares in the company:

Particulars	As at 31st March, 2023		As at 31st March, 2023 As at 31st March, 20		March, 2022
	No. of Shares	% holding	No. of Shares	% holding	
Veto Electropowers (India) Private Limited	37.30%	7,130,704	37.30%	7,130,704	
Pushpa Devi Gurnani	-	-	6.68%	1,276,744	

#### d. Shares held by promoters at the end of the 31st march 2022

a. Onares nera by promoters at the end of the orst match 2022					
	As at 3	As at 31.03.2023		As at 31.03.2022	
Promoter's Name	No. of Shares	% of Total Shares	No. of Shares	% of Total Shares	during the year
Veto Electropowers (India) Private Limited	7,130,704	37.30	7,130,704	37.30	-
Pushpa Devi Gurnani	284,744	1.49	1,276,744	6.68	(5.19)
Akshay Kumar Gurnani	688,722	3.60	778,722	4.07	(0.47)
Harish Kumar Gurnani	733,333	3.84	733,333	3.84	-
Kanishk Kishore Gurnani	411,985	2.16	411,985	2.16	-
Rohit Gurnani	232,985	1.22	232,985	1.22	-
Kishore Kumar Gurnani	55,000	0.29	55,000	0.29	-
Sitadevi Gurnani	15,000	0.08	15,000	0.08	-
Narain Das Gurnani	13,200	0.07	13,200	0.07	-
Mukesh Gurnani	6,600	0.03	6,600	0.03	-
	9,572,273	50	10,654,273	56	

#### e) Issue of Share Under ESOP

During FY 2018-2019, the Company has alloted 7,87,855 shares under Employees Stock Option Plan (ESOP) of the Company.

#### f) Forfeiture of Share Warrants

During FY 2017-18, the Company had made a preferential issue of 45,00,000 Convertible Warrants of Rs. 10 each at a premium of Rs 160 per warrant and in accordance with SEBI guidelines the company has received 25 % upfront money amounting to Rs.19,12,50,000. The warrants can be exercised at anytime within a period of 18 months.

The said share warrants were not converted into equity shares on non-excercise of option before the due dates and accordingly, the upfront subscription amount of Rs. 19,12,50,000/- on issue of these warrants have been forfeitted during the previous year and credited to the Capital Reserve.



#### Notes to consolidated financial statements as at and for the year ended 31st March, 2023

(Rs. In Lakhs)

#### Note 12 : Borrowings

Non current		
Particulars	As at 31st March, 2023	As at 31st March, 2022
Secured		
Working Capital Term Loan (under ECLGS)	1,000.00	312.39
	1,000.00	312.39
Hire purchase loans from banks	75.42	59.81
Less: Current maturities of long term debt	28.45	15.20
	46.98	44.61
Total non-current borrowings	1,046.98	357.00

#### Additional information pursuant to long term borrowings :

A) Working Capital Term Ioan (total sanction limit of Rs. 1000.00 lakhs) from Indian Oversease Bank under Emergency Credit Line Guarantee Scheme, 100% guaranteed by National Credit Guarantee Trustee Company and secured by second charge with the existing credit facilities in terms of cash flows and security carries Interest of base rate + 1% p.a. The said Ioan is repayable in 36 monthly installment of Rs. 27.78 lakhs with an initial holiday period of 24 months from the date of first disbursement. Interest to be served as and when debited including holiday period.

b) Hire Purchase Loans are secured by hypothecation of respective vehicle financed. The loans carries interest @ 8.50% to 11% p.a. The loan is repayable in 36 to 60 equal monthly instalments

#### Note 13 : Lease liabilities

Particulars	As at 31st March, 2023	As at 31st March, 2022
Non Current Current	35.94 10.60	61.53 61.74
	<b>46.54</b>	123.28

#### Note 14 : Other financial liabilities

Particulars	As at 31st March, 2023	As at 31st March, 2022
Non Current		
Trade deposits	420.62	563.95
	420.62	563.95

#### Note 15 : Provisions

Particulars	As at 31st March, 20	As at 31st March, 2022
Non Current		
Provision for Replacement	163.	94 151.58
Provision for Gratuity	41.	24 29.12
	205.	19 180.71
Current		
Provision for Gratuity	16.	31 16.78
	16.	31 16.78



#### Notes to consolidated financial statements as at and for the year ended 31st March, 2023

		(Rs. In Lakhs)
Note 16 : Borrowings		
Particulars	As at 31st March, 2023	As at 31st March, 2022
Secured		
Working Capital Loan from Bank	3,064.94	4,045.91
Unsecured Loans	151.92	151.93
Current maturities of loan term debt	28.45	15.20
Total borrowings	3,245.32	4,213.04

#### Additional information pursuant to secured short term borrowing :

Working Capital Ioan of Rs. 1664.94 lakhs (PY 3351.41 lakhs) from Indian overseas Bank carries Interest rate of base rate + 1.75% p.a. The Ioan is sercured by way of 1st charge on entire current assets of the Company and collateral security of factory land and building of the Company, land and building of M/s. vimal Power Cables Private Limited, hypothecation of fixed assets (excluding land and building and vehicles) of the Company, personal guarantee of two director and two promoters and corporate guarantee of Vimal Power cables Private Limited and Veto Electropowers (India) Private Limited (Formerly Holding Company).

Working Capital Ioan of Rs. 1400.00 lakhs (PY 694.51) from Kotak mahindra bank carries Interest rate of Repo rate + 4.25% Quarterly. The Ioan is sercured by way of 1st charge on entire current assets of the Company and collateral security of 1st charge and exclusive equitable mortgage charge on residential Iand & building at South Portion of Plot No. C-57 (erstwhile P.No. 28-G), Saket Colony (erstwhile Fateh Teeba Industrial Area), Adarsh Nagar, Jaipur, owned by Mr. Babu Lal Gurnani.and First and exclusive equitable mortgage charge on residential Iand & building at North portion of Plot No. C-57 (erstwhile P.No. 28-G), Saket Colony (erstwhile Fateh Teeba Industrial Area), Adarsh Nagar, Jaipur, owned by Mr. Babu Lal Gurnani.and First and exclusive equitable mortgage charge on residential Iand & building at North portion of Plot No. C-57 (erstwhile P.No. 28-G), Saket Colony (erstwhile Fateh Teeba Industrial Area), Adarsh Nagar, Jaipur, owned by Mukesh Gurnani.

The quarterly returns filed by the company to Indian Overseas Bank and Kotak mahindra bank were in agreement with the books of accounts as follows:

#### Note 17 : Trade payables

Particulars	As at 31st March, 2023	As at 31st March, 2022
Due to Micro, Small & Medium Enterprises	1,190.97	1,162.41
Due to Others	1,404.26	2,268.24
Total trade payables	2,595.23	3,430.65

The Company has amounts due to micro and small suppliers registered under the Micro, Small and Medium Enterprises Development Act 2006 (MSMED Act), as at 31 March 2023.

The disclosure pursuant to the said Act is as under:

Particulars	As at 31st March, 2023	As at 31st March, 2022
The principal amount remaining unpaid to any supplier as at the end of accounting year;	1,190.97	1,162.41
The interest due and remaining unpaid to any supplier as at the end of accounting year;	-	-
The amount of interest paid by the buyer under MSMED Act, 2006 along with the amounts of the payment made to the supplier beyond the due date during each accounting year;	-	-
The amount of interest due and payable for the period (where the principal has been paid but interest under the MSMED Act, 2006 not paid);	-	-
The amount of interest accrued and remaining unpaid at the end of accounting year; and	-	-
The amount of further interest due and payable even in the succeeding year, until such date when the interest dues as above are actually paid to the small enterprise, for the purpose of disallowance as a deductible expenditure under section 23.		-

**Note:** This information, as required to be disclosed under the MSMED Act, has been determined to the extent such parties have been identified on the basis of information available with the Company.

Interest paid or payable by the Company on the aforesaid principal amount has been waived by the concerned suppliers.

The information regarding Micro Small and Medium Enterprises has been determined on the basis of information available with the Company



#### Notes to consolidated financial statements as at and for the year ended 31st March, 2023

Note 17A : Trade payables

# Trade Payables as at 31.03.2023

(Rs. In Lakhs)

Particulars	Outstanding for the following periods from due date of payments				
	Less than 1 year	1-2 years	2-3 years	More than 3 years	Total
a) Undisputed trade payables					
(i) MSME	1,190.97	-	-	-	1,190.97
(ii) Others	1,063.52	208.08	92.51	40.16	1,404.27
b) Disputed trade payables					
(i) MSME	-	-	-	-	-
(ii) Others	-	-	-	-	-
	2,254.49	208.08	92.51	40.16	2,595.23

Trade Payables as at 31.03.2022

Particulars	Outstanding for the following periods from due date of payments				
	Less than 1	1-2 years	2-3 years	More than 3	Total
	year			years	
a) Undisputed trade payables					
(i) MSME	1,162.41	-	-	-	1,162.41
(ii) Others	1,820.65	226.49	37.80	183.30	2,268.24
b) Disputed trade payables					
(i) MSME	-	-	-	-	-
(ii) Others	-	-	-	-	-
	2,983.06	226.49	37.80	183.30	3,430.65



#### Notes to consolidated financial statements as at and for the year ended 31st March, 2023

(Rs. In Lakhs)

#### Note 18 : Other financial liabilities

Particulars	As at 31st March, 2023	As at 3 31st March, 2022
Current	Sist March, 202	Sist March, 2022
Salary & Wages Payable	100.9	1 129.18
Duties & taxes payable	224.3	7 55.79
Unpaid Dividend (refer Note below)	6.4	1 6.38
Total other financial liabilities	331.7	0 191.36

Note: The unpaid dividend includes Rs 1.20 lakhs, Rs.3.41 lakhs, Rs. 1.18 lakhs and 0.60 Lakh in relation to interim and/ or final dividends declared by the company for FY 2015-16, 2016-17,2020-21 and FY 2021-22 respectively against which claims have not been made. The amounts against the same have been set aside and deposited in separate scheduled bank accounts by the company in compliance with section 124 of the Companies Act 2013. The Proposed date of transfer to Investor Education and Protection Fund 03rd November 2023 for Final Dividend for the FY 2015-16 of Rs. 1.20 Lakhs.

#### Note 19 : Other current liabilities

Particulars	As at	As at
	31st March, 2023	31st March, 2022
Advance from debtors	206.14	111.38
Provision for Expenses	416.63	3.34
Deferred Revenue	82.61	72.79
Total other current liabilities	705.38	187.52

#### Note 20 : Income tax liabilities (net)

Particulars	As at 31st March, 2023	As at 31st March, 2022
Provision for taxation (Net of advance tax & TDS)	136.07	265.77
	136.07	265.77

#### (a) Income Tax Expense

Particulars	2022-23	2021-22
Current tax expense (A)		
Current year	912.80	964.94
Short/(Excess) provision of earlier years	134.21	49.76
	1,047.01	1,014.70
Deferred tax expense (B)		
Origination and reversal of temporary differences	(50.83)	(54.04)
Tax average recognized in the income statement (A I B)	006.48	000.00
Tax expense recognised in the income statement (A+B)	996.18	960.66

#### (b) Amounts recognised in other comprehensive income

		2022-23			2021-22	
Particulars	Before tax	Tax (expense) benefit	Net of tax	Before tax	Tax (expense) benefit	Net of tax
Items that will not be reclassified to profit or loss Remeasurements of the defined benefit plans	6.95	(1.78)	5.17	10.13	(2.60)	7.54
	6.95	(1.78)	5.17	10.13	(2.60)	7.54

Annual Report 2022-23 177



#### Notes to consolidated financial statements as at and for the year ended 31st March, 2023

		(Rs. In Lakhs)
(c) Reconciliation of effective tax rate		
Particulars	2022-23	2021-22
Profit before tax	3,041.54	2,979.63
Tax using the Company's domestic tax rate (25.17%)	765.50	749.91
Tax effect of :		
Tax effect on non-deductible expenses	96.48	160.99
Tax of earlier year	134.21	49.76
	996.18	960.66
Tax expense as per Statement of Profit & Loss	996.18	960.66
Effective tax rate	32.752%	32.241%

#### Note 21 : Revenue from operation

Particulars	Year ended	Year ended
	31st March, 2023	31st March, 2022
Revenue from operations		
Sale of Products *	29,006.79	26,692.53
Other Operating Revenue		
Scrap Sale	12.84	3.45
Gain on Foreign Exchange Fluctuations (Net)	91.07	28.01
Total Revenue from Operations	29,110.69	26,724.00

#### \* Details of Products Sold

Particulars	Year ended	Year ended
i dinoului s	31st March, 2023	31st March, 2022
Finished Goods		
Accessories & Others	9,449.35	8,810.81
Wire & Cables	7,553.53	8,185.74
	17,002.88	16,996.55
Traded Goods		
Accessories & Others	913.69	444.22
Wire & Cables	886.30	1,489.77
Lighting & Fittings	10,203.91	7,793.45
	12,003.91	9,727.44
	29,006.79	26,723.99

#### Note 22 : Other income

Particulars	Year ended 31st March, 2023	Year ended 31st March, 2022
Interest Income		
- on margin money deposits	2.86	3.09
- on others	111.99	0.45
- on unwindening of financial assets carried at amortised cost	6.65	6.55
Profit on sale of fixed assets	0.15	10.33
Rent received on Investment Property	90.11	89.72
Miscellaneous Income	228.64	204.33
Total Other Income	440.40	314.46

178 Veto Switchgears and Cables Ltd.



## Notes to consolidated financial statements as at and for the year ended 31st March, 2023

(Rs. In Lakhs)

#### Note 23 : Cost of materials consumed

Particulars	Year ended 31st March, 2023	Year ended 31st March, 2022
Opening stock	1,773.40	1,500.47
Add : Purchases	10,544.69	11,529.17
Less : Closing stocks	1,394.03	1,773.40
	10,924.06	11,256.24
Packing material consumed	368.59	312.07
Total Cost of Materials consumed	11,292.65	11,568.32

\* Purchases are stated net of discounts and rate difference.

#### **Details of Material Consumed**

Particulars	Year ended	Year ended	
	31st March, 2023	31st March, 2022	
Copper		4,508.70	5,162.50
Alluminium		270.98	71.96
PVC Compound		834.55	821.52
Others		5,678.42	5,512.34
		11,292.65	11,568.32

#### **Details of Inventory**

Particulars	Year ended	Year ended	
	31st March, 2023	31st March, 2022	
Copper		188.16	649.29
Alluminium		191.43	12.84
PVC Compound		160.76	127.34
Others		853.69	983.92
	Γ	1,394.03	1,773.40

#### Note 24 : Purchases of stock-in-trade

Particulars	Year ended 31st March, 2023	Year ended 31st March, 2022
Purchase of stock in trade	8,746.97	8,783.61
Total Purchase of stock in trade	8,746.97	8,783.61



## Notes to consolidated financial statements as at and for the year ended 31st March, 2023

(Rs. In Lakhs)

Note 25 : Changes i	n inventories	of finished	appear and	stock in trade
Note 25 . Changes i	ii iiivenitones	or misneu	yoous anu	SLUCK III LIAUE

Deutieuleus	Year ended	Year ended
Particulars	31st March, 2023	31st March, 2022
Finished goods		
Opening stock		
- Accessories & Others	1,619.88	1,349.55
- Wires & Cables	717.94	748.43
	2,337.83	1
Closing stock		
- Accessories & Others	1,408.55	1,619.88
- Wires & Cables	771.56	717.94
	2,180.11	2,337.83
Changes in inventories of finished goods (A)	157.72	(239.84)
Stock in trade		
Opening stock		
- Accessories & Others	3,321.02	3,125.15
- Wires & Cables	797.31	942.65
- Lighting & Fittings	4,000.14	3,428.13
	8,118.46	7,495.94
Closing stock		
- Accessories & Others	2,964.02	3,321.02
- Wires & Cables	216.05	797.31
- Lighting & Fittings	3,678.86	3,852.58
	6,858.93	7,970.90
Total Changes in inventories of stock in trade (B)	1,259.53	(474.97)
Total (A+B)	1,417.24	(714.81)

#### Note 26 : Employee benefits expense

Particulars	Year ended 31st March, 2023	Year ended 31st March, 2022
Salary, wages and other allowances	1,624.44	1,401.98
Directors Remuneration	123.00	123-25
Provision for Gratuity	19.37	20.48
Contribution to provident fund and other funds	66.21	67.67
Staff welfare expenses	53.43	34.50
Total employee benefits expense	1,886.45	1,647.89

#### Note 27 : Finance costs

Particulars	Year ended 31st March, 2023	Year ended 31st March, 2022
Interest expense to:		
Banks	392.94	306.49
Others	47.90	33.08
Leasing Arragements as per IND AS 116	5.36	10.38
Other Borrowing Cost	32.04	45.10
Total finance costs	478.24	395.05



## Notes to consolidated financial statements as at and for the year ended 31st March, 2023

(Rs. In Lakhs)

#### Note 28 : Depreciation and amortisation expense

Particulars	Year ended	Year ended
	31st March, 2023	31st March, 2022
Depreciation on tangible assets	188.70	216.00
Amortisation on Right of Use assets	67.41	90.05
Depreciation on Investment Property	26.01	27.34
Total finance costs	282.13	333.40

#### Note 29 : Other expenses

Particulars	Year ended 31st March, 2023	Year ended 31st March, 2022
Manufacturing expenses		
Consumption of :		
- Consumable & stores	0.04	1.93
- Power & fuel	57.61	58.45
Job Charges	66.00	18.94
Repairs & Maintenance :		
- Plant & machinery	13.23	21.77
- Factory building	0.31	3.79
Freight & transportation	1.84	7.04
Other factory expenses	42.04	25.11
	181.06	137.02
Administration, Selling and Distribution expenses		
Rent (Refer note no. 35)	162.50	79.57
Insurance	19.78	19.92
Rates & taxes	5.81	8.86
Repairs & maintenance	35.58	62.17
Legal and professional fees	93.03	68.68
Auditor's remuneration *	8.83	8.02
Travelling & conveyance	394.82	304.24
Communication costs	12.94	13.50
Printing & stationery	29.36	27.90
Water & electricity charges	55.92	29.72
Commision	284.51	286.74
Advertising & sales promotion	347.85	293.28
Transportation, freight & handling charges	535.26	432.67
Provision for expected credit loss	72.34	101.91
Expendture on CSR activities	30.69	55.44
Sundry balances written off	4.41	31.64
Miscellaneous expenses	131.19	84.12
Total other expenses	2,405.87	2,045.38

## \* Payment to Auditor includes

Particulars	Year ended 31st March, 2023	Year ended 31st March, 2022
Audit fees	8.83	8.02
	8.83	8.02



## Notes to consolidated financial statements as at and for the year ended 31st March, 2023

(Rs. In Lakhs)

#### Note 30 : Earnings per equity share

The amount considered in ascertaining the Group's earnings per share constitutes the net profit after tax. The number of shares used in computing basic earnings per share is the weighted average number of shares outstanding during the period. The number of shares used in computing diluted earnings per share comprises the weighted average number of shares considered for deriving basic earnings per share and also the weighted average number of shares been issued on conversion of all dilutive potential shares.

Particulars		Year ended 31st March, 2022	Year ended 31st March, 2022
Net Profit after Tax as per Statement of Profit and Loss attributable to Equity Shareholders	(₹)	2,045.36	2,018.96
Weighted average number of equity shares for calculating Basic EPS	(No.)	1,91,14,955	1,91,14,955
Weighted Average Potential Equity Shares	(No.)	-	-
Total Weighted Average number of Equity Shares used for calculating Diluted EPS	(No.)	1,91,14,955	1,91,14,955
Basic EPS	(₹)	10.70	10.56
Diluted EPS	(₹)	10.70	10.56

Note 31 : Contingent liabilities disclosures as required under Indian Accounting Standard 37, "Provisions, Contingent Liabilities and Contingent Assets" are given below:

Particulars	As at 31st March 2023	(Rs. In Lakhs) As at 31st March 2022
I) Guarantees Bank Guarantee	3.47	3.47
<b>ii) Disputed demands- Income- Tax</b> Disputed demands in respect of Income- Tax	121.16	-
	124.63	3.47



Notes to consolidated financial statements as at and for the year ended 31st March,2023

(Rs. In Lakhs)

#### Note 32 : Disclosure relating to employee benefits as per Ind AS 19 'Employee Benefits'

#### A Defined benefit obligations - Gratuity

The gratuity plan is governed by the Payment of Gratuity Act, 1972 under which an employee who has completed five years of service is entitled to specific benefits. The level of benefits provided depends on the member's length of service and salary at retirement age.

The present value of obligation is determined based on actuarial valuation using the Projected Unit Credit Method, which recognizes each period of service as giving rise to additional unit of employee benefit entitlement and measures each unit separately to build up the final obligation. The obligation for leave encashment is recognised in the same manner as gratuity.

Particulars	Year ended 31st March 2023	Year ended 31st March 2022
a) Changes in defined benefit obligations		
Present value of obligation as at the beginning of the year		
Defined Benefit Obligation ("PBO") at the beginning of the year	98.25	87.53
Past service cost	-	-
Service cost	16.78	18.47
Interest cost	6.45	5.47
Actuarial loss / (gain)	(9.42)	(10.04)
Benefits paid	(29.62)	(3.19)
Present value of obligation as at the end of the year	82.43	98.25
b) Changes in Fair Value of Plan Assets		
Opening value of plan assets	52.34	47.62
Interest Income	3.86	3.46
Return on plan assets excluding amounts included in interest income	(2.47)	0.10
Contributions by employer	2.45	1.17
Benefits paid	(31.31)	-
Closing value of plan assets	24.88	52.34
c) The amounts recognised in the Balance Sheet are as follows:		
Present value of obligation as at the end of the year	82.43	98.25
Fair Value of plan assets as at the end of the year	24.88	52.34
Net (assets) / liability recognised in balance sheet	57.56	45.90
d) Expenses recognised in the Statement of Profit and Loss		
Service cost	16.78	18.47
Past service cost	-	-
Net Interest Cost	2.59	2.01
Total	19.37	20.48
e) Remeasurement (gains)/ losses recognised in OCI		
Actuarial changes arising from changes in financial assumptions	(3.15)	(2.70)
Actuarial changes arising from changes in demographic assumptions	-	() _
Due to experience adjustments	(6.27)	(7.34)
Return on plan assets excluding amount included in interest income	2.47	(0.10)
Total	(6.95)	(10.13)
	(0.00)	(•)

Annual Report 2022-23 183



## Notes to consolidated financial statements as at and for the year ended 31st March, 2023

(Rs. In Lakhs)

Particulars	31st March 2023	31st March 2022
f) Actuarial assumptions Discount rate	7.40% p.a.	6.90% p.a.
Normal retirement age (in years)	58	58
Salary escalation rate (% p.a.) *	7% p.a. 20% at younger	7% p.a. 20% at younger
Attrition rate	ages reducing to 1% at older ages	ages reducing to 1% at older ages
Mortality rate	Indian assured lives mortality (2006-08) ultimate	Indian assured lives mortality (2006-08) ultimate

The estimates of future salary increases, considered in actuarial valuation, take account of inflation, seniority, promotion and other relevant factors, such as supply and demand in the employment market.

g) Quantities sensitivity analysis for significant assumption is as below:		(Rs. In Lakhs)
Particulars	31st March 2023	31st March 2022
	0.5 % ir	ncrease
i. Discount rate	79.48	94.61
	-3.58%	-3.70%
	0.5 % ir	ncrease
ii. Salary escalation rate	85.51	101.99
	3.73%	3.81%
	10% in	crease
iii. Attrition rate	82.15	97.74
	-0.34%	-0.52%
	0.5 % d	ecrease
i. Discount rate	85.59	102.14
	3.83%	3.96%
	0.5 % d	ecrease
ii. Salary escalation rate	79.54	94.64
	-3.51%	-3.67%
		ecrease
iii. Attrition rate	82.69	98.75
	0.31%	0.52%



## Notes to consolidated financial statements as at and for the year ended 31st March, 2023

(Rs. In Lakhs)

Sensitivity for significant actuarial assumptions is computed by varying one actuarial assumption used for the valuation of the defined benefit obligation, keeping all other actuarial assumptions constant.

Particulars	31st March 2023	31st March 2022
h) Maturity analysis of defined benefit obligation		
1st Following Year	7.82	9.66
2nd Following Year	7.35	8.74
3rd Following Year	7.03	9.59
4th Following Year	15.83	8.32
5th Following Year	8.57	16.41
Sum of Year 6 to 10 Year	31.48	38.06
Total expected payments	78.08	90.77

#### **B** Defined contribution plans

Particulars	31st March 2023	31st March 2022
a) The Company has recognised the following amounts in the Statement of Profit and Loss for the year:		
<ul><li>(i) Contribution to provident fund</li><li>(ii) Contribution to ESIC</li></ul>	33.42 6.87	36.91 8.76
	40.29	45.67

Particulars	31st March 2023	31st March 2022
b) Current/ non-current classification		
Gratuity		
Current	16.32	16.78
Non-current	41.23	29.12
	57.56	45.90



. . . . .

#### Veto Switchgears and Cables Limited

#### Notes to consolidated financial statements as at and for the year ended 31st March,2023

#### Note 33 : Segmental Reporting :

#### Identification of Segments:

The chief operational decision maker monitors the operating results of its Business segment separately for the purpose of making decision about resource allocation and performance assessment. Segment performance is evaluated based on profit or loss and is measured consistently with profit or loss in the financial statements, Operating segment have been identified on the basis of nature of products and other quantitative criteria specified in the Ind AS 108.

## **Operating Segments**

(a)Wire and Cables (b)Lighting & Fittings (c)Accessories & Others

#### Segment revenue and results:

The expenses and income which are not directly attributable to any business segment are shown as unallocable expenditure (net of allocable income).

#### Segment assets and Liabilities:

Segment assets include all operating assets used by the operating segment and mainly consist of inventory. Common assets and liabilities which can not be allocated to any of the business segment are shown as unallocable assets / liabilities.

#### (a) Summary of segment Information as at and for the year ended 31st March,2023 and 31st March,2022 is as follows:

		(Rs. In Lakhs	
Particulars	Year ended	Year ended	
	31st March, 2023	31st March, 2022	
A. Segment Revenue			
Wire & Cables	8,504.07	8,899.63	
Lighting & Fittings	15,451.75	13,689.78	
Accessories & Others	5,089.28	4,184.00	
Total Revenue	29,045.10	26,773.41	
B. Segment Results			
Wire & Cables	1,931.58	1,766.98	
Lighting & Fittings	4,236.45	3,459.06	
Accessories & Others	1,290.19	1,547.71	
	7,458.22	6,773.75	
Less : Unallocable Expenses	4,096.71	3,380.14	
Less : Depreciation	282.13	333.40	
Operating Profit	3,079.38	3,060.21	
Less : Finance Cost	478.24	395.05	
Add : Other Income	440.40	314.46	
Profit Before Tax & Exceptional	3,041.54	2,979.63	
Less : Exceptional Expenses	-	-	
Profit Before Tax	3,041.54	2,979.63	
Less : Tax expense (Net)	996.18	960.66	
Profit After Tax	2,045.36	2,018.95	

Particulars	As At	As At
Faiticulais	31st March, 2023	31st March, 2022
C. Segments Assets		
Wire & Cables	1,527.96	2,261.83
Lighting & Fittings	9,613.31	9,466.44
Accessories & Others	4,920.64	5,569.71
Unallocated	16,064.85	13,563.83
Total	32,126.76	30,861.81
D. Segments Liabilities		
Wire & Cables	184.29	167.00
Lighting & Fittings	1,766.71	2,821.25
Accessories & Others	385.10	330.05
Unallocated	6,413.22	6,211.75
Total	8,749.33	9,530.05



#### Notes to consolidated financial statements as at and for the year ended 31st March,2023

Note 34 : Related party disclosures as required under Indian Accounting Standard 24, "Related party disclosures" are given below:

#### a) Names of related parties and nature of relationship (to the extent of transactions entered into during the year except for control relationships where all parties are disclosed)

Nature of relationship	Nature of the party	
(i) Key Managerial Personnel		
Akshay Gurnani	Managing Director & Chief Executive Officer	
Naraindas Gurnani	Whole time Director & Chief Financial Officer	
Jyoti Gurnani	Director	
Varsha Ranee Choudhary	Company Secretary Cum Compliance Officer (with effect from 29.06.2020)	
(B) Entity of which the company is an associate	Veto Electropower (India) Private Limited	
(C) Entities in which KMP and/ or their relatives have significant	Vimal Power Cables Private Limited	
influence	Kripa Realmart Private Limited	
	V1 Infradevelopers Private Limited	
	Tulsi Palace Resort Private Limited	
	Anjali Packaging	
	Gurnani Inn Private Limited	
	Pink Square Infra Developers Private Limited	
	Veto Polymers and Metals (Partnership Firm)	
	Gurnani Infra Developers Private Limited	
	Gurnani Hotels Private Limited	
	Pink Square Real Estate Private Limited	
	Jai Electricals (Partnership Firm)	
(D) Relative of Director	Pushpa Devi Gurnani	

#### Transactions with Related Parties : b.

b. Transactions with Related Parties :			(Rs. In Lakhs)	
Name of Party	Nature of Transaction	Year ended March 31, 2023	Year ended March 31, 2022	
	Remuneration	36.00	24.00	
Akshay Gurnani	Sales (Net)	0.02	-	
	Reimbusement of Travelling expenses	5.41	-	
Naraindas Gurnani	Remuneration	12.00	12.00	
Jyoti Gurnani	Remuneration	6.00	6.00	
Varsha Ranee Choudhary	Salary paid	3.43	2.93	
Pushpa Devi Gurnani	Salary paid	6.00	6.00	
Veto Electropower (India) Private Limited	Rent Expense	1.44	1.44	
Vimal Power Cables Private Limited	Rent Expense	3.00	3.31	
Kripa Realmart Private Limited	Rent Expense	6.60	6.60	
V1 Infradevelopers Private Limited	Rent Income	84.00	84.00	
Tulsi Palace Resorts Pvt. Ltd	Sales (Net)	36.37	0.91	
Anjali Packaging	Purchase of Packing Material	0.50	0.70	
Gurnani Inn Private Limited	Sales (Net)	0.00	2.05	
	Sales Return(Net)	0.01	-	
Pink Square Infra Developers Private Limited	Rent Expense	1.20	1.20	
Gurnani Infra Developers Private Limited	Rent Expense	1.31	1.26	
Gurnani Hotels Private Limited	Sales (Net)	2.90	0.64	
Pink Square Real Estate Private Limited	Sales (Net)	0.82	0.21	
Jai Electricals	Sales (Net)	7.09	6.23	



#### Notes to consolidated financial statements as at and for the year ended 31st March,2023

#### Note 34 : Related party disclosures as required under Indian Accounting Standard 24, "Related party disclosures" are given below: c. Balance Outstanding of Related Parties : (Rs. In Lakhs)

c. Balance Outstanding of Related Parties :			(RS. IN Lakns)
Name of Party	Receivable / Payable	Year ended March 31, 2023	Year ended March 31, 2022
Akshay Gurnani	Remuneration Payable	2.00	1.63
Naraindas Gurnani	Remuneration Payable	0.65	0.65
Jyoti Gurnani	Remuneration Payable	0.44	0.46
Varsha Ranee Choudhary	Salary Payable	0.46	0.38
Pushpa Devi Gurnani	Salary Payable	0.46	0.46
Veto Electropower (India) Private Limited	Rent payable	7.96	6.26
Vincel Device Cables Drivets Linsited	Rent payable	6.48	3.24
Vimal Power Cables Private Limited	Trade payable	9.06	9.06
V1 Infradevelopers Private Limited	Trade Receivable/Rent Receivable	266.19	198.48
Tulsi Palace Resort Private Limited	Trade Recievables	0.00	0.02
Anjali Packaging	Trade payable	-	0.21
Gurnani Inn Private Limited	Advance taken	0.22	0.21
Veto Polymers and Metals	Trade receivable	0.19	0.19
Gurnani Infra Developers Private Limited	Trade Receivable	-	0.02
Gurnani Hotels Private Limited	Trade Receivable	0.62	0.29
Pink Square Real Estate Private Limited	Trade Receivable	0.08	-
Jai Electricals	Trade Receivable	11.02	10.33

#### Note 35 : Expenditure on Corporate Social Responsibility Activities

As per provisions of section 135 of the Companies Act, 2013, the Company has to incur at least 2% of average net profits of the preceding three financial years towards Corporate Social Responsibility ("CSR"). Accordingly, a CSR committee has been formed for carrying out CSR activities as per the Schedule VII of the Companies Act, 2013.

#### Details of CSR Expenditure:

		(Rs. In Lakhs)
Particulars	As at	As at
	31st March 2023	31st March 2022
Unspent / (Excess) Amount at the beginning of the year	(20.02)	0.01
Gross amount required to be spent by the Company during the year	45.95	34.42
Amount spent during the year	26.00	54.44
Unspent / (Excess) Amount at the end of the year	(0.07)	(20.02)
Reason for shortfall	NA	NA
Nature of CSR Activities	Refer Note below*	Refer Note below*

\*\* For Women empowerment project and Other Activity



(Rs. In Lakhs)

#### Veto Switchgears and Cables Limited

### Notes to consolidated financial statements as at and for the year ended 31 March 2023

#### Note 36: Leases

Following are the changes in the carrying value of right of use assets :

i choming are the changes in the carrying faile of high of decide i		(
Particulars	For the year ended 31st March 2023	For the year ended 31st March 2022
Opening balance	144.88	123.26
Addition	-	111.67
Deletion	27.79	-
Depreciation	67.41	90.05
Closing balance	49.68	144.88

The following is the break-up of current and non-current lease liabilities :

Particulars	For the year ended 31st March 2023	For the year ended 31st March 2022
Current lease liabilities	10.60	61.74
Non-Current lease liabilities	35.94	61.53
	46.54	123.28

The following is the movement in lease liabilities:

Particulars	For the year ended 31st March 2023	For the year ended 31st March 2022
Opening balance	123.28	62.35
Addition	-	111.67
Finance cost accrued during the period	5.36	10.38
Deletion	27.79	-
Payment of lease liabilities	54.32	61.12
Closing balance	46.54	123.28

The table below provides details regarding the contractual maturities of lease liabilities on an undiscounted basis :

Particulars	For the year ended 31st March 2023	For the year ended 31st March 2022
- Less than one year	33.63	65.40
- Later than one year but not later than five years	15.78	65.40
- Later than five years	-	-
	49.41	130.80

Rental expense recorded for short-term leases was Rs. 82.95 lakhs (PY Rs. 35.06 lakhs)



#### Notes to consolidated financial statements as at and for the year ended 31st March,2023

#### Note 37 : Fair Value Measurement

#### (i) Financial instruments by category

	Refer		As at 3	1-03-202	3		As at 3	1-03-2022	
Particulars	note	Carring Amount	FVPL	FVOCI	Amortised Cost	Carring Amount	FVPL	FVOCI	Amortised Cost
Financial Assets:									
Investments									
Investments in equity shares	4	0.76	0.76	-	-	0.76	0.76	-	-
Others financial assets	5	269.48	-	-	269.48	288.02	-	-	288.02
Trade receivables	8	13,859.19	-	-	13,859.19	11,893.36	-	-	11,893.36
Cash and cash equivalents	9	1,524.87	-	-	1,524.87	945.04	-	-	945.04
Total Financial Assets		15,654.30	0.76	-	15,653.54	13,127.18	0.76	-	13,126.42
Financial Liabilities:									
Borrowings	12&16	4,292.29	-	-	4,292.29	4,570.04	-	-	4,570.04
Lease Liabilities	13	46.54	-	-	46.54	123.28	-	-	123.28
Trade payables	17	2,595.23	-	-	2,595.23	3,430.65	-	-	3,430.65
Other financial liabilities	14&18	752.31	-	-	752.31	755.31	-	-	755.31
Total Financial liabilities		7,686.37	-	-	7,686.37	8,879.28	-	•	8,879.28

The Company has not disclosed the fair values for financial instruments for loans (non current), other non current financial assets, trade receivables, cash and cash equivalents and bank balances other than cash and cash equivalents, Borrowings (current and non current), Trade payables, other current financial liabilities because their carrying amounts are reasonably approximation of fair value.



## Veto Switchgears and Cables Limited Notes to consolidated financial statements as at and for the year ended 31st March, 2023

#### Note 38 : Financial risk management objectives and policies

#### i. Risk management framework

The Group's board of directors has overall responsibility for the establishment and oversight of the Group's risk management framework. The Group manages market risk through a treasury department, which evaluates and exercises independent control over the entire process of market risk management. The treasury department recommends risk management objectives and policies, which are approved by Board of Directors. The activities of this department include management of cash resources, borrowing strategies, and ensuring compliance with market risk limits and policies.

The Group's risk management policies are established to identify and analyse the risks faced by the Group, to set appropriate risk limits and controls and to monitor risks and adherence to limits. Risk management policies and systems are reviewed regularly to reflect changes in market conditions and the Group's activities. The Group, through its training and management standards and procedures, aims to maintain a disciplined and constructive control environment.

The audit committee oversees how management monitors compliance with the Group's risk management policies and procedures, and reviews the adequacy of the risk management framework in relation to the risks faced by the Group. The audit committee is assisted in its oversight role by internal audit. Internal audit undertakes both regular and ad hoc reviews of risk management controls and procedures, the results of which are reported to the audit committee.

#### a) Credit risk

Credit risk is the risk of financial loss to the Group if a customer or counterparty to a financial instrument fails to meet its contractual obligations, and arises principally from the Group's trade and other receivables, cash and cash equivalents and other bank balances. To manage this, the Group periodically assesses financial reliability of customers, taking into account the financial condition, current economic trends and analysis of historical bad debts and ageing of accounts receivable. The maximum exposure to credit risk in case of all the financial instruments covered below is restricted to their respective carrying amount.

#### (i) Trade and other receivables from customers

Credit risk in respect of trade and other receivables is managed through credit approvals, establishing credit limits and monitoring the creditworthiness of customers to which the Group grants credit terms in the normal course of business.

The Group measures the expected credit loss of trade receivables based on historical trend, industry practices and the business environment in which the entity operates. The Group uses a provision matrix to compute the expected credit loss allowance for trade receivables. The provision matrix takes into account available external and internal credit risk factors such as credit ratings from credit rating agencies, financial condition, ageing of accounts receivable and the Group's historical experience for customers.

#### Ageing of Accounts receivables :

Particulars	As at 31-03-2023	As at 31-03-2022
0 - 6 months	11,212.02	10,229.25
6 - 12 months	1,657.62	978.48
Beyond 12 months	1,513.91	1,137.65
Total	14,383.55	12,345.38

Financial Assets are considered to be of good quality and there is no significant increase in credit risk

#### The movement of the allowance for lifetime expected credit loss is stated below:

Particulars	As at 31-03-2023	As at 31-03-2022
Balance at the beginning of the year	452.02	350.11
Addition/(Reversal during the year)	72.34	101.91
Balance at the end of the year	524.36	452.02

ii) Credit risk on cash and cash equivalents is limited as the Group generally invest in deposits with banks and financial institutions with high credit ratings.

#### Veto Switchgears and Cables Limited Notes to consolidated financial statements as at and for the year ended 31st March, 2023

#### Note 38 : Financial risk management objectives and policies

#### b) Liquidity risk

Liquidity risk is defined as the risk that the Group will not be able to settle or meet its obligations on time or at reasonable price. The Group's objective is to at all times maintain optimum levels of liquidity to meet its cash and liquidity requirements. The Group closely monitors its liquidity position and deploys a robust cash management system. It maintains adequate source of financing through the use of short term bank deposits and cash credit facility. Processes and policies related to such risks are overseen by senior management. Management monitors the Group's liquidity position through rolling forecasts on the basis of expected cash flows. The Group assessed the concentration of risk with respect to its debt and concluded it to be low

#### Maturity profile of financial liabilities

The table below provides the details regarding the remaining contractual maturities of financial liabilities at the reporting date based on contractual undiscounted payments.

As at March 31st, 2023	On Demand	Less than 1 year	1 to 5 years	Total
Borrowings	3,245.32	-	1,046.98	4,292.29
Lease Liabilities	-	10.60	35.94	46.54
Other current financial liabilities	-	752.31	-	752.31
Trade payables	-	2,595.23	-	2,595.23
	3,245.32	3,358.14	1,082.91	7,686.37

As at March 31st, 2022	On Demand	Less than 1 year	1 to 5 years	Total
Borrowings	4,213.04	-	357.00	4,570.04
Lease Liabilities	-	61.74	61.53	123.28
Other current financial liabilities	-	755.31	-	755.31
Trade payables	-	3,430.65	-	3,430.65
	4,213.04	4,247.70	418.54	8,879.28

#### c) Market risk

Market risk is the risk that the fair value or future cash flows of a financial instrument will fluctuate because of changes in market prices. Market prices comprise three types of risk: currency rate risk, interest rate risk and other price risks, such as equity price risk and commodity risk. Financial instruments affected by market risk include loans and borrowings and investments in securities.

#### i. Currency risk

The Group is exposed to currency risk on account of its operating and financing activities. The functional currency of the Group is Indian Rupee. Our exposure are mainly denominated in U.S. dollars and Arab Emirates Dirham. The Group's business model incorporates assumptions on currency risks and ensures any exposure is covered through the normal business operations. This intent has been achieved in all years presented. The Group has put in place a Financial Risk Management Policy to identify the most effective and efficient ways of managing the currency risks.

		Amount in Forreign currency		
Particulars	31st March 2023 AED	31st March 2023 USD	31st March 2022 AED	31st March 2022 USD
Financial Asset				
Non Current Loans	-	-	-	-
Trade Receivables	4,977,943	-	18,34,283	-
Exposure for assets (a)	4,977,943	-	18,34,283	-
Financial Liabilities				
Trade Payables	-	-	-	-
Exposure for liabilities (b)	-	-	-	-
Net exposure (a-b)	4,977,943	-	18,34,283	-



#### Veto Switchgears and Cables Limited Notes to consolidated financial statements as at and for the year ended 31st March, 2023

#### Note 38 : Financial risk management objectives and policies

				(Rs. In Lakhs)
	31st March	31st March	31st March	31st March
Particulars	2023	2023	2022	2022
	AED	USD	AED	USD
Financial Asset				
Non Current Loans	-	-	-	-
Trade Receivables	1,112.57	-	379.33	-
Exposure for assets (a)	1,112.57	-	379.33	-
Financial Liabilities				
Trade Payables	-	-	-	-
Exposure for liabilities (b)	-		•	
Net exposure (a-b)	1,112.57	-	379.33	-

#### Sensitivity analysis

A reasonably possible strengthening / (weakening) of the Indian Rupee against US dollars at 31st March would have affected the measurement of financial instruments denominated in US dollars and affected profit or loss by the amounts shown below. This analysis assumes that all other variables, in particular interest rates, remain constant and ignores any impact of forecast sales and purchases. In cases where the related foreign exchange fluctuation is capitalised to fixed assets or recognised directly in reserves, the impact indicated below may affect the Group's income statement over the remaining life of the related fixed assets or the remaining tenure of the borrowing respectively.

Impact of movement on Profit or (loss) and Equity :

				(Rs. In Lakhs)	
	31st Ma	rch, 2023	31st March, 2022		
Effect in INR (before tax)	Profit or (loss) and		Profit or (loss) and Equity		
	Strengthening	Weakening	Strengthening	Weakening	
1% movement					
AED	11.13	(11.13)	3.79	(3.79)	
USD	-	-	-	-	
	11.13	(11.13)	3.79	(3.79)	

#### ii. Interest rate risk

Interest rate risk is the risk that the fair value or future cash flows of a financial instrument will fluctuate because of changes in market interest rates. The Group is exposed to interest rate risk through the impact of rate changes on interest-bearing liabilities and assets. The Group manages its interest rate risk by monitoring the movements in the market interest rates closely.

#### Exposure to interest rate risk

Group's interest rate risk arises primarily from borrowings. The interest rate profile of the Group's interest-bearing financial instruments is as follows.

		(Rs. In Lakhs)
Particulars		As at
Faruculais	31-03-2023	31-03-2022
Total Borrowings	4,292.29	4,570.04
	4,292.29	4,570.04

#### Cash flow sensitivity analysis for variable-rate instruments

The sensitivity analysis below have been determined based on the exposure to interest rates for financial instruments at the end of the reporting year and the stipulated change taking place at the beginning of the financial year and held constant throughout the reporting period in the case of instruments that have floating rates. A 50 basis point increase or decrease is used when reporting interest rate risk internally to key management personnel and represents management's assessment of the reasonably possible change in interest rates :



#### Veto Switchgears and Cables Limited Notes to consolidated financial statements as at and for the year ended 31st March, 2023

#### Notes to consolidated infancial statements as at and for the year ended 315

#### Note 38 : Financial risk management objectives and policies

		(Rs. In Lakhs)	
Cash flow sensitivity (net)	Profi	ofit or loss	
Cash now sensitivity (net)	50 bp increase	50 bp decrease	
31st March 2023			
Variable-rate loan instruments	(214.6	) 214.61	
Cash flow sensitivity (net)	(214.6)	) 214.61	
31st March 2022			
Variable-rate loan instruments	(228.50	)) 228.50	
Cash flow sensitivity (net)	(228.50	)) 228.50	

#### iii. Other price risk

The Group is not exposed to the other price risk.

#### Veto Switchgears and Cables Limited

#### Notes to consolidated financial statements as at and for the year ended 31st March, 2023

#### Note 39 : Capital Management

The Group aims to manage its capital efficiently so as to safeguard its ability to continue as a going concern and to optimise returns to its shareholders. Management monitors the return on capital as well as the debt equity ratio and make necessary adjustments in the capital structure for the development of the business. The capital structure of the Group is based on management's judgement of the appropriate balance of key elements in order to meet its strategic and day - to - day needs. In order to maintain or adjust the capital structure, the Group may adjust the amount of dividends paid to shareholders, return capital to shareholders or issue new shares.

		(Rs. In Lakhs)
Particulars	As at 31-03-2023	As at 31-03-2022
Loans and borrowings	4,292	4,570
Net Debt	4,292	4,570
Equity	23,377	21,332
Total Capital	23,377	21,332
Capital and Net Debt	27,670	25,902
Gearing ratio (Net Debt/Capital and Net Debt)	15.51	17.64

Note : For the purpose of computing debt to equity ratio, equity includes Equity share capital and Other Equity and Debt includes Long term borrowings, Short term borrowings and current maturities of long term borrowings.



#### Notes to consolidated financial statements as at and for the year ended 31st March, 2023

Note 40 : Disclosure of additional information pertaining to the Parent Group and Subsidiaries:

#### a) For the Year ended 31st March 2023

		Net Assets (Total Assets minus Total		Share in Profit or loss		Other comprehensive income		Total comprehensive income	
Name of the Enterprises	Net Assets	As % of Consolidated Net Assets	Profit / (Loss)	As % of Consolidated Profit or Loss	Other comprehensive income	As % 0f Other comprehensive income	Total comprehensive income	As % 0f Total comprehensive income	
Parent									
Veto Switchgears And Cables Limited	20,889.28	89.36%	1,155.91	56.51%	5.18	2.71%	1,161.09	51.91%	
Subsidiaries									
Veto Overseas Private FZE	1,737.73	7.43%	11 1.96	5.47%	186.19	97.29%	298.15	13.33%	
Veto Electricals Private Limited	(333.77)	-1.43%	194.08	9.49%	-	-	194.08	8.68%	
Veto Led Lighting Private Limited	(10.71)	-0.05%	(4.33)	-0.21%	-	-	(4.33)	-0.19%	
Vankon Modular Private limited	1,005.82	4.30%	567.12	27.73%			567.12	25.35%	
Minority Interest in all subsidiaries	89.08	0.38%	20.62	1.01%	-	-	20.62	0.92%	
TOTAL	23,377.43	100.00%	2,045.36	100.00%	191.37	100.00%	2,236.74	100.00%	

Note : The above figures are after eliminating intra group transactions and intra group balances as at 31st March, 2023

#### b) For the Year ended 31st March 2022

For the Year ended 31st March 2022								(Rs. In Lakhs)	
	Net (Total Asse	Net Assets (Total Assets minus Total		Share in Profit or loss		Other Comprehensive Income		Total Comprehensive Income	
Name of the Enterprises	Net Assets	As % of Consolidated Net Assets	Profit / (Loss)	As % of Consolidated Profit or Loss	Other Comprehensive income	As % 0f Other comprehensive income	Total Comprehensive income	As % 0f Total comprehensive income	
Parent									
Veto Switchgears And Cables Limited	18,846.94	88.35%	1,496.30	74.11%	7.54	10%	1,503.84	71.87%	
Subsidiaries									
Veto Overseas Private FZE	2,267.53	10.63%	71.92	3.56%	65.88	90%	137.80	6.59%	
Veto Electricals Private Limited	(412.68)	-1.93%	69.10	3.42%	-		69.10	3.30%	
Veto Led Lighting Private Limited	(6.38)	-0.03%	(3.73)	-0.18%	-	-	(3.73)	-0.18%	
Vankon Modular Private limited	567.87	2.66%	368.14	18.23%			368.14	17.59%	
Minority Interest in all subsidiaries	68.46	0.32%	17.23	0.85%	-	-	17.23	0.82%	
TOTAL	21,331.76	100.00%	2,018.96	100.00%	73.42	100.00%	2,092.38	100%	

Note : The above figures are after eliminating intra group transactions and intra group balances as at 31st March, 2022



## Notes to consolidated financial statements as at and for the year ended 31st March, 2023

## Note 41 : Additional regulatory Information required by schedule III to the companies act, 2013

- 1. The Group does not have any benami property held in its name. No proceedings have been initiated on or are pending against the Group for holding benami property under the Benami Transactions (Prohibition) Act, 1988 (45 of 1988) and Rules made thereunder.
- 2. The Group has not been declared wilful defaulter by any bank or financial institution or other lender or government or any government authority.
- 3. The Group has complied with the requirement with respect to number of layers as prescribed under section 2(87) of the Companies Act, 2013 read with the Companies (Restriction on number of layers) Rules, 2017.
- 4. <u>Utilisation of borrowed funds and share premium</u>
  - i) The Group has not advanced or loaned or invested funds to any other person(s) or entity(ies), including foreign entities (Intermediaries) with the understanding that the Intermediary shall:
    - (a) Directly or indirectly lend or invest in other persons or entities identified in any manner whatsoever by or on behalf of the Group (Ultimate Beneficiaries) or
    - (b) Provide any guarantee, security or the like to or on behalf of the ultimate beneficiaries.
  - ii) The Group has not received any fund from any person(s) or entity(ies), including foreign entities (Funding Party) with the understanding (whether recorded in writing or otherwise) that the Group shall:
    - (a) Directly or indirectly lend or invest in other persons or entities identified in any manner whatsoever by or on behalf of the Funding Party (Ultimate Beneficiaries) or
    - (b) Provide any guarantee, security or the like on behalf of the ultimate beneficiaries.
- 5. There is no income surrendered or disclosed as income during the year in tax assessments under the Income Tax Act, 1961 (such as search or survey), that has not been recorded in the books of account.
- 6. The Group has not traded or invested in crypto currency or virtual currency during the year.
- 7. The Group does not have any charges or satisfaction of charges which is yet to be registered with Registrar of Companies beyond the statutory period.

**Note 42 :** The Income Tax Department had carried out search and seizure operation on 22.12.2021 on various premises of the Company, its promoters and their group entities. In this regard, the management believes that there will not be any financial impact on the Company.

**Note 43 :** For financial year 2023, the Board recommended a final dividend of Re.1/- (par value of Rs. 10/- each) per equity share.

This payment is subject to the approval of shareholders in the Annual General Meeting (AGM) of the Company.

196 Veto Switchgears and Cables Ltd.



**Note 44 :** Figures of the previous year have been regrouped, reclassified and/or rearranged wherever necessary.

In terms of our report of even date

For C A S & Co. Chartered Accountants Firm Registration No. 111075W **For and of behalf of the Board** Veto Switchgears and Cables Limited

**Ajad Mehata** Partner Membership No. : 139040 **Akshay Kumar Gurnani** Managing Director & CEO DIN : 06888193 Narain Das Gurnani Whole Time Director & CFO DIN : 01970599

Place : Mumbai Date : 30.05.2023 Place : Jaipur Date : 30.05.2023 Varsha Ranee Choudhary Company Secretary



## **INDEPENDENT AUDITOR'S REPORT**

## To the Members Veto Switchgears and Cables Limited

## Report on the Audit of the Standalone Financial Statements

## Opinion

We have audited the Standalone financial statements of **Veto Switchgears and Cables Limited ("the Company")**, which comprise the balance sheet as at 31st March 2023, and the statement of Profit and Loss (Including Other Comprehensive Income), statement of cash flows and statement of changes in equity for the year then ended, and notes to the standalone financial statements, including a summary of significant accounting policies and other explanatory information.

In our opinion and to the best of our information and according to the explanations given to us, the aforesaid standalone Ind AS financial statements give the information required by the Act in the manner so required and give a true and fair view in conformity with the accounting principles generally accepted in India including the Ind AS, of the financial position of the Company as at 31st March 2023, and its financial performance including other comprehensive income, its cash flows and the changes in equity for the year ended on that date.

## **Basis for Opinion**

We conducted our audit in accordance with the Standards on Auditing (SAs) specified under section 143(10) of the Companies Act, 2013. Our responsibilities under those Standards are further described in the Auditor's Responsibilities for the Audit of the Standalone Financial Statements section of our report. We are independent of the Company in accordance with the Code of Ethics issued by the Institute of Chartered Accountants of India together with the ethical requirements that are relevant to our audit of the Standalone financial statements under the provisions of the Companies Act, 2013 and the Rules thereunder, and we have fulfilled our other ethical responsibilities in accordance with these requirements and the Code of Ethics. We believe that the audit evidence we have obtained is sufficient and appropriate to provide a basis for our opinion.

## **Key Audit Matters**

Key audit matters are those matters that, in our professional judgment, were of most significance in our audit of the Standalone financial statements of the current period. These matters were addressed in the context of our audit of the Standalone financial statements as a whole, and in forming our opinion thereon, and we do not provide a separate opinion on these matters. During the course of our audit, we have determined that there are no key audit matters to be communicated in our report.





## Information Other than the Financial Statements and Auditor's Report Thereon

The Company's Board of Directors is responsible for the other information. The other information comprises the information included in the management discussion and analysis Board's Report, Annual Report, Report on Corporate governance and Business Responsibility report but does not included in the standalone financial statements and our auditor's report thereon.

Our opinion on the standalone financial statements does not cover the other information and we do not express any form of assurance conclusion thereon.

In connection with our audit of the standalone financial statements, our responsibility is to read the other information and, in doing so, consider whether the other information is materially inconsistent with the Standalone financial statements or our knowledge obtained during the course of our audit or otherwise appears to be materially misstated. If, based on the work we have performed, we conclude that there is a material misstatement of this other information; we are required to report that fact. We have nothing to report in this regard.

# **Responsibilities of Management and Those Charged with Governance for the Financial Statements**

The Company's Board of Directors is responsible for the matters stated in section 134(5) of the Companies Act, 2013 ("the Act") with respect to the preparation of these Standalone financial statements that give a true and fair view of the financial position, financial performance including other comprehensive income, cash flows and changes in equity of the Company in accordance with the Ind AS and accounting principles generally accepted in India, including the IND AS specified under section 133 of the Act. This responsibility also includes maintenance of adequate accounting records in accordance with the provisions of the Act for safeguarding of the assets of the Company and for preventing and detecting frauds and other irregularities; selection and application of appropriate accounting policies; making judgments and estimates that are reasonable and prudent; and design, implementation and maintenance of adequate internal financial controls, that were operating effectively for ensuring the accuracy and completeness of the accounting records, relevant to the preparation and presentation of the financial statements that give a true and fair view and are free from material misstatement, whether due to fraud or error.

In preparing the Standalone financial statements, management is responsible for assessing the Company's ability to continue as a going concern, disclosing, as applicable, matters related to going concern and using the going concern basis of accounting unless management either intends to liquidate the Company or to cease operations, or has no realistic alternative but to do so.

Annual Report 2022-23 199





Those Board of Directors are also responsible for overseeing the Company's financial reporting process.

## Auditor's Responsibilities for the Audit of the Financial Statements

- 1. Our objectives are to obtain reasonable assurance about whether the Standalone financial statements as a whole are free from material misstatement, whether due to fraud or error, and to issue an auditor's report that includes our opinion. Reasonable assurance is a high level of assurance, but is not a guarantee that an audit conducted in accordance with SAs will always detect a material misstatement when it exists. Misstatements can arise from fraud or error and are considered material if, individually or in the aggregate, they could reasonably be expected to influence the economic decisions of users taken on the basis of these Standalone financial statements.
- 2. As part of an audit in accordance with SAs, we exercise professional judgment and maintain professional skepticism throughout the audit. We also
  - Identify and assess the risks of material misstatement of the Standalone financial statements, whether due to fraud or error, design and perform audit procedures responsive to those risks, and obtain audit evidence that is sufficient and appropriate to provide a basis for our opinion. The risk of not detecting a material misstatement resulting from fraud is higher than for one resulting from error, as fraud may involve collusion, forgery, intentional omissions, misrepresentations, or the override of internal control.
  - Obtain an understanding of internal control relevant to the audit in order to design audit procedures that are appropriate in the circumstances. Under section 143(3)(i) of the Companies Act, 2013, we are also responsible for expressing our opinion on whether the company has adequate internal financial controls system in place and the operating effectiveness of such controls.
  - Evaluate the appropriateness of accounting policies used and the reasonableness of accounting estimates and related disclosures made by management.
  - Conclude on the appropriateness of management's use of the going concern basis of accounting and, based on the audit evidence obtained, whether a material uncertainty exists related to events or conditions that may cast significant doubt on the Company's ability to continue as a going concern. If we conclude that a material uncertainty exists, we are required





to draw attention in our auditor's report to the related disclosures in the financial statements or, if such disclosures are inadequate, to modify our opinion. Our conclusions are based on the audit evidence obtained up to the date of our auditor's report. However, future events or conditions may cause the Company to cease to continue as a going concern.

- Evaluate the overall presentation, structure and content of the Standalone financial statements, including the disclosures, and whether the financial statements represent the underlying transactions and events in a manner that achieves fair presentation.
- 3. We communicate with those charged with governance regarding, among other matters, the planned scope and timing of the audit and significant audit findings, including any significant deficiencies in internal control that we identify during our audit.
- 4. We also provide those charged with governance with a statement that we have complied with relevant ethical requirements regarding independence, and to communicate with them all relationships and other matters that may reasonably be thought to bear on our independence, and where applicable, related safeguards.
- 5. From the matters communicated with those charged with governance, we determine those matters that were of most significance in the audit of the Standalone financial statements of the current period and are therefore the key audit matters. We describe these matters in our auditor's report unless law or regulation precludes public disclosure about the matter or when, in extremely rare circumstances, we determine that a matter should not be communicated in our report because the adverse consequences of doing so would reasonably be expected to outweigh the public interest benefits of such communication.

## Report on Other Legal and Regulatory Requirements

- 1. As required by the Companies (Auditor's Report) Order, 2020 ("the Order"), issued by the Central Government of India in terms of sub-section (11) of section 143 of the Companies Act, 2013, we give in the Annexure A statement on the matters specified in paragraphs 3 and 4 of the Order, to the extent applicable.
- 2. As required by Section 143(3) of the Act, we report that:
  - a) We have sought and obtained all the information and explanations which to the best of our knowledge and belief were necessary for the purposes of our audit.





- (b) In our opinion, proper books of account as required by law have been kept by the Company so far as it appears from our examination of those books.
- (c) The Standalone Ind AS financial statements dealt with by this Report are in agreement with the books of account.
- (d) In our opinion, the aforesaid Standalone financial statements comply with the IND AS as specified under Section 133 of the Act, read with Rule 7 of the Companies (Accounts) Rules, 2014.
- (e) On the basis of the written representations received from the directors as on 31st March, 2023 taken on record by the Board of Directors, none of the directors is disqualified as on 31st March, 2023 from being appointed as a director in terms of Section 164 (2) of the Act.
- (f) With respect to the adequacy of the internal financial controls over financial reporting of the Company and the operating effectiveness of such controls, refer to our separate Report in "Annexure B".
- (g) With respect to the other matters to be included in the Auditor's Report in accordance with Rule 11 of the Companies (Audit and Auditors) Rules, 2014, in our opinion and to the best of our information and according to the explanations given to us:
  - i. The Company has disclosed pending litigation in its financial statements (refer note no.32)
  - ii. The Company did not have any long-term contracts including derivative contracts for which there were any material foreseeable losses.
  - iii. There has been no delay in transferring amounts, required to be transferred, to the Investor Education and Protection Fund by the Company.
  - iv. (a) The Management has represented that, to the best of its knowledge and belief, no funds (which are material either individually or in the aggregate) have been advanced or loaned or invested (either from borrowed funds or share premium or any other sources or kind of funds) by the Company to or in any other person or entity, including foreign entity ("Intermediaries"), with the understanding, whether recorded in writing or otherwise, that the Intermediary shall, whether, directly or indirectly lend or invest in other persons or entities identified in any manner whatsoever by or on behalf of the Company ("Ultimate Beneficiaries") or provide any guarantee, security or the like on behalf of the Ultimate Beneficiaries;

(b) The Management has represented, that, to the best of its knowledge and belief, no funds (which are material either individually or in the aggregate) have been received by the Company from any person or entity, including foreign entity ("Funding Parties"), with the understanding, whether recorded in writing or otherwise, that the Company shall, whether, directly or indirectly, lend or invest in other persons or entities identified in any manner whatsoever by or on behalf of the Funding Party ("Ultimate Beneficiaries") or provide any guarantee, security or the like on behalf of the Ultimate Beneficiaries;



## CAS&CO CHARTED ACCOUNTANTS

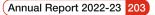
(c) Based on the audit procedures that have been considered reasonable and appropriate in the circumstances, nothing has come to our notice that has caused us to believe that the representations under sub-clause (i) and (ii) of Rule 11(e), as provided under (a) and (b) above, contain any material misstatement.

- v. The dividend declared and paid by the Company during the year is in accordance with Section 123 of the Act.
- vi. Proviso to Rule 3(1) of the Companies (Accounts) Rules, 2014 for maintaining books of account using accounting software which has a feature of recording audit trail (edit log) facility is applicable to the Company with effect from April 1, 2023, and accordingly, reporting under Rule 11(g) of Companies (Audit and Auditors) Rules, 2014 is not applicable for the financial year ended March 31, 2023.
- 3. In our opinion and to the best of our information and according to the explanations given to us, the remuneration paid by the Company to its directors during the year is in accordance with the provisions of section 197 of the Act.

For C A S & Co Chartered Accountants Firm's Registration No. 111075W

Place: Mumbai Date: May 30, 2023

Ajad Mehata Partner Mem. No. 139040 UDIN : 23139040BGXSXE6876







# Annexure "A" to the Independent Auditor's Report of even date on the financial statements of Veto Switchgears and Cables Limited for the year ended 31st March 2023.

As required by the Companies (Auditors Report) Order, 2020 and according to the information and explanations given to us during the course of the audit and on the basis of such checks of the books and records as were considered appropriate we report that:

- (i) In respect of the Company's Property, Plant and Equipment and Intangible Assets:
  - a. (A) The Company has maintained proper records showing full particulars, including quantitative details and situation of Property, Plant and Equipment and relevant details of right-of-use assets.

(B) The Company has maintained proper records showing full particulars of intangible assets.

- b. The Company has a program of physical verification of Property, Plant and Equipment and right-of-use assets so to cover all the assets once every three years which, in our opinion, is reasonable having regard to the size of the Company and the nature of its assets. Pursuant to the program, certain Property, Plant and Equipment were due for verification during the year and were physically verified by the Management during the year. According to the information and explanations given to us, no material discrepancies were noticed on such verification.
- c. According to the information and explanations given to us and on the basis of our examination of the records of the Company the title deeds are held in the name of the company.
- d. The Company has not revalued any of its Property, Plant and Equipment (including right-of-use assets) and intangible assets during the year.
- e. No proceedings have been initiated during the year or are pending against the Company as at March 31, 2023 for holding any benami property under the Benami Transactions (Prohibition) Act, 1988 (as amended in 2016) and rules made thereunder.
- (ii) (a) The inventories have been physically verified by the management during the year at reasonable intervals. No material discrepancies were noticed on physical verification of inventories by the management.

(b) During the year, the company has been sanctioned working capital limits in excess of five crore rupees, in aggregate from bank on the basis of security of current assets. The quarterly returns filed by the company with such bank were in agreement with the books of accounts

(iii) The Company has made investments in a Subsidiary Companies and granted unsecured loans to a Subsidiary Companies, in respect of which:

(a) The Company has provided unsecured loans to its Subsidiary Companies amounting to Rs. 2961.42 lakhs and balance outstanding at the balance sheet date was Rs. 2649.59 lakhs. The Company has not provided any advances in the nature of loans or stood guarantee or provided security to any other entity during the year.



## CAS&CO CHARTED ACCOUNTANTS

(b) In our opinion, the investments made and the terms and conditions of the grant of loans, during the year are, prima facie, not prejudicial to the Company's interest.

(c) In respect of loans granted by the Company, no repayment schedule has been stipulated for repayment of principal and interest.

(d) In respect of loans granted by the Company, there is no overdue amount remaining outstanding as at the balance sheet date.

(e) No loan granted by the Company which has fallen due during the year, has been renewed or extended or fresh loans granted to settle the overdues of existing loans given to the same parties.

(f) The company has granted unsecured loans repayable on demand to its Subsidiary Company amounting to Rs. 2961.42 lakhs and balance outstanding at the balance sheet date was Rs. 2649.59 lakhs which are 100% to the total loans granted.

The Company has not provided any guarantee or security or granted any advances in the nature of loans, secured or unsecured, to companies, firms, Limited Liability Partnerships or any other parties.

- (iv) Based on information and explanation given to us in respect of loans, investments, guarantees and securities, the Company has complied with the provisions of Sections of Section 185 and 186 of the Act.
- (v) In our opinion and according to the information and explanation given to us, the Company has not accepted any deposit from the public in accordance with the provisions of sections 73 to 76 or amounts which are deemed to be deposits of the Act and the rules framed there under. Hence, reporting under clause 3(v) of the Order is not applicable.
- (vi) The Central Government has prescribed the maintenance of cost record under Section 148(1) of the Act. We have not reviewed the cost records maintained by the Company but based on the information submitted by the Company we are of the view that such accounts and records have been made and duly maintained.
- (vii) (a) Accordingly to the records of the Company, the undisputed statutory dues including Goods and Services Tax, Provident Fund, Employees' State Insurance, Income Tax, Sales Tax, Service Tax, duty of Customs, duty of Excise, Value Added Tax, Cess, Goods and Service Tax and other statutory dues wherever applicable have regularly been deposited with the appropriate authorities. There are no undisputed amount payable in respect of such statutory dues which have remained outstanding as at 31st March, 2023 for a period more than six months from the date they became payable.

(b) According to the information and explanations given to us, there are no statutory dues referred to in sub-clause(a) on account of any dispute with the relevant authorities.

(viii) According to the information and explanations given to us, there were no transactions relating to previously unrecorded income that have been surrendered or disclosed as income during the year in the tax assessments under the Income Tax Act, 1961 (43 of 1961).





(ix) (a) Based on our audit procedure and as per the information and explanation given by the management, the company has not defaulted in repayment of loans or other borrowings or in the payment of interest thereon to any lender.

(b) According to the information and explanations given to us, the Company is not declared as } wilful defaulter by by any bank or financial institution or other Lender.

(c) According to the information and explanations given to us, term loans were applied for the purpose for which the loans were obtained.

(d) According to the information and explanations given to us, funds raised on short term basis have not been utilised for long term purposes.

(e) The Company has not taken any funds from any entity or person on account of or to meet the obligations of its subsidiaries, associates or joint ventures.

(f) The Company has not raised any loans during the year on the pledge of securities held in its subsidiaries, joint ventures or associate companies.

 (a) The Company has not raised any money by way of initial public offer, further public offer (including debt instruments) during the year. Accordingly, the provisions of Clause 3(x)(a) of the Order are not applicable to the Company.

(b) During the year, the Company has not made any preferential allotment or private placement of shares or convertible debentures (fully or partly or optionally) and hence reporting under clause 3(x)(b) of the Order is not applicable.

(xi) (a) According to the information and explanations given to us, no fraud by the Company or any fraud on the Company has been noticed or reported during the year.

(b) According to the information and explanations given to us, No report under sub-section (12) of section 143 of the Companies Act has been filed in Form ADT-4 as prescribed under rule 13 of Companies (Audit and Auditors) Rules, 2014 with the Central Government, during the year and upto the date of this report.

- (c) According to the information and explanations given to us, the Company has not received any whistle blower Complaints during the year.
- (xii) In our opinion and according to the information and explanations given to us, the Company is not a nidhi company. Accordingly, paragraph 3(xii) of the Order is not applicable.
- (xiii) According to the information and explanations given to us and based on our examinations of the records of the Company, transactions with the related parties are in compliance with sections 177 and 188 of the Act, where applicable. The details of such related party transactions have been disclosed in the financial statements as required by applicable accounting standards.
- (xiv) (a) In our opinion the Company has an adequate internal audit system commensurate with the size and the nature of its business.





(b) We have considered, the internal audit reports for the year under audit, issued to the Company during the year and till date, in determining the nature, timing and extent of our audit procedures.

- (xv) According to the information and explanations given to us and based on our examination of the records, the Company has not entered into non-cash transactions with directors or persons connected with him. Accordingly, paragraph 3(xv) of the Order is not applicable.
- (xvi) In our opinion, the Company is not required to be registered under section 45-IA of the Reserve Bank of India Act, 1934. Hence, reporting under clause 3(xvi)(a), (b), (c) and (d) of the Order is not applicable.
- (xvii) The Company has not incurred cash losses during the financial year covered by our audit and the immediately preceding financial year.

(xviii) There has been no resignation of the statutory auditors of the Company during the year.

- (xix) On the basis of the financial ratios, ageing and expected dates of realisation of financial assets and payment of financial liabilities, other information accompanying the financial statements and our knowledge of the Board of Directors and Management plans and based on our examination of the evidence supporting the assumptions, nothing has come to our attention, which causes us to believe that any material uncertainty exists as on the date of the audit report indicating that Company is not capable of meeting its liabilities existing at the date of balance sheet as and when they fall due within a period of one year from the balance sheet date. We, however, state that this is not an assurance as to the future viability of the Company. We further state that our reporting is based on the facts up to the date of the audit report and we neither give any guarantee nor any assurance that all liabilities falling due within a period of one year from the balance sheet date, will get discharged by the Company as and when they fall due.
- (xx) There are no unspent amounts towards Corporate Social Responsibility (CSR) Accordingly, reporting under clause 3(xx) of the Order is not applicable for the year.

For C A S & Co Chartered Accountants Firm's Registration No. 111075W

Place: Mumbai Date: May 30, 2023

**Ajad Mehata** Partner **Mem. No. 139040** UDIN : 23139040BGXSXE6876





Annexure "B" to the Independent Auditor's Report of even date on the Standalone Ind AS financial statements of Veto Switchgears and Cables Limited for the year ended 31st March 2023.

# Report on the Internal Financial Controls under Clause (i) of Sub-section 3 of Section 143 of the Companies Act, 2013 ("the Act")

We have audited the internal financial controls over financial reporting of Veto Switchgears and Cables Limited ("the Company") as of March 31, 2023 in conjunction with our audit of the Standalone Ind AS financial statements of the Company for the year ended on that date.

## Management's Responsibility for Internal Financial Controls

The Company's management is responsible for establishing and maintaining internal financial controls based on the internal control over financial reporting criteria established by the Company considering the essential components of internal control stated in the Guidance Note on Audit of Internal Financial Controls over Financial Reporting issued by the Institute of Chartered Accountants of India ("ICAI"). These responsibilities include the design, implementation and maintenance of adequate internal financial controls that were operating effectively for ensuring the orderly and efficient conduct of its business, including adherence to company's policies, the safeguarding of its assets, the prevention and detection of frauds and errors, the accuracy and completeness of the accounting records, and the timely preparation of reliable financial information, as required under the Companies Act, 2013.

## Auditors' Responsibility

Our responsibility is to express an opinion on the Company's internal financial controls over financial reporting based on our audit. We conducted our audit in accordance with the Guidance Note on Audit of Internal Financial Controls Over Financial Reporting (the "Guidance Note") and the Standards on Auditing, issued by ICAI and deemed to be prescribed under section 143(10) of the Companies Act, 2013, to the extent applicable to an audit of internal financial controls, both issued by ICAI. Those Standards and the Guidance Note require that we comply with ethical requirements and plan and perform the audit to obtain reasonable assurance about whether adequate internal financial controls over financial controls and if such controls operated effectively in all material respects.

Our audit involves performing procedures to obtain audit evidence about the adequacy of the internal financial controls system over financial reporting and their operating effectiveness.

Our audit of internal financial controls over financial reporting included obtaining an understanding of internal financial controls over financial reporting, assessing the risk that a material weakness exists, and testing and evaluating the design and operating effectiveness of internal control based on the assessed risk. The procedures selected depend on the auditor's judgement, including the assessment of the risks of material misstatement of the financial statements, whether due to fraud or error.



# CAS&CO CHARTED ACCOUNTANTS

We believe that the audit evidence we have obtained is sufficient and appropriate to provide a basis for our audit opinion on the Company's internal financial controls system over financial reporting.

## Meaning of Internal Financial Controls Over Financial Reporting

A Company's internal financial control over financial reporting is a process designed to provide reasonable assurance regarding the reliability of financial reporting and the preparation of financial statements for external purposes in accordance with generally accepted accounting principles. A company's internal financial control over financial reporting includes those policies and procedures that (1) pertain to the maintenance of records that, in reasonable detail, accurately and fairly reflect the transactions and dispositions of the assets of the company; (2) provide reasonable assurance that transactions are recorded as necessary to permit preparation of financial statements in accordance with generally accepted accounting principles, and that receipts and expenditures of the Company are being made only in accordance with authorizations of management and directors of the Company; and (3) provide reasonable assurance regarding prevention or timely detection of unauthorized acquisition, use, or disposition of the company's assets that could have a material effect on the financial statements.

## Inherent Limitations of Internal Financial Controls Over Financial Reporting

Because of the inherent limitations of internal financial controls over financial reporting, including the possibility of collusion or improper management override of controls, material misstatements due to error or fraud may occur and not be detected. Also, projections of any evaluation of the internal financial controls over financial reporting to future periods are subject to the risk that the internal financial control over financial reporting may become inadequate because of changes in conditions, or that the degree of compliance with the policies or procedures may deteriorate.

## Opinion

In our opinion, the Company has, in all material respects, an adequate internal financial controls system over financial reporting and such internal financial controls over financial reporting were operating effectively as at March 31, 2023, based on the internal control over financial reporting criteria established by the Company considering the essential components of internal control stated in the Guidance Note on Audit of Internal Financial Controls Over Financial Reporting issued by the ICAI.

For C A S & Co Chartered Accountants Firm's Registration No. 111075W

**Ajad Mehata** Partner **Mem. No. 139040** UDIN : 23139040BGXSXE6876 Place: Mumbai Date: May 30, 2023



#### Veto Switchgears and Cables Limited Balance Sheet as at 31st March, 2023

		<b>A</b> = =4	(Rs. In Lakhs)
Particulars	Notes	As at 31st March, 2023	As at 31st March, 2022
ASSETS			
Non-Current Assets			
Property, Plant and Equipment	3A	1,018.02	1,071.67
Other Intangible assets	3B	-	
Investment Property	3C	1,340.38	1,366.39
Right of Use Asset	3D	33.70	113.95
Financial Asset			0.005.05
Investments	4	3,935.95	3,935.95
Loans	5	2,649.59	2,749.98
Other financial assets	6	205.04	181.49
Deferred tax asset (net)	7	381.27	329.61
Total Non-Current Assets		9,563.94	9,749.04
Current Assets			
Inventories	8	6,746.84	6,967.55
Financial Asset			
Trade receivables	9	8,830.96	7,411.48
Cash and cash equivalents	10	382.09	227.53
Other Current Asset	11	678.60	708.54
Total Current Assets		16,638.49	15,315.10
TOTAL ASSETS		26,202.43	25,064.14
EQUITY AND LIABLITIES			
Equity			
	10	1 0 1 1 5 0	1 011 50
Equity Share capital	12	1,911.50	1,911.50
Other equity		19,146.99	17,048.18
Total Equity		21,058.49	18,959.68
Liabilities			
Non-current Liabilities			
Financial liabilities			
Borrowings	13	1,034.09	336.81
Lease liabilities	14	18.01	43.60
Other financial liabilities	15	420.62	563.95
Provisions	16	41.24	29.12
Total Non-current Liabilities		1,513.96	973.48
Current Liabilities			
Financial liabilities			
Borrowings	17	1,693.39	3,366.61
Trade payables	18		
<ul> <li>Due to micro and small enterprises</li> </ul>		740.24	665.36
- Due to Others		592.34	309.41
Lease liabilities	14	10.60	47.45
Other financial liabilities	19	312.18	358.45
Other current liabilities	20	141.99	136.14
Provisions	16	16.31	16.78
Income Tax Liabilities (Net)	21	122.93	230.78
Total Current Liabilities		3,629.98	5,130.98
TOTAL EQUITY AND LIABILITIES		26,202.43	25,064.14
Notes 1 to 49 form an integral part of the standald			
This is the Balance Sheet referred to in our audit repo		a and	
For C A S & Co	For and on behalf of the B		
Chartered Accountants Firm Registration No. 111075W	Veto Switchgears and Cable		
_			
Alad Mahata	Akoboy Kumor Ourrant		Norain Deo Curreni
Ajad Mehata	Akshay Kumar Gurnani		Narain Das Gurnani
Partner	Managing Direcor & CEO		Whole Time Director & CFO
Membership No. : 139040	DIN : 06888193	L	DIN : 01970599
Place: Mumboi			Varaba Banaa Chaudhara
Place: Mumbai Date : 30.05.2023	Place: Jaipur Date :30.05.2023		Varsha Ranee Choudhary
	Date . 30.03.2023	(	Company Secretary

210 Veto Switchgears and Cables Ltd.



#### Veto Switchgears and Cables Limited Statement of Profit and Loss for the year ended 31st March ,2023

	-		(Rs. In Lakhs)
Particulars	Notes	Year ended 31st March, 2023	Year ended 31st March, 2022
		5 ISt March, 2025	515t Watch, 2022
INCOME			
Revenue from operation	22	19,606.47	17,365.84
Other income	23	1,288.68	1,031.26
Total Income		20,895.15	18,397.09
EXPENSES			
Cost of materials consumed	24	7,454.56	7,184.96
Purchases of stock-in-trade	25	6,796.14	5,586.28
Changes in inventories of finished goods and stock in trade	26	36.23	(622.65)
Employee benefits expense	27	1,112.08	1,076.80
Finance costs	28	380.89	323.37
Depreciation and amortisation expense	20	233.09	257.91
	30		
Other expenses	50	1,774.11	1,514.42
Total Expenses		17,787.10	15,321.08
Profit before tax (A-B)		3,108.03	3,076.00
Tax expenses :			
- Current tax		757.99	829.12
- Deferred tax liability / (asset)		(53.44)	(54.49)
- Tax for earlier years		118.71	39.35
Total Tax Expenses		823.26	813.99
Total Tax Expenses		023.20	013.99
Net Profit for the year		2,284.79	2,262.02
Other comprehensive income (OCI)			
Items not to be reclassified subsequently to profit or loss :			
- Re-measurement gains / (Loss) on defined benefits plans		6.95	10.13
- Income tax effect on above		(1.78)	(2.60)
Total Other comprehensive income (OCI)		5.17	7.54
Total comprehensive income for the year (E-F)		2,289.96	2,269.56
Earnings per equity share	31		
(Nominal value of share Rs.10 each)			
- Basic		11.95	11.83
- Diluted		11.95	11.83
Notes 1 to 49 form an integral part of the standalone financ			
This is the statement of profit and loss referred to in our audit re	port of even date		
For C A S & Co	For and on behalf of the Boa		
Chartered Accountants	Veto Switchgears and Cables	Limited	
Firm Registration No. 111075W			
Ajad Mehata	Akshay Kumar Gurnani	Narain Das Gurnani	
Partner	Managing Direcor & CEO	Whole Time Director & CF	=0
Membership No. : 139040	DIN : 06888193	DIN : 01970599	0
Place: Mumbai	Place: Jaipur	Varsha Ranee Choudha	ry
Date : 30.05.2023	Date : 30.05.2023	Company Secretary	

Annual Report 2022-23 211



#### Veto Switchgears and Cables Limited Cash Flow Statement For the year ended 31st March, 2023

Cash Flow Statement For the yea	ir ended 31st March, 2023	(Rs. In Lakhs)
	Year ended	Year ended
Particulars	31st March, 2023	31st March, 2022
A. Cash flow from operating activities		
Net profit before taxation	3.108.0	3,076.00
Adjustments for:	5,100.0	5 5,070.00
Depreciation on fixed assets	233.0	09 257.91
Profit on sale of fixed assets	233.(0.7	
Finance costs	380.8	, , , ,
Interest income		
	(310.5	, , , ,
Rent received	(90.	
Remeasurement of defined benefit plans as per actuarial valuation	6.9	
Sundry balances written off	0.2	
Provision for expected credit loss on trade receivables	72.3	
Dividend Received from Subsidiary company	(827.9	· · · · · ·
Operating profit before working capital changes	2,572.7	74 2,767.52
Adjustments for :		
Decrease / (increase) in trade receivables	(1,491.8	32) (1,287.66)
Decrease / (increase) in inventories	220.7	72 (456.21)
Decrease / (increase) in other financial assets	(23.5	55) 16.43
Decrease / (increase) in other assets	29.7	,
(Decrease) / Increase in provisions	11.6	· · · ·
(Decrease) / Increase in trade and other payables	357.8	
(Decrease) / Increase in other financial liabilities	(189.6	( )
Increase / (Decrease) in other current liabilities	5.8	,
Cash generated from / (used in) operations	1,493.9	
Direct taxes paid	(984.5	
Net cash flow from operating activities	(A) 508.9	, , ,
Not cash now nom operating activities	(~) 500.	105.00
B. Cash flow from investing activities		
Purchase of property, plant and equipment (including capital work in progres	s) (101.2	22) (44.74)
Sale of fixed assets	0.2	, , , ,
Loans & advances received back / (given)	100.3	38 (958.42)
Investment made / (Proceeds) from sale of equity instruments	-	-
Interest received	310.9	
Rent received	90.7	
Dividend received	827.9	
Net cash flow from / (used in) investment activities	(B) <u>1,228.2</u>	21 33.16
C. Cash Flow from Financing Activities		
Proceeds from long-term borrowings	730.5	51 341.17
Repayment of long-term borrowings	(33.2	23) (16.59)
Proceeds from / (Repayment of) short-term borrowings (net)	(1,673.2	
Payment of lease liabilities	(38.	
Dividend Paid	(191.7	
Interest paid	(377.4	
Net cash flow from / (used in) financing activities	(C) (1,582.0	· · · · ·
Net increase / (decrease) in cash and cash equivalents A+B+	C 154.	54 (02.64)
		( )
Cash and cash equivalents at the beginning of the year		
Cash and cash equivalents at the end of the year	382.0	09 227.53



#### Cash Flow Statement For the year ended 31st March, 2023

		(Rs. In Lakhs)	
Particulars	Year ended	Year ended	
	31st March, 2023	31st March, 2022	
Components of cash and cash equivalents considered only for	the purpose of cash flow statement		
Cash on hand	11.02	7.47	
Balances with bank on current account	371.07	220.06	
	382.09	227.53	

Note :

The cash flow statement has been prepared under the indirect method as set out in Indian Accounting Standard (Ind AS 7) statement of cash flows.

#### Notes 1 to 49 form an integral part of the standalone financial statements

This is the Cash Flow Statement referred to in our audit report of even date

For C A S & Co Chartered Accountants Firm Registration No. 111075W

**Ajad Mehata** Partner Membership No. : 139040 For and on behalf of the Board Veto Switchgears and Cables Limited

Akshay Kumar Gurnani<br/>Managing Direcor & CEONarain Da<br/>Whole Tim<br/>DIN : 06888193DIN : 0197

Narain Das Gurnani Whole Time Director & DIN : 01970599

Place: Mumbai Date: 30.05.2023 Place: Jaipur Date: 30.05.2023 Varsha Ranee Choudhary Company Secretary



#### Veto Switchgears and Cables Limited Statement of Changes in Equity for the year ended 31st March, 2023

#### (A) Equity share capital

Particulars	Number	(Rs. In Lakhs)
Equity shares of Rs. 10 each issued, subscribed and paid		
As at 31 March 2021	1,91,14,955	1,911.50
Issue of equity shares	-	-
As at 31 March 2022	1,91,14,955	1,911.50
Issue of equity shares	-	-
As at 31 March 2023	1,91,14,955	1,911.50

Current reporting period				(Rs. In Lakhs)
	Equity Share Capital due to	at the beginning of the current	Equity share capital during	Balance at the end of the current reporting period
1,911.50	-	1,911.50	-	1,911.50

#### Previous reporting period Balance at the beginning of the previous reporting period Changes in Retained balance Changes in Balance at the at the beginning of Equity Share Equity share end of the Capital due to the previous capital during previous prior period reporting period the previous reporting period errors year 1,911.50 1,911.50 1,911.50

#### B) Other equity

B) Other equity					(Rs. In Lakhs)
	R	eserves and surplus	Other comprehensive income	Total equity	
Particulars	Securities premium reserve	Retained earnings	Capital Reserve	Gain / (loss) on fair value of defined benefit plans	attributable to equity holders
As at 31 March 2021	2,424.33	10,596.97	1,912.50	35.98	14,969.78
Total comprehensive income for the year	-	2,262.02	-	7.54	2,269.55
Dividend Paid (Rs.1 per share)	-	(191.15)	-	-	(191.15)
As at 31 March 2022	2,424.33	12,667.84	1,912.50	43.51	17,048.18
Total comprehensive income for the year	-	2,284.79	-	5.17	2,289.96
Dividend Paid (Rs.1 per share)	-	(191.15)	-	-	(191.15)
As at 31 March 2023	2,424.33	14,761.48	1,912.50	48.68	19,146.99

#### Description of nature and purpose of reserve

#### **Securities Premium Reserve**

Securities Premium Reserve is used to record the premium on issue of shares. The reserve is utilised in accordance with the provisions of the Act.

#### **Retained Earnings**

Retained Earnings represents surplus/accumulated earnings of the Company and are available for distribution to shareholders.

#### **Capital Reserve**

Capital Reserve represents reserves of the Company on the forfeiture of the upfront subscription amount received on the share warrants, on non-excercise of option before the due date to convert such warrants into equity shares. The reserve is utilised in accordance with the provisions of the Act.

#### Gain / (loss) on fair value of defined benefit plans

The Company has recognised remeasurement gains/ (loss) on defined benefit plans in OCI. These changes are accumulated within the OCI reserve within other equity. The Group transfers amounts from this reserve to retained earnings when the relevant obligations are derecognised.



This is the Statement of Changes in Equity referred to in our audit report of even date

For C A S & Co Chartered Accountants Firm Registration No. 111075W

**Ajad Mehata** Partner Membership No. : 139040

Place: Mumbai Date: 30.05.2023 For and on behalf of the Board of Directors Veto Switchgears and Cables Limited

Akshay Kumar Gurnani Managing Direcor & CEO DIN : 06888193

Place: Jaipur Date: 30.05.2023 Narain Das Gurnani Whole Time Director & CFO DIN : 01970599

Varsha Ranee Choudhary Company Secretary



# Notes to standalone financial statements for the year ended 31st March, 2023

## Note 1 Corporate Information

Veto Switchgears and Cables Limited (the Company) is a listed public company domiciled in India and incorporated under the provisions of the Companies Act, 1956. The Company has its manufacturing unit at Haridwar. The Company is engaged in manufacturing of wires & cables, electrical accessories & also deals in LED lighting, CFL & Fans.

## Note 2.1 Significant Accounting Policies

## i) Basis of Preparation

The financial statements of the Company have been prepared to comply in all material respects with the Indian Accounting Standards ("Ind AS") notified under the Companies (Accounting Standards) Rules, 2015.

The financial statements have been prepared under the historical cost convention with the exception of certain financial assets and liabilities which have been measured at fair value, on an accrual basis of accounting.

All the assets and liabilities have been classified as current and non-current as per normal operating cycle of the Company and other criteria set out in as per the guidance set out in Schedule III to the Act. Based on nature of services, the Company ascertained its operating cycle as 12 months for the purpose of current and non-current classification of asset and liabilities.

The Company's financial statements are reported in Indian Rupees, which is also the Company's functional currency, and all values are rounded to the nearest Rupees, except when otherwise indicated.

The standalone financial statements (the financial statements) of the Company for the year ended 31st March 2023 were authorised for ssue in accordance with resolution of the Board of Directors on May 30th, 2023.

## ii) Accounting Estimates

The preparation of the financial statements, in conformity with the Ind AS, requires the management to make estimates and assumptions that affect the application of accounting policies and the reported amounts of assets and liabilities and disclosure of contingent liabilities as at the date of financial statements and the results of operation during the reported period. Although these estimates are based upon management's best knowledge of current events and actions, actual results could differ from these estimates which are recognised in the period in which they are determined.

## **Estimates and assumptions**

The key assumptions concerning the future and other key sources of estimation uncertainty at the reporting date, that have a significant risk of causing a material adjustment to the carrying amounts of assets and liabilities within the next financial year. The Company based its assumptions and estimates on parameters available when the financial statements were



prepared. Existing circumstances and assumptions about future developments, however, may change due to market changes or circumstances arising that are beyond the control of the Company. Such changes are reflected in the financial statements in the period in which changes are made and, if material, their effects are disclosed in the notes to the financial statements.

## **Deferred tax assets**

In assessing the realisability of deferred income tax assets, management considers whether some portion or all of the deferred income tax assets will not be realized. The ultimate realization of deferred income tax assets is dependent upon the generation of future taxable income during the periods in which the temporary differences become deductible. Management considers the scheduled reversals of deferred income tax liabilities, projected future taxable income, and tax planning strategies in making this assessment. Based on the level of historical taxable income and projections for future taxable income over the periods in which the deferred income tax assets are deductible, management believes that the Company will realize the benefits of those deductible differences. The amount of the deferred income tax assets of the reduced in the near term if estimates of future taxable income during the carry forward period are reduced.

# **Defined benefit plans**

The cost and present value of the gratuity obligation and compensated absences are determined using actuarial valuations. An actuarial valuation involves making various assumptions that may differ from actual developments in the future. These include the determination of the discount rate, future salary increases, attrition rate and mortality rates. Due to the complexities involved in the valuation and its long-term nature, a defined benefit obligation is highly sensitive to changes in these assumptions. All assumptions are reviewed at each reporting date.

## **Impairment of Receivables**

The impairment provisions of financial receivables based on the assumptions about risk of default and expected loss rates.

# iii) Property, Plant and Equipment

Property, Plant and Equipment are stated at cost of acquisition including attributable interest and finance costs, if any, till the date of acquisition/ installation of the assets less accumulated depreciation and accumulated impairment losses, if any. Subsequent expenditure relating to Property, Plant and Equipment is capitalised only when it is probable that future economic benefits associated with the item will flow to the Company and the cost of the item can be measured reliably. All other repairs and maintenance costs are charged to the Statement of Profit and Loss as incurred. The cost and related accumulated depreciation are eliminated from the financial statements, either on disposal or when retired from active use and the resultant gain or loss are recognised in the Statement of Profit and Loss.

Capital work-in-progress, representing expenditure incurred in respect of assets under development and not ready for their intended use, are carried at cost.



# iv) Intangible Assets

Costs relating to acquisition of trademarks are capitalised as "Intangible Assets" On transition to Ind AS, the Company has opted to continue with the carrying values measured under the previous GAAP as at 1st April 2016 of its Intangible Assets and used that carrying value as the deemed cost.

# v) Depreciation/Amortisation

# Depreciation/amortisation is provided:

Depreciable amount for assets is the cost of an asset, or other amount substituted for cost, less its estimated residual value. Depreciation on Property, Plant & Equipment of the company has been provided as per the Written Down value method as per the useful lives of the respective Property, Plant & Equipment in the manner as prescribed by Schedule II of the Act. Leasehold improvements are written off over the noncancellable period of lease. Leasehold land have not been amortised being a perpetual in nature. Goodwill & Trade marks has been amortized over a period of five years.

# vi) Financial Instruments

A financial instrument is any contract that gives rise to a financial asset of one entity and a financial liability or equity instrument of another entity.

# a) Financial Assets

# **Initial Recognition**

In the case of financial assets, not recorded at fair value through profit or loss (FVPL), financial assets are recognised initially at fair value plus transaction costs that are directly attributable to the acquisition of the financial asset. Purchases or sales of financial assets that require delivery of assets within a time frame established by regulation or convention in the market place (regular way trades) are recognised on the trade date, i.e., the date that the Company commits to purchase or sell the asset.

# Subsequent Measurement

For purposes of subsequent measurement, financial assets are classified in following categories:

# **Financial Assets at Amortised Cost**

Financial assets are subsequently measured at amortised cost if these financial assets are held within a business model with an objective to hold these assets in order to collect contractual cash flows and the contractual terms of the financial asset give rise on specified dates to cash flows that are solely payments of principal and interest on the principal amount outstanding. Interest income from these financial assets is included in finance income using the effective interest rate ("EIR") method. Impairment gains or losses arising on these assets are recognised in the Statement of Profit and Loss.

# Financial Assets Measured at Fair Value

Financial assets are measured at fair value through OCI if these financial assets are held within a business model with an objective to hold these assets in order to collect contractual cash flows or to sell these financial assets and the contractual terms of the financial asset give rise on specified dates to cash flows that are solely payments of principal and interest on the principal amount outstanding.



Movements in the carrying amount are taken through OCI, except for the recognition of impairment gains or losses, interest revenue and foreign exchange gains and losses which are recognised in the Statement of Profit and Loss.

Financial asset not measured at amortised cost or at fair value through OCI is carried at FVPL.

On transition to Ind AS, the Company has opted to continue with the carrying values measured under the previous GAAP as at 1st April 2016 of its equity investments in subsidiaries and used that carrying value as the deemed cost of these investments on the date of transition i.e. 1st April 2016.

## Impairment of Financial Assets

In accordance with Ind AS 109, the Company applies the expected credit loss ("ECL") model for measurement and recognition of impairment loss on financial assets and credit risk exposures. The Company follows 'simplified approach' for recognition of impairment loss allowance on trade receivables. Simplified approach does not require the Company to track changes in credit risk. Rather, it recognises impairment loss allowance based on lifetime ECL at each reporting date, right from its initial recognition.

For recognition of impairment loss on other financial assets and risk exposure, the Company determines that whether there has been a significant increase in the credit risk since initial recognition. If credit risk has not increased significantly, 12-month ECL is used to provide for impairment loss. However, if credit risk has increased significantly, lifetime ECL is used. If, in a subsequent period, credit quality of the instrument improves such that there is no longer a significant increase in credit risk since initial recognition, then the entity reverts to recognising impairment loss allowance based on 12-month ECL

ECL is the difference between all contractual cash flows that are due to the group in accordance with the contract and all the cash flows that the entity expects to receive (i.e., all cash shortfalls), discounted at the original EIR. Lifetime ECL are the expected credit losses resulting from all possible default events over the expected life of a financial instrument. The 12-month ECL is a portion of the lifetime ECL which results from default events that are possible within 12 months after the reporting date.

ECL impairment loss allowance (or reversal) recognised during the period is recognised as income/ expense in the Statement of Profit and Loss.

## **De-recognition of Financial Assets**

The Company de-recognises a financial asset only when the contractual rights to the cash flows from the asset expire, or it transfers the financial asset and substantially all risks and rewards of ownership of the asset to another entity.

If the Company neither transfers nor retains substantially all the risks and rewards of ownership and continues to control the transferred asset, the Company recognizes its retained interest in the assets and an associated liability for amounts it may have to pay.

If the Company retains substantially all the risks and rewards of ownership of a transferred financial asset, the Company continues to recognise the financial asset and also recognises a collateralised borrowing for the proceeds received.



# b) Equity Instruments and Financial Liabilities

Financial liabilities and equity instruments issued by the Company are classified according to the substance of the contractual arrangements entered into and the definitions of a financial liability and an equity instrument.

## **Equity Instruments**

An equity instrument is any contract that evidences a residual interest in the assets of the Company after deducting all of its liabilities. Equity instruments which are issued for cash are recorded at the proceeds received, net of direct issue costs. Equity instruments which are issued for consideration other than cash are recorded at fair value of the equity instrument.

# **Financial Liabilities**

# 1) Initial Recognition

Financial liabilities are classified, at initial recognition, as financial liabilities at FVPL, loans and borrowings and payables as appropriate. All financial liabilities are recognised initially at fair value and, in the case of loans and borrowings and payables, net of directly attributable transaction costs.

# 2) Subsequent Measurement

The measurement of financial liabilities depends on their classification, as described below.

## **Financial liabilities at FVPL**

Financial liabilities at FVPL include financial liabilities held for trading and financial liabilities designated upon initial recognition as at FVPL. Financial liabilities are classified as held for trading if they are incurred for the purpose of repurchasing in the near term. Gains or losses on liabilities held for trading are recognised in the Statement of Profit and Loss.

## Financial liabilities at amortised cost

After initial recognition, interest-bearing loans and borrowings are subsequently measured at amortised cost using the EIR method. Any difference between the proceeds (net of transaction costs) and the settlement or redemption of borrowings is recognised over the term of the borrowings in the Statement of Profit and Loss.

Amortised cost is calculated by taking into account any discount or premium on acquisition and fees or costs that are an integral part of the EIR. The EIR amortisation is included as finance costs in the Statement of Profit and Loss.

# 3) De-recognition of Financial Liabilities

Financial liabilities are de-recognised when the obligation specified in the contract is discharged, cancelled or expired. When an existing financial liability is replaced by another from the same lender on substantially different terms, or the terms of an existing liability are substantially modified, such an exchange or modification is treated as de-recognition of the original liability and recognition of a new liability. The difference in the respective carrying amounts is recognised in the Statement of Profit and Loss.



## c) Offsetting Financial Instruments

Financial assets and financial liabilities are offset and the net amount is reported in the Balance Sheet if there is a currently enforceable legal right to offset the recognised amounts and there is an intention to settle on a net basis to realise the assets and settle the liabilities simultaneously.

## vii) Inventories

Inventories are valued as follows:

- a. Finished Goods are valued at lower of cost or net realisable value\*.
- b. Raw Materials are valued at lower of cost or net realisable value\*\*.
- c. Packing Materials are valued at cost or net realizable value\*\*.
- d. Stock in Trade is valued at lower of cost or net realisable value\*\*.
  - \* Cost is arrived at on retail method.
  - \*\* Cost is arrived at on weighted average cost method.

## viii) Employee Benefits

## a) Defined Contribution Plan

Contributions to defined contribution schemes such as provident fund, employees' state insurance, labour welfare are charged as an expense based on the amount of contribution required to be made as and when services are rendered by the employees. The above benefits are classified as Defined Contribution Schemes as the Company has no further obligations beyond the monthly contributions.

## b) Defined Benefit Plan

The Company also provides for gratuity which is a defined benefit plan, the liabilities of which is determined based on valuations, as at the balance sheet date, made by an independent actuary using the projected unit credit method. Re-measurement, comprising of actuarial gains and losses, in respect of gratuity are recognised in the OCI, in the period in which they occur. Re-measurement recognised in OCI are not reclassified to the Statement of Profit and Loss in subsequent periods. Past service cost is recognised in the Statement of Profit and Loss in the year of plan amendment or curtailment. The classification of the Company's obligation into current and non-current is as per the actuarial valuation report.

## c) Leave entitlement and compensated absences

Accumulated leave which is expected to be utilised within next twelve months, is treated as short-term employee benefit. Leave entitlement, other than short term compensated absences, are provided based on a actuarial valuation, similar to that of gratuity benefit. Remeasurement, comprising of actuarial gains and losses, in respect of leave entitlement are recognised in the Statement of Profit and Loss in the period in which they occur.



# d) Short-term Benefits

Short-term employee benefits such as salaries, wages, performance incentives etc. are recognised as expenses at the undiscounted amounts in the Statement of Profit and Loss of the period in which the related service is rendered. Expenses on non-accumulating compensated absences is recognised in the period in which the absences occur.

## ix) Share - Based Compensation

The company recognizes compensation expense relating to employees stock option plan in statement of profit and loss account in accordance with IND AS 102, Share - Based Payment. Accordingly, compensation expense as determined on the date of the grant is amortised over the vesting period. The Company follows fair value method to calculate the value of the stock options.

## x) Cash and Cash Equivalents

Cash and cash equivalents in the Balance Sheet comprises of cash at banks and on hand, which are subject to an insignificant risk of changes in value.

## xi) Borrowing Costs

Borrowing costs consist of interest and other costs that the Company incurs in connection with the borrowing of funds. Also, the EIR amortisation is included in finance costs.

Borrowing costs relating to acquisition, construction or production of a qualifying asset which takes substantial period of time to get ready for its intended use are added to the cost of such asset to the extent they relate to the period till such assets are ready to be put to use. All other borrowing costs are expensed in the Statement of Profit and Loss in the period in which they occur.

## xii) Foreign Exchange Translation and Accounting of Foreign Exchange Transaction

## a) Initial Recognition

Foreign currency transactions are initially recorded in the reporting currency, by applying to the foreign currency amount the exchange rate between the reporting currency and the foreign currency at the date of the transaction. However, for practical reasons, the Company uses a monthly average rate if the average rate approximate the actual rate at the date of the transactions.

## b) Conversion

Monetary assets and liabilities denominated in foreign currencies are reported using the closing rate at the reporting date. Non-monetary items which are carried in terms of historical cost denominated in a foreign currency are reported using the exchange rate at the date of the transaction.

## c) Treatment of Exchange Difference

Exchange differences arising on settlement/ restatement of short-term foreign currency monetary assets and liabilities of the Company are recognised as income or expense in the Statement of Profit and Loss except those arising from investment in Non Integral operations.



## xiii) Revenue Recognition

a) Revenue is recognised to the extent it is probable that the economic benefits will flow to the Company and that the revenue can be reliably measured, regardless of when the payment is being made. Revenue is measured at the fair value of the consideration received or receivable, taking into account contractually defined terms of payment and excluding taxes or duties collected on behalf of the government.

b) Revenue in respect of export sales is recognised on shipment of products.

c) Sales are recognised net of discounts, rebates and returns.

d) Interest income is recognized on a time proportion basis taking into account the amount outstanding and the applicable interest rate. Interest income is included under the head "other income" in the Statement of Profit and Loss.

e) Dividend income is recognized when the company's right to receive dividend is established.

f) Claims for insurance are accounted on receipts/ on acceptance of claim by insurer.

## xiv) Income Tax

Income tax comprises of current and deferred income tax. Income tax is recognised as an expense or income in the Statement of Profit and Loss, except to the extent it relates to items directly recognised in equity or in OCI.

## a) Current Income Tax

Current income tax is recognised based on the estimated tax liability computed after taking credit for allowances and exemptions in accordance with the Income Tax Act, 1961. Current income tax assets and liabilities are measured a t the amount expected to be recovered from or paid to the taxation authorities. The tax rates and tax laws used to compute the amount are those that are enacted or substantively enacted, at the reporting date.

## b) Deferred Income Tax

Deferred tax is determined by applying the Balance Sheet approach. Deferred tax assets and liabilities are recognised for all deductible temporary differences between the financial statements' carrying amount of existing assets and liabilities and their respective tax base. Deferred tax assets and liabilities are measured using the enacted tax rates or tax rates that are substantively enacted at the Balance Sheet date. The effect on deferred tax assets and liabilities of a change in tax rates is recognised in the period that includes the enactment date. Deferred tax assets are only recognised to the extent that it is probable that future taxable profits will be available against which the temporary differences can be utilised. Such assets are reviewed at each Balance Sheet date to reassess realisation.

Deferred tax assets and liabilities are offset when there is a legally enforceable right to offset. Current tax assets and tax liabilities are offset where the entity has a legally enforceable right to offset and intends either to settle on a net basis, or to realise the asset and settle the liability simultaneously.

Minimum Alternative Tax ("MAT") credit is recognised as an asset only when and to the extent it is probable that the Company will pay normal income tax during the specified period.





## xv. Impairment of Non-Financial Assets

As at each Balance Sheet date, the Company assesses whether there is an indication that a non-financial asset may be impaired and also whether there is an indication of reversal of impairment loss recognised in the previous periods. If any indication exists, or when annual impairment testing for an asset is required, the Company determines the recoverable amount and impairment loss is recognised when the carrying amount of an asset exceeds its recoverable amount.

## Recoverable amount is determined:

- In case of an individual asset, at the higher of the assets' fair value less cost to sell and value in use; and

- In case of cash generating unit (a group of assets that generates identified, independent cash flows), at the higher of cash generating unit's fair value less cost to sell and value in use.

In assessing value in use, the estimated future cash flows are discounted to their present value using pre-tax discount rate that reflects current market assessments of the time value of money and risk specified to the asset. In determining fair value less cost to sell, recent market transaction are taken into account. If no such transaction can be identified, an appropriate valuation model is used.

Impairment losses of continuing operations, including impairment on inventories, are recognised in the Statement of Profit and Loss, except for properties previously revalued with the revaluation taken to OCI. For such properties, the impairment is recognised in OCI up to the amount of any previous revaluation.

When the Company considers that there are no realistic prospects of recovery of the asset, the relevant amounts are written off. If the amount of impairment loss subsequently decreases and the decrease can be related objectively to an event occurring after the impairment was recognised, then the previously recognised impairment loss is reversed through the Statement of Profit and Loss.

## xvi. Trade receivables

A receivable is classified as a 'trade receivable' if it is in respect of the amount due on account of goods sold or services rendered in the normal course of business. Trade receivables are recognised initially at fair value and subsequently measured at amortised cost using the EIR method, less provision for impairment.

## xvii. Trade payables

A payable is classified as a 'trade payable' if it is in respect of the amount due on account of goods purchased or services received in the normal course of business. These amounts represent liabilities for goods and services provided to the Company prior to the end of the financial year which are unpaid. These amounts are unsecured and are usually settled as per the payment terms stated in the contract. Trade and other payables are presented as current liabilities unless payment is not due within 12 months after the reporting period. They are recognised initially at their fair value and subsequently measured at amortised cost using the EIR method.



## xviii. Earnings Per Share

Basic earnings per share is computed by dividing the net profit or loss for the period attributable to the equity shareholders of the Company by the weighted average number of equity shares outstanding during the period. The weighted average number of equity shares outstanding during the period and for all periods presented is adjusted for events, such as bonus shares, other than the conversion of potential equity shares, that have changed the number of equity shares outstanding, without a corresponding change in resources.

Diluted earnings per share is computed by dividing the net profit or loss for the period attributable to the equity shareholders of the Company and weighted average number of equity shares considered for deriving basic earnings per equity share and also the weighted average number of equity shares that could have been issued upon conversion of all dilutive potential equity shares. The dilutive potential equity shares are adjusted for the proceeds receivable had the equity shares been actually issued at fair value (i.e. the average market value of the outstanding equity shares).

## xix. Provisions, Contingent Liabilities and Contingent Assets

A provision is recognised when the Company has a present obligation (legal or constructive) as a result of past events and it is probable that an outflow of resources embodying economic benefits will be required to settle the obligation, in respect of which a reliable estimate can be made of the amount of obligation. Provisions (excluding gratuity and compensated absences) are determined based on management's estimate required to settle the obligation at the Balance Sheet date. In case the time value of money is material, provisions are discounted using a current pre-tax rate that reflects the risks specific to the liability. When discounting is used, the increase in the provision due to the passage of time is recognised as a finance cost. These are reviewed at each Balance Sheet date and adjusted to reflect the current management estimates.

Contingent liabilities are disclosed in respect of possible obligations that arise from past events, whose existence would be confirmed by the occurrence or non-occurrence of one or more uncertain future events not wholly within the control of the Company. A contingent liability also arises, in rare cases, where a liability cannot be recognised because it cannot be measured reliably.

Contingent assets are disclosed in the financial statements.

## xx. Operating Segment

Operating segments are reported in a manner consistent with the internal reporting provided to Chief Operating Decision Maker (CODM). The Company has identified its Managing Director as CODM which assesses the operational performance and position of the Company and makes strategic decisions.

## xxi. Leases

## Company as a lessee

The Company's lease asset classes primarily consist of leases for land and buildings. The Company assesses whether a contract contains a lease, at inception of a contract. A contract



is, or contains, a lease if the contract conveys the right to control the use of an identified asset for a period of time in exchange for consideration. To assess whether a contract conveys the right to control the use of an identified asset, the Company assesses whether: (i) the contract involves the use of an identified asset (ii) the Company has substantially all of the economic benefits from use of the asset through the period of the lease and (iii) the Company has the right to direct the use of the asset.

The lease liability is initially measured at amortized cost at the present value of the future lease payments. The lease payments are discounted using the interest rate implicit in the lease or, if not readily determinable, using the incremental borrowing rates in the country of domicile of these leases. Lease liabilities are remeasured with a corresponding adjustment to the related right of use asset if the Company changes its assessment if whether it will exercise an extension or a termination option.

Lease liability and ROU asset have been separately presented in the Balance Sheet and lease payments have been classified as financing cash flows.

## **Company as a lessor**

Leases for which the Company is a lessor is classified as a finance or operating lease. Whenever the terms of the lease transfer substantially all the risks and rewards of ownership to the lessee, the contract is classified as a finance lease. All other leases are classified as operating leases.

When the Company is an intermediate lessor, it accounts for its interests in the head lease and the sublease separately. The sublease is classified as a finance or operating lease by reference to the right-of-use asset arising from the head lease.

For operating leases, rental income is recognized on a straight line basis over the term of the relevant lease.

## xxii. Recent pronouncements

Ministry of Corporate Affairs ("MCA") notifies new standard or amendments to the existing standards under Companies (Indian Accounting Standards) Rules as issued from time to time. On March 31, 2023, MCA amended the Companies (Indian Accounting Standards) Rules, 2015 by issuing the Companies (Indian Accounting Standards) Amendment Rules, 2023, applicable from April 1, 2023, as below:

# Ind AS 1 - Presentation of Financial Statements

The amendments require companies to disclose their material accounting policies rather than their significant accounting policies. Accounting policy information, together with other information, is material when it can reasonably be expected to influence decisions of primary users of general purpose financial statements. The Company does not expect this amendment to have any significant impact in its financial statements.

# Ind AS 12 – Income Taxes

The amendments clarify how companies account for deferred tax on transactions such as leases and decommissioning obligations. The amendments narrowed the scope of the recognition exemption in paragraphs 15 and 24 of Ind AS 12 (recognition exemption) so that it no longer applies to transactions that, on initial recognition, give rise to equal taxable and deductible temporary differences. The Company is evaluating the impact, if any, in its financial statements.



## Ind AS8 - Accounting Policies, Changes in Accounting Estimates and Errors

The amendments will help entities to distinguish between accounting policies and accounting estimates. The definition of a change in accounting estimates has been replaced with a definition of accounting estimates. Under the new definition, accounting estimates are "monetary amounts in financial statements that are subject to measurement uncertainty". Entities develop accounting estimates if accounting policies require items in financial statements to be measured in a way that involves measurement uncertainty. The Company does not expect this amendment to have any significant impact in its financial statements.

Notes to standalone financial statements for the year ended 31st March, 2023

#### Note 3 : Property, Plant and Equipment

A) Tangible assets									(Rs. In Lakhs)
Particulars	Leasehold Land	Factory Building	Office Building	Plant & Machinery	Office Equipments	Furniture & Fixtures	Computers	Vehicles	Total
Gross carrying value (at deemed cost)									
Balance as at 31st March 2021	353.98	386.81	178.46	1,025.15	37.30	459.72	28.92	308.13	2,778.47
Additions	-	-	-	0.50	3.28	-	2.01	38.96	44.74
Disposals	-	-	-	-	0.19	7.71	0.07	78.80	86.78
Balance as at 31st March 2022	353.98	386.81	178.46	1,025.65	40.38	452.01	30.86	268.29	2,736.43
Additions	-	-	-	34.81	7.31	3.06	3.83	52.21	101.22
Disposals	-	-	-	-	-	-	-	0.68	0.68
Balance as at 31st March 2023	353.98	386.81	178.46	1,060.46	47.69	455.06	34.69	319.81	2,836.97
Accumulated depreciation									
Balance as at 31st March 2021	-	294.47	18.90	815.61	33.24	129.63	26.16	263.57	1,581.57
Depreciation charge	-	12.51	7.77	40.47	1.56	83.83	1.67	17.11	164.91
Deletions / Adjustments	-	-	-	-	0.25	7.58	0.07	73.82	81.72
Balance as at 31st March 2022	-	306.98	26.67	856.07	34.56	205.87	27.76	206.85	1,664.76
Depreciation charge	-	11.82	7.39	34.60	4.27	64.11	2.35	30.07	154.61
Deletions / Adjustments	-	-	-	-	-	-	-	0.43	0.43
Balance as at 31st March 2023	-	318.80	34.06	890.67	38.83	269.98	30.12	236.49	1,818.95
Net carrying value									
Balance as at 31st March 2021	353.98	92.34	159.56	209.54	4.05	330.09	2.76	44.56	1,196.89
Balance as at 31st March 2022	353.98	79.83	151.79	169.58	5.83	246.13	3.10	61.44	1,071.67
Balance as at 31st March 2023	353.98	68.00	144.40	169.79	8.86	185.08	4.58	83.32	1,018.02

#### B) Intangible assets

		(Rs. In Lakhs)
Particulars	Trademark	Total
Gross carrying value (at deemed cost)		
Balance as at 01st April 2021	1.12	1.12
Additions	-	-
Balance as at 31st March 2022	1.12	1.12
Additions	-	-
Balance as at 31st March 2023	1.12	1.12
Accumulated amortisation		
Balance as at 01st April 2021	1.12	1.12
Amortisation charge	-	-
Balance as at 31st March 2022	1.12	1.12
Amortisation charge	-	-
Balance as at 31st March 2023	1.12	1.12
Net carrying value		
Balance as at 01st April 2021	-	-
Balance as at 31st March 2022	-	-
Balance as at 31st March 2023	-	-

Veto Switchgears and Cables Limited

Tec

### Note 3 : Property, Plant and Equipment

C	Investment	Property	/
---	------------	----------	---

C) Investment Property		(Rs. In Lakhs)
Particulars	Leasehold Land Building	Total
Gross carrying value (at deemed cost)		
Balance as at 31st March 2021	832.24 627.9	9 1,460.24
Capitalised from Capital Work in Progress	· ·	•
Balance as at 31st March 2022	832.24 627.9	9 1,460.24
Capitalised from Capital Work in Progress		
Balance as at 31st March 2023	832.24 627.9	9 1,460.24
Accumulated depreciation		
Balance as at 31st March 2021	- 66.5	0 66.50
Depreciation charge	27.3	4 27.34
Balance as at 31 March 2022	- 93.8	5 93.85
Depreciation charge	26.0	1 26.01
Balance as at 31 March 2023	- 119.8	6 119.86
Net carrying value		
Balance as at 31st March 2021	832.24 561.4	9 1,393.73
Balance as at 31st March 2022	832.24 534.1	5 1,366.39
Balance as at 31st March 2023	832.24 508.1	4 1,340.38

### D) Right of Use Assets

D/ Night of 05c Assets			
Particulars	Office Premises	Leasehold Improveme nts	Total
Gross carrying value (at deemed cost)			
Balance as at 31st March 2021	132.47	99.55	232.02
Additions	75.81	-	75.81
Deletions	6.27	-	6.27
Balance as at 31st March 2022	202.01	99.55	301.56
Additions	-	-	-
Deletions	82.67	-	82.67
Balance as at 31st March 2023	119.34	99.55	218.89
Accumulated Amortization	50.00		400.00
Balance as at 31st March 2021	59.63	68.60	128.22
Deletions / Adjustments	6.27	-	6.27
Amortisation charge for the year	55.05		65.66
Balance as at 31 March 2022	108.40	79.21	187.61
Deletions / Adjustments	54.88		54.88
Amortisation charge for the year	41.85	10.61	52.46
Balance as at 31st March 2023	95.37	89.82	185.19
Net carrying value Balance as at 31st March 2021	72.84	30.95	103.79
Balance as at 31st March 2022	93.61	20.34	113.95
Balance as at 31st March 2023	23.97	9.73	33.70

228 Veto Switchgears and Cables Ltd.

(Rs. In Lakhs)



### Notes to standalone financial statements for the year ended 31st March, 2023

	· · ·	(Rs. In Lakhs)
Note 4 : Investments		
Particulars	As at 31st March, 20	As at 31st March, 2022
Non Current Investments		
I. Investments valued at deemed cost		
Investment in equity shares		
i) In domestic subsidiaries	2,686.2	27 2,686.27
ii) In foreign subsidiaries	1,249.1	17 1,249.17
iii) In other companies	0.9	51 0.51
Total non-current investments	3,935.9	3,935.95

#### Note 4.1 Detailed list of non-current investments

Particulars	As at 31st March, 2023	As at 31st March, 2022
I. Investments valued at cost, fully paid up, unquoted, unless otherwise stated a) Investments in equity shares: i) In subsidiaries		
Veto Led Lighting Private Limited 90,00,000 ( PY 90,00,000 ) Equity Shares of Rs.10 each fully paid up	900.00	900.00
Veto Electricals Private Limited 90,00,000(PY 90,00,000)Equity Shares of Rs.10 each fully paid up	900.00	900.00
Vankon Modular Private Limited 27,69,600 (PY 27,69,600) Equity Shares of Rs.10 each fully paid up	886.27	886.27
<ul> <li>ii) In foreign subsidiaries</li> <li>Veto Overseas Private FZE</li> <li>64,75,000 ( PY 64,75,000) Equity Shares of 1 AED each fully paid up</li> </ul>	1,249.17	1,249.17
<b>iii) In other companies</b> Veto Lightings Private Limited 5,100 ( PY 5,100 ) Equity Shares of Rs.10 each fully paid up	0.51	0.51
Total non-current investments	3,935.95	3,935.95

Particulars	As at 31st March, 2023	As at 31st March, 2022
Aggregate of non-current investments:		
Book value of investments	3,935.95	3,935.95
Investments carried at deemed cost	3,935.44	3,935.44
Investments carried at fair value through profit and loss	0.51	0.51

### Note 5 : Loans

<sup>(</sup>Unsecured, Considered Good)

Particulars	As at 31st March, 2023	As at 31st March, 2022
Non-current		
Considered good		
Loans & Advances to related parties		
- to subsidiary companies	2,649.59	2,749.98
Total non-current loans	2,649.59	2,749.98

1 pa

### Loans & Advances to subsidiary companies includes

Name of the Subsidiary	As at 31st March, 2023	As at 31st March, 2022
Veto Led Lighting Private Limited	852.10	396.82
Veto Electricals Private Limited	811.74	1,205.53
Vankon Modular Private Limited	985.76	1,147.63
	2,649.59	2,749.98

## Note 6 : Other financial assets

Particulars	As at 31st March, 2023	As at 31st March, 2022
Non-current		
Security Deposits	109.68	86.50
VAT Receivables	48.44	50.18
Fixed deposits (held as margin money)	46.92	44.81
Total Other Non - Current financial assets	205.04	181.49

### Note 7 : Deferred tax asset (net)

Particulars	As at 31st March, 2023	As at 31st March, 2022
Deferred income tax asset		
Fixed Assets : Impact of difference between tax depreciation and depreciation / amortisation charged for the financial reporting	234.81	202.02
Employee Benefits	14.49	11.76
Other Provisions	131.97	115.83
Total Deferred tax assets (net)	381.27	329.61

### Note 8 : Inventories

(valued at lower of cost or net realisable value)

Particulars	As at 31st March, 202	As at 3 31st March, 2022
Finished goods	2,028.75	2,043.32
Stock in trade	4,001.62	4,023.32
Raw materials	633.6	7 801.66
Packing materials	82.70	6 99.26
Total Inventories	6,746.84	6,967.55

#### Note 9: Trade receivables

Particulars	As at 31st March, 2023	As at 31st March, 2022
Unsecured, Considered Good Less : Provision for expected credit loss	9,355.32 524.36	
Total trade receivables	8,830.96	7,411.48



## Notes to standalone financial statements for the year ended 31st March, 2023

### Note 9A : Trade receivables

i) Trade Receivables as at 31.03.2023

(Rs. In Lakhs)

	Outstanding	Outstanding for following periods from due date of payments				
Particulars	Less than 6 months	6 months- 1 year	1-2 years	•	More than 3 years	
a) Undisputed trade receivables						
- considered good	7,598.73	846.25	-	-	-	8,444.98
- which have significant increase in credit risk			453.83	158.08	-	611.92
- credit impaired	-	-	-	-	298.43	298.43
b) Disputed trade receivables						
- considered good	-	-	-	-	-	-
- which have significant increase in credit risk	-	-	-	-	-	-
- credit impaired	-	-	-	-	-	-
	7,598.73	846.25	453.83	158.08	298.43	9,355.32

## ii) Trade Receivables as at 31.03.2022

Particulars	Outstanding	Outstanding for following periods from due date of payments				
	Less than 6 months	6 months- 1 year	1-2 years	2-3 years	More than 3 years	
a) Undisputed trade receivables						
- considered good	6,401.98	732.84	-	-	-	7,134.82
- which have significant increase in credit risk	-	-	306.15	231.11	-	537.26
- credit impaired	-	-	-	-	191.42	191.42
b) Disputed trade receivables						
- considered good	-	-	-	-	-	-
- which have significant increase in credit risk	-	-	-	-	-	-
- credit impaired	-	-	-	-	-	-
	6,401.98	732.84	306.15	231.11	191.42	7,863.50



#### Notes to standalone financial statements for the year ended 31st March, 2023

Note 10 ·	Cash and cash equivalents	
NOTE 10 :	Cash and cash equivalents	

Particulars	As at 31st March, 2023	As at 31st March, 2022
Balances with banks:		
- In current accounts	371.07	220.06
Cash in hand	11.02	7.47
Total cash and cash equivalents	382.09	227.53

#### Note 11 : Other Current Asset

#### (Unsecured Considered Good)

Particulars	As at 31st March, 2023	As at 3 31st March, 2022
Advance to Suppilers	148.42	2 159.71
Balance with Government Authorities	479.67	519.95
Staff Advances	18.61	15.80
Prepaid Expenses	31.90	13.08
	678.60	708.54

#### Note 13 : Borrowings Non current

Particulars	As at 31st March, 2023	As at 31st March, 2022
Secured		
Working Capital Term Loan (under ECLGS)	1,000.00	312.39
	1,000.00	312.39
Hire purchase loans from banks	62.54	39.62
Less: Current maturities of long term debt	28.45	15.20
	34.09	24.42
Total non-current borrowings	1,034.09	336.81

### Additional information pursuant to long term borrowings :

A) Working Capital Term Ioan (total sanction limit of Rs. 1000.00 lakhs) from Indian Oversease Bank under Emergency Credit Line Guarantee Scheme, 100% guaranteed by National Credit Guarantee Trustee Company and secured by second charge with the existing credit facilities in terms of cash flows and security carries Interest of base rate + 1% p.a. The said Ioan is repayable in 36 monthly installment of Rs. 27.78 lakhs with an initial holiday period of 24 months from the date of first disbursement. Interest to be served as and when debited including holiday period.

b) Hire Purchase Loans are secured by hypothecation of respective vehicle financed. The loans carries interest @ 8.50% to 11% p.a. The loan is repayable in 36 to 60 equal monthly instalments.

#### Note 14 : Lease liabilities

Particulars	As at 31st March, 2023	As at 31st March, 2022
Non-Current	18.01	43.60
Current	10.60	47.45
	28.60	91.05

#### Note 15 : Other financial liabilities

Particulars	As at 31st March, 2023	As at 31st March, 2022
Non-Current		
Trade deposits	420.62	563.95
	420.62	563.95



#### Notes to standalone financial statements for the year ended 31st March, 2023

#### Note 16 : Provisions

Particulars	As at 31st March, 2023	As at 3 31st March, 2022
Non-Current		
Provision for gratuity	41.24	29.12
	41.24	29.12
Current		
Provision for gratuity	16.31	16.78
	16.31	16.78

#### Note 17 : Borrowings

Particulars	As at 31st March, 202	As at 3 31st March, 2022
(Secured)		
Working Capital Loan from Bank	1,664.9	3,351.41
Current maturities of long term debts	28.4	5 15.20
	1,693.3	3,366.61

Working Capital Loan from Indian Oversease Bank carries interest rate of base rate + 1.75% p.a. The loan is sercured by way of 1st charge on entire current assets of the Company and collateral security of factory land and building of the Company, land and building of M/s. vimal Power Cables Private Limited, hypothecation of fixed assets (excluding land and building and vehicles) of the Company, personal guarantee of two director and two promoters and corporate guarantee of Vimal Power cables Private Limited and Veto Electropowers (India) Private Limited (Formerly Holding Company).

The quarterly returns filed by the company to Indian Overseas Bank were in agreement with the books of accounts:

#### Note 18 : Trade payables

Particulars	As at 31st March, 2023	As at 31st March, 2022
- Total outstanding dues of Micro Enterprises and Small Enterprises.	740.24	665.36
- Total outstanding dues of creditors other than Micro Enterprises and Small Enterprises	592.34	309.41
Total trade payables	1,332.58	974.77

The Company has amounts due to micro and small suppliers registered under the Micro, Small and Medium Enterprises Development Act 2006 (MSMED Act), as at 31 March 2023.

The disclosure pursuant to the said Act is as under:

Particulars	As at 31st March, 2023	As at 31st March, 2022
The principal amount remaining unpaid to any supplier as at the end of accounting year;	740.24	665.36
The interest due and remaining unpaid to any supplier as at the end of accounting year;	-	-
The amount of interest paid by the buyer under MSMED Act, 2006 along with the amounts of the payment made to the supplier beyond the due date during each accounting year;	-	-
The amount of interest due and payable for the period (where the principal has been paid but interest under the MSMED Act, 2006 not paid);	-	-
The amount of interest accrued and remaining unpaid at the end of accounting year; and	-	-
The amount of further interest due and payable even in the succeeding year, until such date when the interest dues as above are actually paid to the small enterprise, for the purpose of disallowance as a deductible expenditure under section 23.	-	-

Note: This information, as required to be disclosed under the MSMED Act, has been determined to the extent such parties have been identified on the basis of information available with the Company.

Interest paid or payable by the Company on the aforesaid principal amount has been waived by the concerned suppliers.



## Notes to standalone financial statements for the year ended 31st March, 2023

Note 18A : Trade payables

Trade Payables as at 31.03.2023			(Rs. In Lakhs)		
Particulars	Outstanding for the following periods from due date of payments				
	Less than 1 year	1-2 years	2-3 years	More than 3 years	Total
a) Undisputed trade payables					
(i) MSME	740.24				740.24
(ii) Others	544.92	25.81	9.38	12.23	592.34
b) Disputed trade payables					
(i) MSME	-	-	-	-	-
(ii) Others	-	-	-	-	-
	1,285.16	25.81	9.38	12.23	1,332.58

Trade Payables as at 31.03.2022

Particulars	Outstanding for the following periods from due date of payments				
	Less than 1 year	1-2 years	2-3 years	More than 3 years	Total
a) Undisputed trade payables					
(i) MSME	665.36	-	-	-	665.36
(ii) Others	248.88	9.56	10.36	40.61	309.41
b) Disputed trade payables					
(i) MSME	-	-	-	-	-
(ii) Others	-	-	-	-	-
	914.24	9.56	10.36	40.61	974.77

234 Veto Switchgears and Cables Ltd.



#### Notes to standalone financial statements for the year ended 31st March, 2023

#### Note 19 : Other financial liabilities

Particulars	As at 31st March, 2023	As at 31st March, 2022
Current		
Salary & Wages Payable	98.52	126.87
Duties & taxes payable	207.25	225.19
Unpaid Dividend (refer Note below)	6.41	6.38
Total other financial liabilities	312.18	358.45

Note: The unpaid dividend includes Rs 1.20 lakhs, Rs.3.41 lakhs, Rs. 1.18 lakhs and 0.60 Lakh in relation to interim and/ or final dividends declared by the company for FY 2015-16, 2016-17,2020-21 and FY 2021-22 respectively against which claims have not been made. The amounts against the same have been set aside and deposited in separate scheduled bank accounts by the company in compliance with section 124 of the Companies Act 2013. The Proposed date of transfer to Investor Education and Protection Fund 03rd Nov 2023 for Final Dividend for the FY 2015-16 of Rs. 1.20 Lakhs.

#### Note 20 : Other current liabilities

Particulars	As at 31st March, 2023	As at 31st March, 2022
Advance from customers	84.52	87.87
Provision for Expenses	-	0.62
Deferred Revenue	57.47	47.65
	141.99	136.14

A provision is recognised for expected warranty claims on products sold during the years, based on past experience of the level of repairs and returns. Assumptions used to calculate the provisions for warranties were based on current sales levels and current information available about returns based warranty period for all products sold.

#### Note 21 : Income Tax Liabilities (Net)

Particulars	As at 31st March, 2023	As at 31st March, 2022
Provision for tax (net of advance tax & TDS)	122.93	230.78
	122.93	230.78

#### (a) Income Tax Expense

Particulars	2022-23	2021-22
Current tax expense (A)		
Current year	757.99	829.12
Short/(Excess) provision of earlier years	118.71	39.35
	876.69	868.47
Deferred tax expense (B)		
Origination and reversal of temporary differences	(53.44)	(54.49)
	(53.44)	(54.49)
Tax expense recognised in the income statement (A+B)	823.26	813.99

#### (b) Amounts recognised in other comprehensive income

	2022-23			2021-22		
Particulars	Before tax	Tax (expense) benefit	Net of tax	Before tax	Tax (expense) benefit	Net of tax
Items that will not be reclassified						
to profit or loss						
Remeasurements of the defined	6.95	(1.78)	5.17	10.13	(2.60)	7.54
benefit plans						
Total	6.95	(1.78)	5.17	10.13	(2.60)	7.54



(c) Reconciliation of effective Tax Rate

Particulars	2022-23	2021-22
Profit before tax	3,108.03	3,076.00
Tax using the Company's domestic tax rate (25.17%)	782.23	774.17
Tax effect of :		
Tax effect on non-deductible expenses	(77.68)	0.47
Tax of earlier years	118.71	39.35
	823.26	813.99
Tax expense as per Statement of Profit & Loss	823.26	813.99
Effective tax rate	26.49%	26.46%

### Note 22 : Revenue from operation

Particulars	Year Ended 31st March, 2023	Year Ended 31st March, 2022
Revenue from operations		
Sale of Products *	19,606.47	17,365.84
Total Revenue from Operations	19,606.47	17,365.84

### \* Details of Products Sold

Particulars	Year Ended 31st March, 2023	Year Ended 31st March, 2022
Finished Goods		
Accessories & Others	4,214.45	3,768.83
Wire & Cables	6,144.88	6,507.67
	10,359.34	10,276.50
Traded Goods		
Accessories & Others	346.86	179.65
Wire & Cables	174.28	272.03
Lighting & Fittings	8,725.99	6,637.65
	9,247.13	7,089.34
	19,606.47	17,365.84

### Note 23 : Other income

Particulars	Year Ended 31st March, 2023	Year Ended 31st March, 2022
Interest Income		
- on loans to wholly owned subsidiary	301.22	191.81
- on margin money deposits	2.86	3.09
- on others	0.06	0.45
- on unwindening of financial assets carried at amortised cost	6.44	5.90
Profit on sale of fixed assets	0.15	10.33
Dividend received from wholly owned foreign subsidiary	827.96	729.98
Rental income on Investment Property	90.11	89.72
Gain / (loss) on Foreign Exchange Fluctuations (Net)	39.67	(3.72)
Miscellaneous Income	20.22	3.70
Total other income	1,288.68	1,031.26



## Notes to standalone financial statements for the year ended 31st March, 2023

### Note 24 : Cost of materials consumed

Particulars	Year Ended	Year Ended
	31st March, 2023	31st March, 2022
Opening stock	801.66	961.31
Add: Purchases	6,959.15	6,757.39
Less: Closing stocks	633.67	801.66
	7,127.14	6,917.04
Packing material consumed	327.41	267.92
Total Cost of Materials Consumed	7,454.56	7,184.96

\* Purchases are stated net of discounts and rate difference.

## **Details of Material Consumed**

Particulars	Year Ended 31st March, 202	Year Ended 3 31st March, 2022
Copper	4,075.7	8 4,137.04
Alluminium	118.20	71.96
PVC Compound	372.3	523.66
Others	2,888.2	2,452.30
	7,454.5	6 7.184.96

### Details of Inventory

Particulars	Year Ended 31st March, 202	Year Ended 3 31st March, 2022
Copper	47.1	214.37
Alluminium	4.46	5 12.84
PVC Compound	34.01	45.63
Others	548.0	528.81
	633.6	801.66

### Note 25 : Purchases of stock-in-trade

Particulars	Year Ended 31st March, 2023	Year Ended 31st March, 2022
Purchase of stock in trade	6,796.14	5,586.28
Total Purchases of stock-in-trade	6,796.14	5,586.28



### Note 26 : Changes in inventories of finished goods and stock in trade

Particulars	Year Ended 31st March, 2023	Year Ended 31st March, 2022
Finished goods		
Opening stock		
- Accessories & Others	1,325.37	1,178.74
- Wire & Cables	717.94	748.43
	2,043.32	1,927.17
Closing stock		
- Accessories & Others	1,177.22	1,325.37
- Wire & Cables	771.56	717.94
	1,948.79	2,043.32
Changes in inventories of finished goods (A)	94.53	(116.15)
Stock in trade		
Opening stock		
- Accessories & Others	168.42	201.27
- Wire & Cables	157.13	126.33
- Lighting & Fittings	3,697.77	3,189.21
	4,023.32	3,516.82
Closing stock		
- Accessories & Others	251.65	168.42
- Wire & Cables	152.89	157.13
- Lighting & Fittings	3,677.09	3,697.77
	4,081.62	4,023.32
Changes in inventories of stock in trade (B)	(58.30)	(506.50)
Total Changes in inventories of finished goods and stock in trade (A+B)	36.23	(622.65)

#### Note 27 : Employee benefits expense

Particulars	Year Ended 31st March, 2023	Year Ended 31st March, 2022
Salary, wages and other allowances	972.31	951.15
Directors Remuneration	54.00	42.00
Gratuity Expense	19.37	20.48
Contribution to provident fund and other funds	40.29	45.67
Staff welfare expenses	26.10	17.50
Total employee benefits expense	1,112.08	1,076.80

#### Note 28 : Finance costs

Particulars	Year Ended 31st March, 2023	Year Ended 31st March, 2022
Interest expense to:		
Banks	323.14	269.16
Others	34.35	10.70
Lease liabilities as per IND AS 116	3.48	8.00
Other Borrowing Cost	19.93	35.52
Total finance costs	380.89	323.37



### Note 29 : Depreciation and amortisation expense

Particulars	Year Ended 31st March, 2023	Year Ended 31st March, 2022
Depreciation on tangible assets	154.61	164.91
Amortisation on Right of Use assets	52.46	65.66
Depreciation on Investment Property	26.01	27.34
Total depreciation and amortisation expense	233.09	257.91

## Note 30 : Other expenses

Particulars	Year Ended 31st March, 2023	Year Ended 31st March, 2022
Manufacturing expenses		
Consumption of :		
- Consumable & stores	0.04	1.93
- Power & fuel	48.32	48.32
Job Charges	66.00	18.94
Repairs & Maintenance :		
- Plant & machinery	11.15	20.04
- Factory building	0.31	3.79
Freight & transportation	1.84	7.04
Other factory expenses	38.52	21.47
	166.18	121.52
Administration, Selling and Distribution expenses		
Rent (Refer note no 41)	82.95	35.06
Insurance	15.46	
Rates & taxes	5.50	
Repairs & maintenance	0.00	0.01
- Others	28.10	59.35
Legal and professional fees	66.89	
Auditor's remuneration *	5.50	
Travelling & conveyance	275.35	
Communication costs	7.08	6.82
Printing & stationery	12.27	
Water & electricity charges	42.48	
Commission	243.34	219.59
Advertising & sales promotion	299.38	238.76
Transportation, freight & handling charges	402.18	287.74
Expendture on CSR activities	30.69	
Provision for expected credit loss	72.34	101.91
Sundry balances written off	0.22	29.47
Miscellaneous expenses	18.19	
Total other expenses	1,774.11	1,514.42

### \* Payment to Auditor includes

Particulars	Year Ended	Year Ended
	31st March, 2023	31st March, 2022
Audit fees	4.85	4.85
	4.85	4.85



### Notes to standalone financial statements for the year ended 31st March, 2023

### Note 31 : Earnings per equity share

The amount considered in ascertaining the Company's earnings per share constitutes the net loss after tax. The number of shares used in computing basic earnings per share is the weighted average number of shares outstanding during the period. The number of shares used in computing diluted earnings per share comprises the weighted average number of shares considered for deriving basic earnings per share and also the weighted average number of sources on conversion of all dilutive potential shares.

### **Basic and diluted EPS**

Particulars		Year Ended 31st March, 2023	Year Ended 31st March, 2022
Net Profit after Tax as per Statement of Profit and Loss attributable to Equity Shareholders	(₹)	2,284.79	2,262.02
Weighted average number of equity shares for calculating Basic EPS	(Nos.)	1,91,14,955	1,91,14,955
Weighted Average Potential Equity Shares	(Nos.)	-	-
Total Weighted Average number of Equity Shares used for calculating Diluted EPS		4 04 44 055	4.04.44.055
Basic EPS	(Nos.)	1,91,14,955 11.95	1,91,14,955 11.83
Diluted EPS	(₹) (₹)	11.95	11.83

Note 32 : Contingent liabilities disclosures as required under Indian Accounting Standard 37, "Provisions, Contingent Liabilities and Contingent Assets" are given below:

		(Rs. In Lakhs)
Particulars	As at 31st March, 2023	As at 31st March, 2022
<b>i) Guarantees</b> Bank Guarantee	3.47	3.47
ii) Disputed demands- Income- Tax Disputed demands in respect of Income- Tax	121.16	0.00
	124.63	3.47

### Note 33 : Investment in subsidiaries, associates and joint ventures

(a) These financial statement are separate financial statements prepared in accordance with Ind AS-27 "Separate Financial Statements".(b) The Company's investments in direct subsidiaries are as under:

Name of the subsidiaries	Country of incorporation	Portion of ownership interest as at 31 March 2023	Portion of ownership interest as at 31 March 2022	Method used to account for the investment
Veto Electricals Private Limited	India	100%	100%	At Cost
Vankon Modular Private limited	India	95.50%	95.50%	At Cost
Veto Led Lighting Private Limited	India	100%	100%	At Cost
Veto Overseas Private FZE	Dubai	100%	100%	At Cost



### Note 34 : Disclosure relating to employee benefits as per Ind AS 19 'Employee Benefits'

### A Defined benefit obligations - Gratuity

The gratuity plan is governed by the Payment of Gratuity Act, 1972 under which an employee who has completed five years of service is entitled to specific benefits. The level of benefits provided depends on the member's length of service and salary at retirement age.

The present value of obligation is determined based on actuarial valuation using the Projected Unit Credit Method, which recognizes each period of service as giving rise to additional unit of employee benefit entitlement and measures each unit separately to build up the final obligation. The obligation for leave encashment is recognised in the same manner as gratuity.

(Rs. In La		
Particulars	Year ended 31st March 2023	Year ended 31st March 2022
a) Changes in defined benefit obligations		
Present value of obligation as at the beginning of the year		
Defined Benefit Obligation ("PBO") at the beginning of the year	98.25	87.53
Past service cost	-	-
Service cost	16.78	18.47
Interest cost	6.45	5.47
Actuarial loss / (gain)	(9.42)	(10.04)
Benefits paid	(29.62)	(3.19)
Present value of obligation as at the end of the year	82.43	98.25
b) Changes in Plan Assets		
Opening value of plan assets	52.34	47.62
Interest Income	3.86	3.46
Return on plan assets excluding amounts included in interest income	(2.47)	0.10
Contributions by employer	2.45	1.17
Benefits paid	(31.31)	-
Closing value of plan assets	24.88	52.34
c) The amounts recognised in the Balance Sheet are as follows:		
Present value of obligation as at the end of the year	82.43	98.25
Fair Value of plan assets as at the end of the year	24.88	52.34
Net (assets) / liability recognised in balance sheet	57.56	45.90
d) Expenses recognised in the Statement of Profit and Loss		
Service cost	16.78	18.47
Past service cost	-	-
Net Interest Cost	2.59	2.01
Total	19.37	20.48
e) Remeasurement (gains)/ losses recognised in OCI		
Actuarial changes arising from changes in financial assumptions	(3.15)	(2.70)
Actuarial changes arising from changes in demographic assumptions	- `	-
Due to experience adjustments	(6.27)	(7.34)
Return on plan assets excluding amount included in interest income	2.47	(0.10)
Total	(6.95)	. ,

#### Note 34 : Disclosure relating to employee benefits as per Ind AS 19 'Employee Benefits'

		(Rs. In Lakhs)
Particulars	31st March 2023	31st March 2022
f) Actuarial assumptions		
Discount rate	7.40% p.a.	6.90% p.a.
Normal retirement age (in years)	58	58
Salary escalation rate (% p.a.) *	7% p.a.	7% p.a.
	20% at younger	20% at younger
Attrition rate	ages reducing to	ages reducing to
	1% at older ages	1% at older ages
	Indian Assured	Indian Assured
Mortality rate	Lives Mortality	Lives Mortality
	(2012-14) Table	(2012-14) Table

The estimates of future salary increases, considered in actuarial valuation, take account of inflation, seniority, promotion and other relevant factors, such as supply and demand in the employment market.

g) Quantities sensitivity analysis for significant assumption is as below:		(Rs. In Lakhs)
Particulars	31st March 2023	31st March 2022
	0.5 % i	ncrease
i. Discount rate	79.48	94.61
	-3.58%	-3.70%
	0.5 % i	ncrease
ii. Salary escalation rate	85.51	101.99
	3.73%	3.81%
	10% ir	ncrease
iii. Attrition rate	82.15	97.74
	-0.34%	-0.52%
	0.5 % d	lecrease
i. Discount rate	85.59	102.14
	3.83%	3.96%
	0.5 % d	lecrease
ii. Salary escalation rate	79.54	94.64
	-3.51%	-3.67%
	10% de	ecrease
iii. Attrition rate	82.69	98.75
	0.31%	

Sensitivity for significant actuarial assumptions is computed by varying one actuarial assumption used for the valuation of the defined benefit obligation, keeping all other actuarial assumptions constant.

		(Rs. In Lakhs)
Particulars	31st March 2023	31st March 2022
h) Maturity analysis of defined benefit obligation		
1st Following Year	7.82	9.66
2nd Following Year	7.35	8.74
3rd Following Year	7.03	9.59
4th Following Year	15.83	8.32
5th Following Year	8.57	16.41
Sum of Year 6 to 10 Year	31.48	38.06
Total expected payments	78.08	90.77

242 Veto Switchgears and Cables Ltd.



## Note 34 : Disclosure relating to employee benefits as per Ind AS 19 'Employee Benefits'

B Defined contribution plans		(Rs. In Lakhs)
Particulars	31st March 2023	31st March 2022
a) The Company has recognised the following amounts in the Statement of Profit and Loss for the		
year:		
(i) Contribution to provident fund	33.42	36.91
(ii) Contribution to ESIC	6.87	8.76
	40.29	45.67

Particulars	31st March 2023	31st March 2022
b) Current/ non-current classification		
Gratuity		
Current	16.32	16.78
Non-current	41.23	29.12
	57.56	45.90



Note 35 : Segment reporting as required under Indian Accounting Standard 108, "Operating Segments"

#### Identification of Segments:

The chief operational decision maker monitors the operating results of its Business segment separately for the purpose of making decision about resource allocation and performance assessment. Segment performance is evaluated based on profit or loss and is measured consistently with profit or loss in the financial statements, Operating segment have been identified on the basis of nature of products and other quantitative criteria specified in the Ind AS 108.

#### **Operating Segments**

Wire and Cables Lighting & Fittings Accessories & Others

#### Segment revenue and results:

The expenses and income which are not directly attributable to any business segment are shown as unallocable expenditure (net of allocable income).

#### Segment assets and Liabilities:

Segment assets include all operating assets used by the operating segment and mainly consist of inventory. Common assets and liabilities which can not be allocated to any of the business segment are shown as unallocable assets / liabilities.

#### (a) Summary of segment Information as at and for the year ended 31st March,2023 and 31st March,2022 is as follows:

		(Rs. In Lakhs)	
Particulars	Year ended	Year ended	
	31st March, 2023	31st March, 2022	
Segment Revenue			
Wire & Cables	6,319.16	6,779.70	
Lighting & Fittings	8,725.99	6,637.65	
Accessories & Others	4,551.50	3,948.48	
Total Revenue	19,596.65	17,365.84	
Segment Results			
Wire & Cables	1,381.41	1,352.51	
Lighting & Fittings	2,433.32	1,936.60	
Accessories & Others	1,199.98	1,504.87	
	5,014.71	4,793.99	
Less : Unallocable Expenses	2,591.18	2,167.96	
Less : Depreciation	233.09	257.91	
Operating Profit	2,190.44	2,368.12	
Less : Finance Cost	380.89	323.37	
Add : Other Income	1,288.68	1,031.26	
Profit Before Tax	3,098.23	3,076.00	
Less : Tax expense (Net)	823.26	813.99	
Profit After Tax	2,274.97	2,262.02	

Particulars	Year ended	Year ended
railiculais	31st March, 2023	31st March, 2022
Segments Assets		
Wire & Cables	1,010.04	1,047.92
Lighting & Fittings	3,677.09	3,697.77
Accessories & Others	1,976.95	2,122.60
Unallocated	19,538.36	17,989.10
Total Capital Employed	26,202.43	24,857.40
D. Segments Liabilities		
Wire & Cables	141.99	108.23
Lighting & Fittings	581.68	466.75
Accessories & Others	385.10	330.05
Unallocated	4,035.16	4,992.68
	5,143.94	5,897.72



Note 36 : Related party disclosures as required under Indian Accounting Standard 24, "Related party disclosures" are given below:

a) Names of related parties and nature of relationship (to the extent of transactions entered into during the year except for control relationships where all parties are disclosed)

Nature of relationship	Nature of the party
(i) Key Managerial Personnel	
Akshay Gurnani	Managing Director & Chief Executive Officer
Naraindas Gurnani	Whole time Director & Chief Financial Officer
Jyoti Gurnani	Director
Varsha Ranee Choudhary	Company Secretary Cum Compliance Officer (from 29.06.2020)
(ii) Entity of which the company is an associate	Veto Electropower (India) Private Limited
(iii) Subsidiary Companies	Veto Electricals Private Limited
	Veto Led Lighting Private Limited
	Veto Overseas Private FZE
	Vankon Modular Private Limited
(iv) Enterprises owned or significantly influenced by KMP and	
/ or their relatives	Kripa Realmart Private Limited
	V1 Infradevelopers Private Limited
	Tulsi Palace Resort Private Limited
	Anjali Packaging
	Gurnani Inn Private Limited
	Pink Square Infra Developers Private Limited
	Veto Polymers and Metals (Partnership Firm)
	Gurnani Infra Developers Private Limited
	Gurnani Hotels Private Limited
	Pink Square Real Estate Private Limited
	Jai Electricals (Partnership Firm)
(v) Relative of Director	Pushpa Devi Gurnani



## Notes to standalone financial statements for the year ended 31st March, 2023

b) Transactions carried out with related parties referred to above, in ordinary course of business and balances outstanding:

b. Transactions with Related Parties :			(Rs. In Lakhs)
Name of Party	Nature of Transaction	Year ended	Year ended
-	Demonstration	March 31, 2023	March 31, 2022
	Remuneration	36.00	24.00
Akshay Gurnani	Sales (Net)	0.02	-
	Reimbusement of Travelling expenses	5.41	-
Naraindas Gurnani	Remuneration	12.00	12.00
Jyoti Gurnani	Remuneration	6.00	6.00
Varsha Ranee Choudhary	Salary paid	3.43	2.93
Pushpa Devi Gurnani	Salary paid	6.00	6.00
	Interest Income	103.66	88.04
	Loan Granted	1,109.55	1,243.00
Veto Electricals Private Limited	TDS on Interest income	11.52	8.80
	Loan Received Back	1,607.00	726.00
	Sales (Net)	0.03	-
	Interest Income	50.83	33.58
	TDS on Interest income	5.65	3.36
Veto Led Lighting Private Limited	Loan Granted	408.19	60.43
	Loan Received Back	3.75	-
	Interest Income	-	1.93
Veto Overseas Private FZE	Dividend Income	827.96	729.98
	Loan Received Back	-	48.18
	Loan Granted	1,443.69	1,040.88
	Loan Received Back	1,721.80	784.53
	TDS on Interest income	12.92	6.10
Vankon Modular Private Ltd	Interest Income	116.25	67.54
	Sales (Net)	326.16	
	Purchase (Net)	373.38	-
Veto Electropower (India) Private Limited	Rent Expense	1.44	1.44
Vimal Power Cables Private Limited	Rent Expense	3.00	3.31
Kripa Realmart Private Limited	Rent Expense	6.60	6.60
V1 Infradevelopers Private Limited	Rent Income	84.00	84.00
Tulsi Palace Resorts Pvt. Ltd	Sales (Net)	36.37	0.91
Anjali Packaging	Purchase of Packing Material	0.50	0.70
	Sales (Net)	0.00	2.05
Gurnani Inn Private Limited	Sales Return(Net)	0.01	-
		0.01	
Pink Square Infra Developers Private Limited	l Rent Expense	1.20	1.20
Gurnani Infra Developers Private Limited	Rent Expense	1.31	1.26
Gurnani Hotels Private Limited	Sales (Net)	2.90	0.64
Pink Square Real Estate Private Limited	Sales (Net)	0.82	0.21
Jai Electricals	Sales (Net)	7.09	6.23



c. Balance Outstanding of Related Parti		(Rs. In Lakhs)	
Name of Party	Receivable / Payable	Year ended March 31, 2023	Year ended March 31, 2022
Akshay Gurnani	Remuneration Payable	2.00	1.63
Naraindas Gurnani	Remuneration Payable	0.65	0.65
Jyoti Gurnani	Remuneration Payable	0.44	0.46
Varsha Ranee Choudhary	Salary Payable	0.46	0.38
Pushpa Devi Gurnani	Salary Payable	0.46	0.46
Veto Electrical Private Limited	Loans Receivable	811.74	1,205.53
Velo Electrical Frivate Limited	Trade receivable	0.10	0.07
Veto Led Lighting Private Limited	Loans Receivable	852.10	396.82
	Loans Receivable	985.76	1,147.63
Vankon Modular Pvt Ltd	Trade Receivable	0.30	-
	Trade Payable	11.27	37.13
Veto Electropower (India) Private Limited	Rent payable	7.96	6.26
Vimal Power Cables Private Limited	Rent payable	6.48	3.24
	Trade payable	9.06	9.06
V1 Infradevelopers Private Limited	Trade Receivable/Rent Receivable	266.19	198.48
Tulsi Palace Resort Private Limited	Trade Recievables	0.00	0.02
Anjali Packaging	Trade payable	-	0.21
Gurnani Inn Private Limited	Advance taken	0.22	0.21
Veto Polymers and Metals	Trade receivable	0.19	0.19
Gurnani Infra Developers Private Limited	Trade Receivable	-	0.02
Gurnani Hotels Private Limited	Trade Receivable	0.62	0.29
Pink Square Real Estate Private Limited	Trade Receivable	0.08	-
Jai Electricals	Trade Receivable	11.02	10.33

### Note 37 : Disclosure with regards to section 186 of the Companies Act, 2013

During the year, the Company has granted Unsecured loan to its Subsidiary Companies for General Corporate Purposes. Details as stated below :

			(Rs. In Lakhs)
Name of the Subsidiary	Balance as at 31.03.2023	Balance as at 31.03.2022	Interest Rate
Veto Electricals Private Limited	811.74	1,205.53	9.50%
Veto Led Lighting Private Limited	852.10	396.82	10.00%
Vankon Modular Private limited	985.76	1,147.63	9.50%
TOTAL	2,649.59	2,749.98	

### Note 38 : Disclosure with regards to regulation 34 of the SEBI (Listing Obligation and Disclosure Requirements) Regulation 2015

Amount of Loans & Advances in nature of loans outstanding from subsidiaries as at 31st March, 2023 :

		(Rs. In Lakhs)
	Closing Balance	Maximum
Name of the Subsidiary		Outstanding
Veto Electricals Private Limited	811.74	811.74
Vankon Modular Private limited	985.76	985.76
Veto Led Lighting Private Limited	852.10	852.10



### Note 39 : Expenditure on Corporate Social Responsibility Activities

As per provisions of section 135 of the Companies Act, 2013, the Company has to incur at least 2% of average net profits of the preceding three financial years towards Corporate Social Responsibility ("CSR"). Accordingly, a CSR committee has been formed for carrying out CSR activities as per the Schedule VII of the Companies Act, 2013.

### Details of CSR Expenditure:

		(Rs. In Lakhs)
Particulars	As at 31st March 2023	As at 31st March 2022
Unspent / (Excess) Amount at the beginning of the year	(20.02)	
Gross amount required to be spent by the Company during the year	45.95	34.42
Amount spent during the year	26.00	54.44
Unspent / (Excess) Amount at the end of the year	(0.07)	(20.02)
Reason for shortfall	NA	NA
Nature of CSR Activities*	Refer Note below	Refer Note below

\* For Women empowerment project and Other Activity

### Note 40 :- Additional Information Pursuant to the Provisions of Part II of the Schedule III of the Companies Act 2013

C.I.F. Value of Imports, Expenditure and Earnings in Foreign Exchange		(Rs. In Lakhs)
Particulars	As at 31st March 2023	As at 31st March 2022
C.I.F. Value of Imports		
Trading goods	309.62	-
Earnings in Foreign Exchange		
Export Sales – FOB	137.23	



## Notes to standalone financial statements for the year ended 31st March, 2023

### Note 41: Leases

(Rs. In Lakhs)

Following are the changes in the carrying value of right of use assets :

Particulars	For the year ended 31st March 2023	For the year ended 31st March 2022
Opening balance	113.95	103.79
Addition	-	75.81
Deletion	27.79	-
Depreciation	52.46	65.66
Closing balance	33.70	113.95

The following is the break-up of current and non-current lease liabilities :

Particulars	For the year ended 31st March 2023	For the year ended 31st March 2022
Current lease liabilities	10.60	47.45
Non-Current lease liabilities	18.01	43.60
	28.60	91.05

### The following is the movement in lease liabilities:

Particulars	For the year ended 31st March 2023	For the year ended 31st March 2022
Opening balance	91.05	60.75
Addition	-	75.81
Finance cost accrued during the period	3.48	8.00
Deletion	-	-
Payment of lease liabilities	65.93	53.51
Closing balance	28.60	91.05

The table below provides details regarding the contractual maturities of lease liabilities on an undiscounted basis :

Particulars	For the year ended 31st March 2023	For the year ended 31st March 2022
- Less than one year	19.55	52.60
- Later than one year but not later than five years	10.94	46.48
- Later than five years	-	-
	30.49	99.08

Rental expense recorded for short-term leases was Rs. 82.95 lakhs (PY 35.06 lakhs).



#### Note 42: Fair Value Measurement

### (i) Financial instruments by category

., .	0,								(Rs. In Lakhs)	
	Refer		31st Mar	ch 2023			31st Ma	rch 2022	2	
Particulars	note	Carring Amount	FVPL	FVOCI	Amortised Cost	Carring Amount	FVPL	FVOCI	Amortised Cost	
Financial Assets:										
Investments in equity shares	4	3,935.95	0.51	-	3,935.44	3,935.95	0.51	-	3,935.44	
Loans	5	2,649.59	-	-	2,649.59	2,749.98	-	-	2,749.98	
Others financial assets	6	205.04	-	-	205.04	181.49	-	-	181.49	
Trade receivables	9	8,830.96	-	-	8,830.96	7,411.48	-	-	7,411.48	
Cash and cash equivalents	10	382.09	-	-	382.09	227.53	-	-	227.53	
Total Financial Assets		16,003.63	0.51	-	16,003.12	14,506.42	0.51	-	14,505.91	
Financial Liabilities:										
Borrowings	13&17	2,727.49	-	-	2,727.49	3,703.42	-	-	3,703.42	
Lease Liabilities	14	28.60	-	-	28.60	91.05	-	-	91.05	
Trade payables	18	1,332.58	-	-	1,332.58	974.77	-	-	974.77	
Other financial liabilities	15&19	732.80	-	-	732.80	922.40	-	-	922.40	
Total Financial Liabilities		4,821.46	-	-	4,821.46	5,691.63	-	-	5,691.63	

The Company has not disclosed the fair values for financial instruments for loans (non current), other non current financial assets, trade receivables, cash and cash equivalents and bank balances other than cash and cash equivalents, Borrowings (current and non current), Trade payables, other current financial liabilities because their carrying amounts are reasonably approximation of fair value.

#### Note 43 : The following are analytical ratios for the year ended March 31st, 2023 and March 31st, 2022

Sr.N o.	Particulars	Numerator	Denominator	31st March 2023	31st March 2022	Variance %	Reasons for variance more than 25%
1	Current Ratio	Current assets	Current liabilities	4.58	2.98	53.56	Due to decrease in current borrowings.
2	Debt – Equity Ratio	Total Debt	Shareholder's Equity	0.13	0.20	-33.69	Due to decrease in current borrowings.
3	°,	Earnings available for debt service	Debt Service	6.49	7.54	-14.01	Variance not more than 25%
4	Return on Equity (ROE)	Net Profits after taxes	Average Shareholder's Equity	11.42%	12.62%	-1.20%	Variance not more than 25%
5	Inventory turnover ratio	Cost of goods sold or sales	Average inventory	2.11	1.82	28.71%	Due to decrease in average inventory
6	Trade receivables turnover ratio	Revenue	Average Trade Receivable	2.41	2.55	-5.21	Variance not more than 25%
7		Purchases of services and other expenses	Average Trade Payables	8.53	12.35	-30.93	Due to increase in Trade Payables
8	Net capital turnover ratio	Revenue	Working Capital	1.51	1.71	-11.61	Variance not more than 25%
9	Net profit ratio	Net Profit	Revenue	11.65%	13.03%	-1.37%	Variance not more than 25%
	(= )	Earning before interest and taxes	Capital Employed	14.67%	15.00%	-0.33%	Variance not more than 25%
11	· · · ·	Income generated from investments	Time weighted average investments	21.04%	18.55%	2.49%	Variance not more than 25%



#### Note 44 : Financial risk management objectives and policies

#### i. Risk management framework

The Company's board of directors has overall responsibility for the establishment and oversight of the Company's risk management framework. The Company manages market risk through a treasury department, which evaluates and exercises independent control over the entire process of market risk management. The treasury department recommends risk management objectives and policies, which are approved by Board of Directors. The activities of this department include management of cash resources, borrowing strategies, and ensuring compliance with market risk limits and policies.

The Company's risk management policies are established to identify and analyse the risks faced by the Company, to set appropriate risk limits and controls and to monitor risks and adherence to limits. Risk management policies and systems are reviewed regularly to reflect changes in market conditions and the Company's activities. The Company, through its training and management standards and procedures, aims to maintain a disciplined and constructive control environment.

The audit committee oversees how management monitors compliance with the Company's risk management policies and procedures, and reviews the adequacy of the risk management framework in relation to the risks faced by the Company. The audit committee is assisted in its oversight role by internal audit. Internal audit undertakes both regular and ad hoc reviews of risk management controls and procedures, the results of which are reported to the audit committee.

#### a) Credit risk

Credit risk is the risk of financial loss to the Company if a customer or counterparty to a financial instrument fails to meet its contractual obligations, and arises principally from the Company's trade and other receivables, cash and cash equivalents and other bank balances. To manage this, the Company periodically assesses financial reliability of customers, taking into account the financial condition, current economic trends and analysis of historical bad debts and ageing of accounts receivable. The maximum exposure to credit risk in case of all the financial instruments covered below is restricted to their respective carrying amount.

#### (i) Trade and other receivables from customers

Credit risk in respect of trade and other receivables is managed through credit approvals, establishing credit limits and monitoring the creditworthiness of customers to which the Company grants credit terms in the normal course of business.

The Company measures the expected credit loss of trade receivables based on historical trend, industry practices and the business environment in which the entity operates. The Company uses a provision matrix to compute the expected credit loss allowance for trade receivables. The provision matrix takes into account available external and internal credit risk factors such as credit ratings from credit rating agencies, financial condition, ageing of accounts receivable and the Company's historical experience for customers.

Ageing of Accounts receivables :	(Rs. In Lakhs)		
Particulars	As at 31-03-2023	As at 31-03-2022	
Not Due	-	-	
0 - 6 months	7,598.73	6,401.98	
6 - 12 months	846.25	732.84	
Beyond 12 months	910.34	728.68	
Total	9,355.32	7,863.50	

Financial Assets are considered to be of good quality and there is no significant increase in credit risk

#### The movement of the allowance for lifetime expected credit loss is stated below:

		(Rs. In Lakhs)
Particulars	31st March 2023	31st March 2022
Balance at the beginning of the year	452.02	350.11
Addition/(Reversal during the year)	72.34	101.91
Balance at the end of the year	524.36	452.02

ii) Credit risk on cash and cash equivalents is limited as the Company generally invest in deposits with banks and financial institutions with high credit ratings.



#### b) Liquidity risk

Liquidity risk is defined as the risk that the Company will not be able to settle or meet its obligations on time or at reasonable price. The Company's objective is to at all times maintain optimum levels of liquidity to meet its cash and liquidity requirements. The Company closely monitors its liquidity position and deploys a robust cash management system. It maintains adequate source of financing through the use of short term bank deposits and cash credit facility. Processes and policies related to such risks are overseen by senior management. Management monitors the Company's liquidity position through rolling forecasts on the basis of expected cash flows. The Company assessed the concentration of risk with respect to its debt and concluded it to be low

#### Maturity profile of financial liabilities

The table below provides the details regarding the remaining contractual maturities of financial liabilities at the reporting date based on contractual undiscounted payments.

				(RS. IN Lakhs)
As at March 31st, 2023	31st, 2023 On Demand Less than 1 year		1 to 5 years	Total
Borrowings	1,664.94	28.45	1,034.09	2,727.49
Other financial liabilities	-	312.18	420.62	732.80
Trade payables	-	1,332.58	-	1,332.58
	1,664.94	1,673.20	1,454.71	4,792.86
				(Rs. In Lakhs)
As at March 31st, 2022	On Demand	Less than 1 year	1 to 5 years	Total
Borrowings	3,351.41	15.20	336.81	3,703.42
Other financial liabilities	-	358.45	563.95	922.40
Trade payables	-	974.77	-	974.77
	3,351.41	1,348.42	900.76	5,600.58

#### c) Market risk

Market risk is the risk that the fair value or future cash flows of a financial instrument will fluctuate because of changes in market prices. Market prices comprise three types of risk: currency rate risk, interest rate risk and other price risks, such as equity price risk and commodity risk. Financial instruments affected by market risk include loans and borrowings and investments in securities.

#### i. Currency risk

The Company is exposed to currency risk on account of its operating and financing activities. The functional currency of the Company is Indian Rupee. Our exposure are mainly denominated in U.S. dollars and Arab Emirates Dirham. The Company's business model incorporates assumptions on currency risks and ensures any exposure is covered through the normal business operations. This intent has been achieved in all years presented. The Company has put in place a Financial Risk Management Policy to identify the most effective and efficient ways of managing the currency risks.

			Amount in For	reign currency		
Particulars	31st Ma	arch, 2023	31st March	31st March, 2022		
Particulars	USD	AED	USD	AED		
Financial Asset						
Trade Receivables	-	295,433	-	249,968		
Exposure for assets (a)	-	295,433	-	249,968		
Financial Liabilities						
Trade Payables	-	-	-	-		
Exposure for liabilities (b)	-	-	-	-		
Net exposure (a-b)	-	295,433	-	249,968		

				(Rs. In Lakhs)	
Particulars	31st Ma	arch, 2023	31st March, 2022		
Particulars	USD	AED	USD	AED	
Financial Asset					
Non Current Loans	-	-	-	-	
Trade Receivables	-	66.18	-	51.69	
Exposure for assets (a)	-	66.18	-	51.69	
Financial Liabilities					
Trade Payables	-	-	-	-	
Exposure for liabilities (b)	-	-	-	-	
Net exposure (a-b)	-	66.18	-	51.69	



#### Sensitivity analysis

A reasonably possible strengthening / (weakening) of the Indian Rupee against US dollars and AED at 31st March would have affected the measurement of financial instruments denominated in US dollars and affected profit or loss by the amounts shown below. This analysis assumes that all other variables, in particular interest rates, remain constant and ignores any impact of forecast sales and purchases. In cases where the related foreign exchange fluctuation is capitalised to fixed assets or recognised directly in reserves, the impact indicated below may affect the Company's income statement over the remaining life of the related fixed assets or the remaining tenure of the borrowing respectively.

#### Impact of movement on Profit or (loss) and Equity :

	. ,			(Rs. In Lakhs)	
	31st March, 2023	, 2022			
Effect in INR (before tax)	Profit or (loss) and	Profit or (loss)	oss) and Equity		
	Strengthening	Weakening	Strengthening	Weakening	
1% movement					
USD	-	-	-	-	
AED	(0.66)	0.66	(0.52)	0.52	
	(0.66)	0.66	(0.52)	0.52	

#### ii) Interest rate risk

Interest rate risk is the risk that the fair value or future cash flows of a financial instrument will fluctuate because of changes in market interest rates. The Company is exposed to interest rate risk through the impact of rate changes on interest-bearing liabilities and assets. The Company manages its interest rate risk by monitoring the movements in the market interest rates closely.

#### Exposure to interest rate risk

Company's interest rate risk arises primarily from borrowings. The interest rate profile of the Company's interest-bearing financial instruments is as

		(RS. III LAKIIS)
Particulars	As at 31-03-2023	As at 31-03-2022
Total Borrowings	2,727.49	3,703.42
	2,727.49	3,703.42

#### Cash flow sensitivity analysis for variable-rate instruments

The sensitivity analysis below have been determined based on the exposure to interest rates for financial instruments at the end of the reporting year and the stipulated change taking place at the beginning of the financial year and held constant throughout the reporting period in the case of instruments that have floating rates. A 50 basis point increase or decrease is used when reporting interest rate risk internally to key management personnel and represents management's assessment of the reasonably possible change in interest rates :

	(Rs. In Lakh
Cook flow consitivity (not)	Profit or (loss)
Cash flow sensitivity (net)	50 bp increase 50 bp decrease
31st March 2023	
Variable-rate loan instruments	(13.64) 13.6
Cash flow sensitivity (net)	(13.64) 13.6
31st March 2022	
Variable-rate loan instruments	(18.52) 18.5
Cash flow sensitivity (net)	(18.52) 18.5

#### iii) Other price risk

The Company is not exposed to the other price risk.



#### Note 45 : Capital Management

The Company aims to manage its capital efficiently so as to safeguard its ability to continue as a going concern and to optimise returns to its shareholders. Management monitors the return on capital as well as the debt equity ratio and make necessary adjustments in the capital structure for the development of the business. The capital structure of the Company is based on management's judgement of the appropriate balance of key elements in order to meet its strategic and day - to - day needs. In order to maintain or adjust the capital structure, the Company may adjust the amount of dividends paid to shareholders, return capital to shareholders or issue new shares.

		(Rs. In Lakhs)		
Particulars	As at March 31, 2023	As at March 31, 2022		
Borrowings	2,727.49	3,703.42		
Net Debt	2,727.49	3,703.42		
Equity	21,058.49	18,959.68		
Total Capital	21,058.49	18,959.68		
Capital and Net Debt	23,785.97	22,663.10		
Gearing ratio (Net Debt/Capital and Net Debt)	11.47%	16.34%		

Note : For the purpose of computing debt to equity ratio, equity includes Equity share capital and Other Equity and Debt includes Long term borrowings, Short term borrowings and current maturities of long term borrowings.

#### Note 46 : ADDITIONAL REGULATORY INFORMATION REQUIRED BY SCHEDULE III TO THE COMPANIES ACT, 2013

The Company does not have any benami property held in its name. No proceedings have been initiated on or are pending against the Company for holding benami property under the Benami Transactions (Prohibition) Act, 1988 (45 of 1988) and Rules made thereunder.

The Company has not been declared wilful defaulter by any bank or financial institution or other lender or government or any government authority.

The Company has complied with the requirement with respect to number of layers as prescribed under section 2(87) of the Companies Act, 2013 read with the Companies (Restriction on number of layers) Rules, 2017.

#### Utilisation of borrowed funds and share premium

The Company has not advanced or loaned or invested funds to any other person(s) or entity(ies), including foreign entities (Intermediaries) with the understanding that the Intermediary shall:

(a) Directly or indirectly lend or invest in other persons or entities identified in any manner whatsoever by or on behalf of the Company (Ultimate Beneficiaries) or (b) Provide any guarantee, security or the like to or on behalf of the ultimate beneficiaries.

The Company has not received any fund from any person(s) or entity(ies), including foreign entities (Funding Party) with the understanding (whether recorded in writing or otherwise) that the Company shall:

(a) directly or indirectly lend or invest in other persons or entities identified in any manner whatsoever by or on behalf of the Funding Party (Ultimate Beneficiaries) or

(b) provide any guarantee, security or the like on behalf of the ultimate beneficiaries.

There is no income surrendered or disclosed as income during the year in tax assessments under the Income Tax Act, 1961 (such as search or survey), that has not been recorded in the books of account.

The Company has not traded or invested in crypto currency or virtual currency during the year. The Company does not have any charges or satisfaction of charges which is yet to be registered with Registrar of Companies beyond the statutory period.

Note 47 : The Income Tax Department had carried out search and seizure operation on 22.12.2021 on various premises of the Company, its promoters and their group entities. In this regard, the management believes that there will not be any financial impact on the Company.

**Note 48** : For financial year 2022-23, the Board recommended a final dividend of Re.1/- (par value of Rs. 10/- each) per equity share. This payment is subject to the approval of shareholders in the Annual General Meeting (AGM) of the Company. The Company has paid a final dividend of Re.1/- (par value of Rs. 10/- each) per equity share for financial year 2021-22 as per approval of shareholders in the Annual General Meeting (AGM) of the Company. The Company has paid a final dividend of Re.1/- (par value of Rs. 10/- each) per equity share for financial year 2021-22 as per approval of shareholders in the Annual General Meeting (AGM) of the Company.

254 Veto Switchgears and Cables Ltd.



Note 49 : Previous year's figure's have been re-grouped, re-arranged & re-classified, wherever considered necessary, to confirm the current periord figures.

### As per our report of even date attached

For C A S & Co Chartered Accountants Firm Registration No. 111075W For and on behalf of the Board Veto Switchgears and Cables Limited

Ajad Mehata Partner Membership No. : 139040

Place: Mumbai Date: 30.05.2023 Akshay Kumar Gurnani Managing Direcor & CEO DIN : 06888193

Place: Jaipur Date: 30.05.2023 Narain Das Gurnani Whole Time Director & CFO DIN : 01970599

Varsha Ranee Choudhary Company Secretary



Progress at	a Glance of I	ast 10 Years	s - Veto Switc	hgears and C	ables Limited	(Standalone)	)		F	ks. In Lakh
I GAAP						IND AS				
2012-13	2013-14	2014-15	2015-16	2016-17	2017-18	2018-19	2019-20	2020-21	2021-22	2022-23
7413.99	9447.72	9730.22	11209.48	12033.93	12368.78	10893.31	12069.73	15265.62	17365.835	19606.47
27.80	87.46	53.64	78.10	444.70	604.44	663.65	564.65	271.19	1031.256	1288.68
7441.79	9535.18	9783.86	11287.58	12478.628	12973.22	11556.96	12634.39	15536.81	18397.091	20895.15
995.53	1027.71	1359.2	1557.80	1935.31	3212.09	1730.93	1941.6	2409.15	3399.377	3488.92
761.72	843.63	975.56	994.04	1534.63	2987.16	1358.16	1570.09	2234.47	3076.004	3108.03
587.64	608.97	714.54	765.54	1218.65	2004.08	933.00	1105.57	1611.93	2269.55	2289.96
5944.66	6553.67	7266.33	7565.53	8989.12	12811.41	14143.87	15255.10	16881.28	18959.679	21058.49
116.60	183.27	183.27	183.27	183.27	183.27	191.14	191.14	191.14	191.14	191.14
1666.10	1832.71	1832.71	1832.71	1832.71	1832.71	1911.49	1911.49	1911.49	1911.49	1911.49
0	0	0	366.54**	183.27	183.27	0	0	0	191.14	191.14
50.98	35.76	39.65	41.28	49.05	69.90	74.00	79.81	88.32	99.20	110.17
4.47	3.32	3.90	4.18	6.65	10.88	4.91	5.82	8.48	11.83	11.95
14.54	605.54	600	563.75	571.02	298.95	60.00	0.00	0.00	312.39	1000.00
362.79	2909.94	2834.53	3401.43	2335.6	3214.23	3717.84	2380.58	3378.40	3366.61	1693.39
48.92	29.4	26.64	37.78	15.91	26.15	17.77	11.28	21	39.622	62.54
	2012-13 7413.99 27.80 7441.79 995.53 761.72 587.64 5944.66 116.60 1666.10 0 50.98 4.47 14.54 362.79	2012-13         2013-14           7413.99         9447.72           27.80         87.46           7441.79         9535.18           995.53         1027.71           761.72         843.63           587.64         608.97           5944.66         6553.67           116.60         183.27           1666.10         1832.71           0         0           50.98         35.76           4.47         3.32           14.54         605.54           362.79         2909.94	2012-13         2013-14         2014-15           7413.99         9447.72         9730.22           27.80         87.46         53.64           7441.79         9535.18         9783.86           995.53         1027.71         1359.2           761.72         843.63         975.56           587.64         608.97         714.54           5944.66         6553.67         7266.33           116.60         183.27         183.27           1666.10         1832.71         1832.71           0         0         0           50.98         35.76         39.65           4.47         3.32         3.90           14.54         605.54         600           362.79         2909.94         2834.53	I GAAP           2012-13         2013-14         2014-15         2015-16           7413.99         9447.72         9730.22         11209.48           27.80         87.46         53.64         78.10           7441.79         9535.18         9783.86         11287.58           995.53         1027.71         1359.2         1557.80           761.72         843.63         975.56         994.04           587.64         608.97         714.54         765.54           5944.66         6553.67         7266.33         7565.53           116.60         183.27         183.27         183.27           1666.10         1832.71         1832.71         1832.71           0         0         0         366.54**           50.98         35.76         39.65         41.28           4.47         3.32         3.90         4.18           14.54         605.54         600         563.75           362.79         2909.94         2834.53         3401.43	IGAAP           2012-13         2013-14         2014-15         2015-16         2016-17           7413.99         9447.72         9730.22         11209.48         12033.93           27.80         87.46         53.64         78.10         444.70           7441.79         9535.18         9783.86         11287.58         12478.628           995.53         1027.71         1359.2         1557.80         1935.31           761.72         843.63         975.56         994.04         1534.63           587.64         608.97         714.54         765.54         1218.65           5944.66         6553.67         7266.33         7565.53         8989.12           116.60         183.27         183.27         183.27         183.27           1666.10         1832.71         1832.71         1832.71         1832.71           0         0         0         366.54**         183.27           50.98         35.76         39.65         41.28         49.05           4.477         3.32         3.90         4.18         6.65           14.54         605.54         600         563.75         571.02           362.79         2909.94 <td>IGAAP           2012-13         2013-14         2014-15         2015-16         2016-17         2017-18           7413.99         9447.72         9730.22         11209.48         12033.93         12368.78           27.80         87.46         53.64         78.10         444.70         604.44           7441.79         9535.18         9783.86         11287.58         12478.628         12973.22           995.53         1027.71         1359.2         1557.80         1935.31         3212.09           761.72         843.63         975.56         994.04         1534.63         2987.16           587.64         608.97         714.54         765.54         1218.65         2004.08           5944.66         6553.67         7266.33         7565.53         8989.12         12811.41           116.60         183.27         183.27         183.27         183.27         183.27           1666.10         1832.71         1832.71         1832.71         1832.71         1832.71           0         0         0         366.54**         183.27         183.27           50.98         35.76         39.65         41.28         49.05         69.90           4.</td> <td>I GAAP           I GAAP           2012-13         2013-14         2014-15         2015-16         2016-17         2017-18         2018-19           7413.99         9447.72         9730.22         11209.48         12033.93         12368.78         10893.31           27.80         87.46         53.64         78.10         444.70         604.44         663.65           7441.79         9535.18         9783.86         11287.58         12478.628         12973.22         11556.96           995.53         1027.71         1359.2         1557.80         1935.31         3212.09         1730.93           761.72         843.63         975.56         994.04         1534.63         2987.16         1358.16           587.64         608.97         714.54         765.53         8989.12         12811.41         14143.87           116.60         183.27         183.27         183.27         183.27         183.27         191.14           1666.10         1832.71         1832.71         1832.71         183.27         10         191.49           0         0         0         366.54**         183.27         183.27         0           50.98         <td< td=""><td>Image: Note of the state of the st</td><td>I GAAP         IND           I IGAAP         IND           2012-13         2013-14         2014-15         2015-16         2016-17         2017-18         2018-19         2019-20         2020-21           7413.99         9447.72         9730.22         11209.48         12033.93         12368.78         10893.31         12069.73         15265.62           27.80         87.46         53.64         78.10         444.70         604.44         663.65         564.65         271.19           7441.79         9535.18         9783.86         11287.58         12478.628         12973.22         11556.96         12634.39         15536.81           995.53         1027.71         1359.2         1557.80         1935.31         3212.09         1730.93         1941.6         2409.15           761.72         843.63         975.56         994.04         1534.63         2987.16         1358.16         1570.09         2234.47           587.64         608.97         714.54         765.54         1218.65         2004.08         933.00         1105.57         1611.93           5944.66         553.67         7266.33         7565.53         8989.12         1281.41         1</td><td>Image: Constraint of the section of the sec</td></td<></td>	IGAAP           2012-13         2013-14         2014-15         2015-16         2016-17         2017-18           7413.99         9447.72         9730.22         11209.48         12033.93         12368.78           27.80         87.46         53.64         78.10         444.70         604.44           7441.79         9535.18         9783.86         11287.58         12478.628         12973.22           995.53         1027.71         1359.2         1557.80         1935.31         3212.09           761.72         843.63         975.56         994.04         1534.63         2987.16           587.64         608.97         714.54         765.54         1218.65         2004.08           5944.66         6553.67         7266.33         7565.53         8989.12         12811.41           116.60         183.27         183.27         183.27         183.27         183.27           1666.10         1832.71         1832.71         1832.71         1832.71         1832.71           0         0         0         366.54**         183.27         183.27           50.98         35.76         39.65         41.28         49.05         69.90           4.	I GAAP           I GAAP           2012-13         2013-14         2014-15         2015-16         2016-17         2017-18         2018-19           7413.99         9447.72         9730.22         11209.48         12033.93         12368.78         10893.31           27.80         87.46         53.64         78.10         444.70         604.44         663.65           7441.79         9535.18         9783.86         11287.58         12478.628         12973.22         11556.96           995.53         1027.71         1359.2         1557.80         1935.31         3212.09         1730.93           761.72         843.63         975.56         994.04         1534.63         2987.16         1358.16           587.64         608.97         714.54         765.53         8989.12         12811.41         14143.87           116.60         183.27         183.27         183.27         183.27         183.27         191.14           1666.10         1832.71         1832.71         1832.71         183.27         10         191.49           0         0         0         366.54**         183.27         183.27         0           50.98 <td< td=""><td>Image: Note of the state of the st</td><td>I GAAP         IND           I IGAAP         IND           2012-13         2013-14         2014-15         2015-16         2016-17         2017-18         2018-19         2019-20         2020-21           7413.99         9447.72         9730.22         11209.48         12033.93         12368.78         10893.31         12069.73         15265.62           27.80         87.46         53.64         78.10         444.70         604.44         663.65         564.65         271.19           7441.79         9535.18         9783.86         11287.58         12478.628         12973.22         11556.96         12634.39         15536.81           995.53         1027.71         1359.2         1557.80         1935.31         3212.09         1730.93         1941.6         2409.15           761.72         843.63         975.56         994.04         1534.63         2987.16         1358.16         1570.09         2234.47           587.64         608.97         714.54         765.54         1218.65         2004.08         933.00         1105.57         1611.93           5944.66         553.67         7266.33         7565.53         8989.12         1281.41         1</td><td>Image: Constraint of the section of the sec</td></td<>	Image: Note of the state of the st	I GAAP         IND           I IGAAP         IND           2012-13         2013-14         2014-15         2015-16         2016-17         2017-18         2018-19         2019-20         2020-21           7413.99         9447.72         9730.22         11209.48         12033.93         12368.78         10893.31         12069.73         15265.62           27.80         87.46         53.64         78.10         444.70         604.44         663.65         564.65         271.19           7441.79         9535.18         9783.86         11287.58         12478.628         12973.22         11556.96         12634.39         15536.81           995.53         1027.71         1359.2         1557.80         1935.31         3212.09         1730.93         1941.6         2409.15           761.72         843.63         975.56         994.04         1534.63         2987.16         1358.16         1570.09         2234.47           587.64         608.97         714.54         765.54         1218.65         2004.08         933.00         1105.57         1611.93           5944.66         553.67         7266.33         7565.53         8989.12         1281.41         1	Image: Constraint of the section of the sec

#### \* Decrease in stock

\*\*Exclusive of DDT

### Caution regarding forward-looking statements

This document contains statements about expected future events and financial and operating results of Veto Switchgears and Cables Limited, which are forward looking. By their nature, forward-looking statements require the Company to make assumptions and are subject to inherent risks and uncertainties. There is significant risk that the assumptions, predictions and other forward-looking statements will not prove to be accurate. Readers are cautioned not to place undue reliance on forward-looking statements as a number of factors could cause assumptions, actual future results and events to differ materially from those expressed in the forward-looking statements. Accordingly, this document is subject to the disclaimer and qualified in its entirety by the assumptions, qualifications and risk factors referred to in the management's discussion and analysis of the Veto switchgears and Cables Limited Annual Report 2022-23.



:: WE ARE AVAILABLE AT :: • JAMMU KASHMIR • HIMACHAL PRADESH • PUNJAB • HARYANA • UTTARAKHAND • RAJASTHAN • UTTAR PRADESH • GUJARAT • MADHYA PRADESH • ASSAM • MAHARASHTRA • TELANGANA • KARNATAKA • TAMIL NADU

# VETO SWITCHGEARS AND CABLES LTD.

Corp. Office : Plot No. 10, Days Hotel, Airport Plaza, Behind Raddison Blu Hotel, Durgapura, Tonk Road, Jaipur Regd. Office. : 506, 5th Floor, Landmark Building, Link Road, Andheri (W), Mumbai - 400 053 (India) Factory : (Haridwar) Plot, No. 65-67, 74-77, Sector-2E, Sidcual, Ranipur, Haridwar - 24403 (UK) India Website : wwww.vetoswitchgears.com • Email : info@vetoswitchgears.com